### **Princeton University**



**Computer Science 217: Introduction to Programming Systems** 

# The Memory/Storage Hierarchy and Virtual Memory

### **Goals of this Lecture**



#### Help you learn about:

- Locality and caching
- The memory / storage hierarchy
- Virtual memory
  - How the hardware and OS give application programs the illusion of a large, contiguous, private address space

Virtual memory is one of the most important concepts in system programming

### Recall this iClicker Question?



Q: What effect does virtual memory have on the speed and security of processes?

Speed Security

Α.





B





C.



no change

D.





Е





Let's see how to make the answer:

Speed

Security

no change



### **Agenda**



### Locality and caching

Typical storage hierarchy

Virtual memory

### Storage Device Speed vs. Size



#### Facts:

- CPU needs sub-nanosecond access to data to run instructions at full speed
- Fast storage (sub-nanosecond) is small (100-1000 bytes)
- **Big** storage (gigabytes) is slow (15 nanoseconds)
- **Huge** storage (terabytes) is *glacially* slow (milliseconds)

#### Goal:

- Need many gigabytes of memory,
- but with fast (sub-nanosecond) average access time

#### Solution: locality allows caching

- Most programs exhibit good locality
- A program that exhibits good locality will benefit from proper caching, which enables good average performance

### Locality



#### Two kinds of locality

- Temporal locality
  - If a program references item X now, it probably will reference X again soon
- Spatial locality
  - If a program references item X now,
     it probably will reference item at address X±1 soon

Most programs exhibit good temporal and spatial locality

### **Locality Example**



#### Locality example

```
sum = 0;
for (i = 0; i < n; i++)
   sum += a[i];</pre>
```

Typical code (good locality)

#### Temporal locality

- Data: Whenever the CPU accesses sum, it accesses sum again shortly thereafter
- Instructions: Whenever the CPU executes sum += a[i],
   it executes sum += a[i] again shortly thereafter

#### Spatial locality

- Data: Whenever the CPU accesses a[i], it accesses a[i+1] shortly thereafter
- Instructions: Whenever the CPU executes sum += a[i],
   it executes i++ shortly thereafter

### Caching



#### Cache

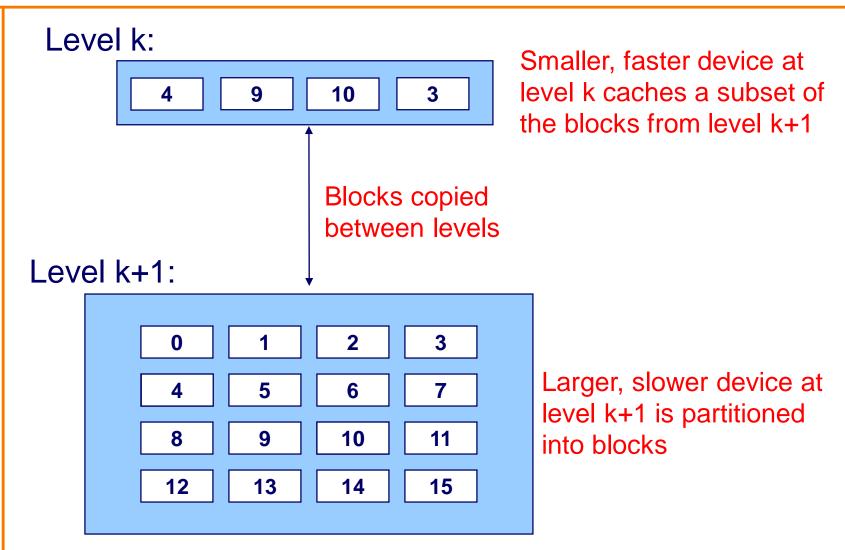
- Fast access, small capacity storage device
- Acts as a staging area for a subset of the items in a slow access, large capacity storage device

#### Good locality + proper caching

- ⇒ Most storage accesses can be satisfied by cache
- ⇒ Overall storage performance improved

### Caching in a Storage Hierarchy





### **Cache Hits and Misses**



#### **Cache hit**

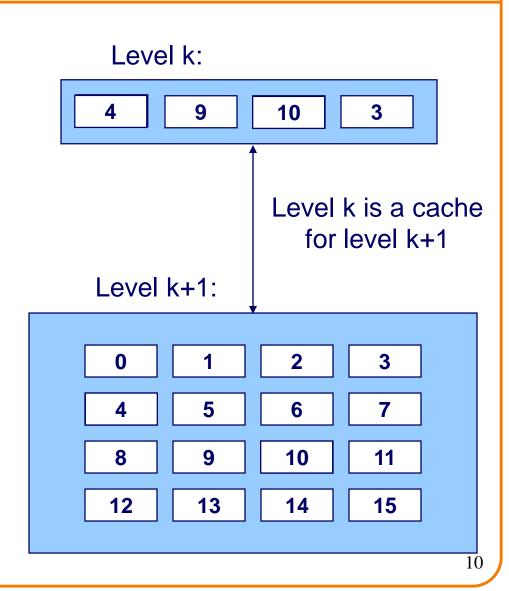
- E.g., request for block 10
- Access block 10 at level k
- Fast!

#### Cache miss

- E.g., request for block 8
- Evict some block from level k to level k+1
- Load block 8 from level k+1 to level k
- Access block 8 at level k
- Slow!

#### Caching goal:

- Maximize cache hits
- Minimize cache misses



### **Cache Eviction Policies**



### Best eviction policy: "oracle"

- Always evict a block that is never accessed again, or...
- Always evict the block accessed the furthest in the future
- Impossible in the general case

#### Worst eviction policy

- Always evict the block that will be accessed next!
- Causes thrashing
- Impossible in the general case!

### **Cache Eviction Policies**



#### Reasonable eviction policy: LRU policy

- Evict the "Least Recently Used" (LRU) block
  - With the assumption that it will not be used again (soon)
- Good for straight-line code
- (can be) bad for loops
- Expensive to implement
  - Often simpler approximations are used
  - See Wikipedia "Page replacement algorithm" topic



#### Matrix multiplication

- Matrix = two-dimensional array
- Multiply n-by-n matrices A and B
- Store product in matrix C

#### Performance depends upon

- Effective use of caching (as implemented by system)
- Good locality (as implemented by you)



Two-dimensional arrays are stored in either row-major or

column-major order

| а | 0  | 1  | 2  |
|---|----|----|----|
| 0 | 18 | 19 | 20 |
| 1 | 21 | 22 | 23 |
| 2 | 24 | 25 | 26 |

| row-major |    | or col-m | col-major |  |
|-----------|----|----------|-----------|--|
| a[0][0]   | 18 | a[0][0]  | 18        |  |
| a[0][1]   | 19 | a[1][0]  | 21        |  |
| a[0][2]   | 20 | a[2][0]  | 24        |  |
| a[1][0]   | 21 | a[0][1]  | 19        |  |
| a[1][1]   | 22 | a[1][1]  | 22        |  |
| a[1][2]   | 23 | a[2][1]  | 25        |  |
| a[2][0]   | 24 | a[0][2]  | 20        |  |
| a[2][1]   | 25 | a[1][2]  | 23        |  |
| a[2][2]   | 26 | a[2][2]  | 26        |  |

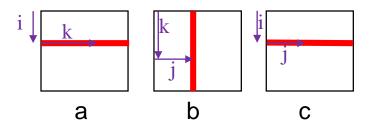
#### C uses row-major order

- Access in row-major order ⇒ good spatial locality
- Access in column-major order ⇒ poor spatial locality



#### Reasonable cache effects

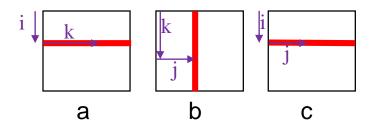
- Good locality for A
- Bad locality for B
- Good locality for C





#### Poor cache effects

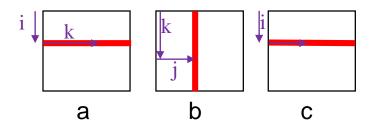
- Bad locality for A
- Bad locality for B
- Bad locality for C





#### Good cache effects

- Good locality for A
- Good locality for B
- Good locality for C



### **Agenda**

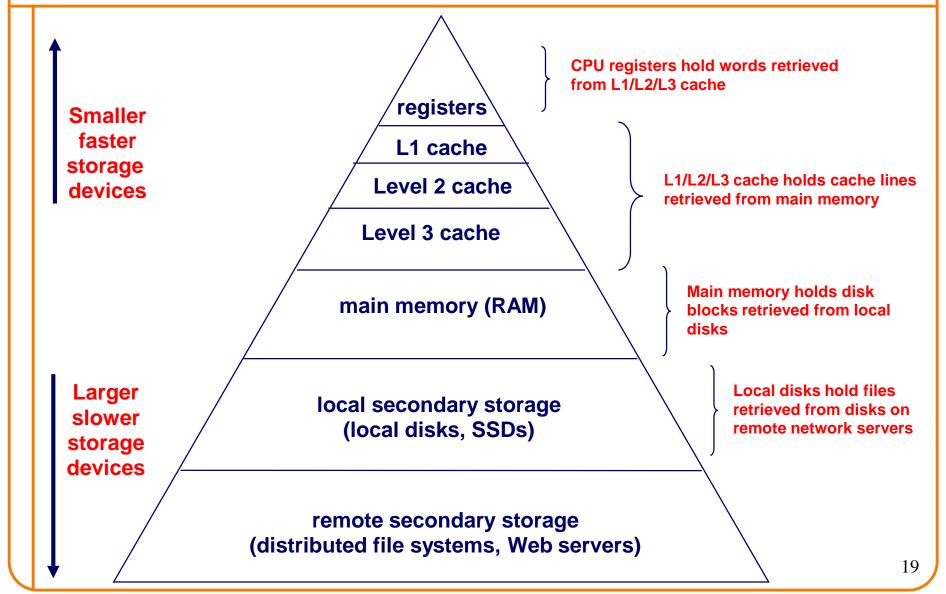


Locality and caching

**Typical storage hierarchy** 

Virtual memory







#### Factors to consider:

- Capacity
- Latency (how long to do a read)
- Bandwidth (how many bytes/sec can be read)
  - Weakly correlated to latency: reading 1 MB from a hard disk isn't much slower than reading 1 byte
- Volatility
  - Do data persist in the absence of power?



#### Registers


- Latency: 0 cycles
- Capacity: 8-256 registers (31 general purpose registers in AArch64)

#### L1/L2/L3 Cache

- Latency: 1 to 40 cycles
- Capacity: 32KB to 32MB

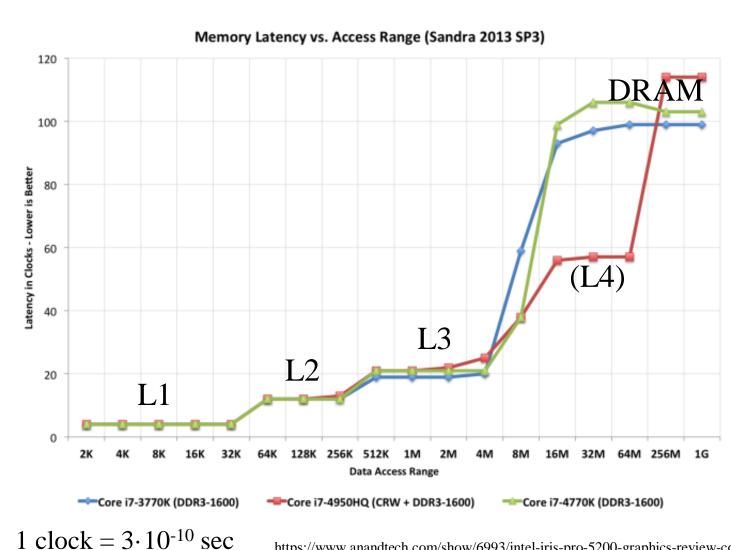
#### Main memory (RAM)

- **Latency**: ~ 50-100 cycles
  - 100 times slower than registers
- Capacity: GB



### Cache / RAM Latency





https://www.anandtech.com/show/6993/intel-iris-pro-5200-graphics-review-core-i74950hq-tested/3



Local secondary storage: disk drives

- Solid-State Disk (SSD):
  - Flash memory (nonvolatile)
  - Latency: 0.1 ms (~ 300k cycles)
  - **Capacity**: 128 GB 2 TB



Spinning magnetic platters, moving heads

- Latency: 10 ms (~ 30M cycles)
- **Capacity**: 1 10 TB





### **Disks**



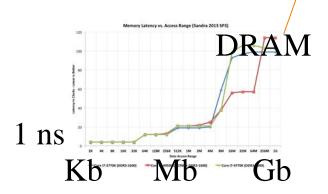


1 ms

SSD



 $1 \mu s$ 



Tb



## Remote secondary storage (a.k.a. "the cloud")

- Latency: tens of milliseconds
  - Limited by network bandwidth
- Capacity: essentially unlimited



### Storage Hierarchy & Caching Issues



#### Issue: Block size?

- Slow data transfer between levels k and k+1
   ⇒ use large block sizes at level k (do data transfer less often)
- Fast data transfer between levels k and k+1
   ⇒ use small block sizes at level k (reduce risk of cache miss)
- Lower in pyramid ⇒ slower data transfer ⇒ larger block sizes

| Device              | Block Size                                   |
|---------------------|--|
| Register            | 8 bytes                                      |
| L1/L2/L3 cache line | 128 bytes                                    |
| Main memory page    | 4KB or 64KB                                  |
| Disk block          | 512 bytes to 4KB                             |
| Disk transfer block | 4KB (4096 bytes) to<br>64MB (67108864 bytes) |

### **Storage Hierarchy & Caching Issues**



Issue: Who manages the cache?

| Device  | Managed by:   |  |
|---|---|--|
| Registers<br>(cache of L1/L2/L3 cache and<br>main memory) | Compiler, using complex code-<br>analysis techniques<br>Assembly lang programmer                  |  |
| L1/L2/L3 cache (cache of main memory)                     | Hardware, using simple algorithms   |  |
| Main memory<br>(cache of local sec storage)               | Hardware and OS, using virtual memory with complex algorithms (since accessing disk is expensive) |  |
| Local secondary storage (cache of remote sec storage)     | End user, by deciding which files to download   |  |

### **Agenda**



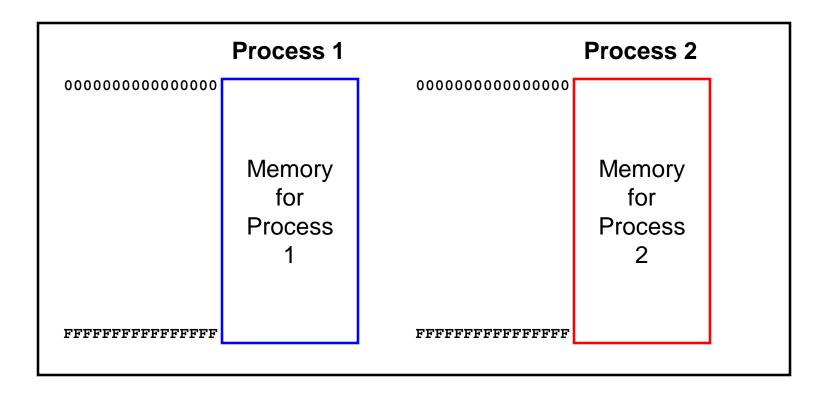
Locality and caching

Typical storage hierarchy

**Virtual memory** 

### Main Memory: Illusion





Each process sees main memory as

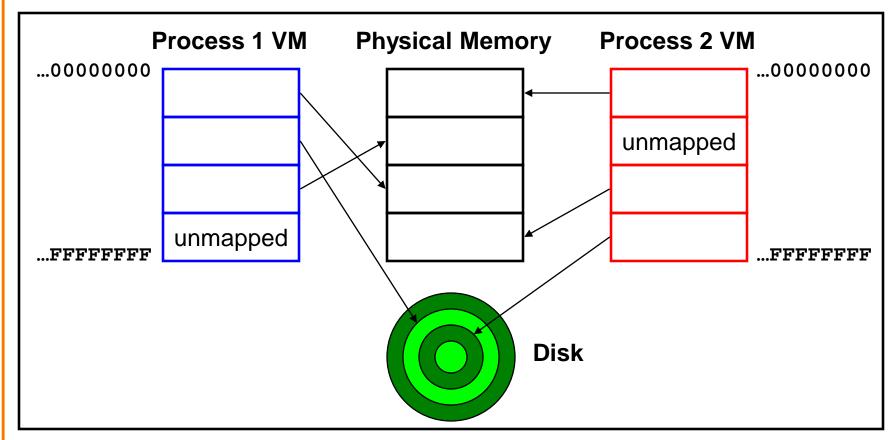
Huge:  $2^{64} = 16$  EB (16 exabytes) of memory  $\approx 10^{19}$ 

Uniform: contiguous memory locations from 0 to 264-1

### **Main Memory: Reality**



30



Memory is divided into pages

At any time some pages are in physical memory, some on disk OS and hardware swap pages between physical memory and disk Multiple processes share physical memory

### **Virtual & Physical Addresses**



#### Question

How do OS and hardware implement virtual memory?

#### Answer (part 1)

Distinguish between virtual addresses and physical addresses

### Virtual & Physical Addresses (cont.)



#### Virtual address

virtual page num offset

- Identifies a location in a particular process's virtual memory
  - Independent of size of physical memory
  - Independent of other concurrent processes
- Consists of virtual page number & offset
- Used by application programs

#### **Physical address**

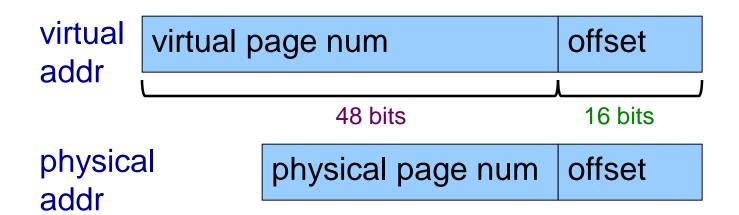
physical page num offset

- Identifies a location in physical memory
- Consists of physical page number & offset
- Known only to OS and hardware

#### Note:

Offset is same in virtual addr and corresponding physical addr

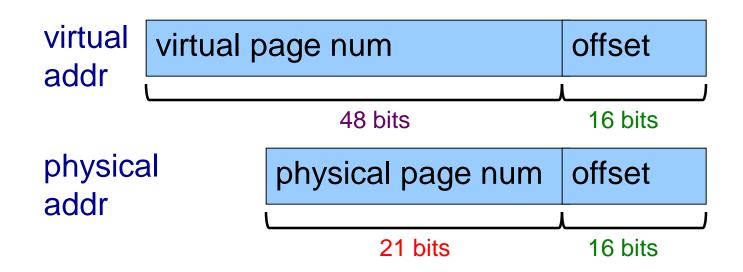
### CourseLab Virtual & Physical Addresses



#### On AArch64:

- Each virtual address consists of 64 bits
  - There are 2<sup>64</sup> bytes of virtual memory (per process)
- Each offset is either 12 or 16 bits (determined by OS) 16 bits on armlab
  - Each page consists of 2<sup>16</sup> bytes
- Each virtual page number consists of 64 − 16 = 48 bits
  - There are 2<sup>48</sup> virtual pages

### CourseLab Virtual & Physical Addresses



#### On ArmLab:

- Each physical address consists of 37 bits
  - There are 2<sup>37</sup> (128G) bytes of physical memory (per computer)
- With 64K pages, each offset is 16 bits
  - Each page consists of 2<sup>16</sup> bytes
- Each physical page number consists of 37 16 = 21 bits
  - There are 2<sup>21</sup> physical pages

### Page Tables



#### Question

• How do OS and hardware implement virtual memory?

#### Answer (part 2)

• Maintain a page table for each process

### Page Tables (cont.)



#### **Page Table for Process 1234**

| Virtual Page<br>Num | Physical Page<br>Num or Disk Addr |
|---------------------|-----------------------------------|
| 0                   | Physical page 5                   |
| 1                   | (unmapped)                        |
| 2                   | Spot X on disk                    |
| 3                   | Physical page 8                   |

...

# Page table maps each in-use virtual page to:

- A physical page, or
- A spot (track & sector) on disk

## **Virtual Memory Example 1**



### Process 1234 Virtual Mem



# Process 1234 Page Table

| VP | PP |
|----|----|
| 0  | 2  |
| 1  |    |
| 2  | X  |
| 3  | 0  |
| 4  | 1  |
| 5  | Υ  |
| 6  | 3  |

Process 1234 accesses mem at virtual addr 262146 (= 0x40002)

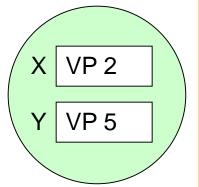
## > iClicker Question coming up . . .

#### **Physical Mem**

0 VP 3 1 VP 4 2 VP 0

3 VP 6

. . .



## iClicker Question

Q: For virtual address 262146 (= 0x40002), what is the virtual page number and offset within that page?

A. Page = 
$$4$$
, offset =  $2$ 

B. Page = 
$$0x40 = 64$$
, offset = 2

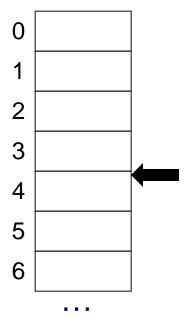
C. Page = 
$$0x400 = 1024$$
, offset = 2

D. Page = 
$$2$$
, offset =  $4$ 

E. Page = 2, offset = 
$$0x400 = 1024$$



### Process 1234 Virtual Mem



# Process 1234 Page Table

| VP     | PP |   |
|--------|----|---|
| 0      | 2  |   |
| 1      |    |   |
| 2      | Х  |   |
| 3      | 0  |   |
| 4      | 1  |   |
| 4<br>5 | Υ  |   |
| 6      | 3  |   |
|        | _  | - |

### **Physical Mem**

. . .

### Disk

X VP 2 Y VP 5

Hardware consults page table
Hardware notes that virtual page 4 maps to phys page 1
Page hit!

## iClicker Question

Q: For virtual address 262146 (= 0x40002), what is the corresponding physical address?

| Δ                   |            |   | $X^{1}$   |   | () | () | ( ) | 1) |
|---------------------|------------|---|-----------|---|----|----|-----|----|
| $oldsymbol{\Gamma}$ | \        \ | U | $\Lambda$ | Т | 'U | U  | U   |    |

B. 0x41002

C. 0x10002

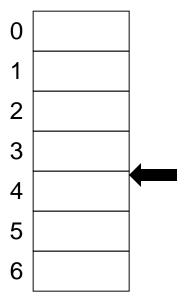
D. 0x10000

E. 0x2

| VP | PP |  |
|----|----|--|
| 0  | 2  |  |
| 1  |    |  |
| 2  | X  |  |
| 3  | 0  |  |
| 4  | 1  |  |
| 5  | Υ  |  |
| 6  | 3  |  |
| 6  | 3  |  |



### Process 1234 Virtual Mem



# Process 1234 Page Table

| VP     | PP |            |
|--------|----|------------|
| 0      | 2  |            |
| 1      |    |            |
| 2      | Х  |            |
| 3      | 0  |            |
| 4      | 1  | $\bigcirc$ |
| 5<br>6 | Υ  |            |
| 6      | 3  |            |
|        | _  | -          |

Hardware forms physical addr

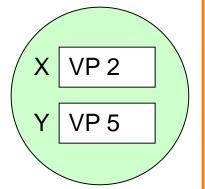
Physical page num = 1; offset = 2

- = 0x10002
- =65538

Hardware fetches/stores data from/to phys addr 65538

#### **Physical Mem**

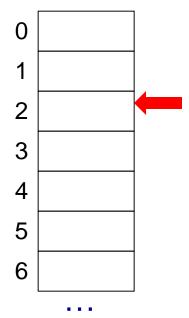
| 0 | VP 3 | 4 |
|---|------|---|
| 1 | VP 4 |   |
| 2 | VP 0 |   |
| 3 | VP 6 |   |
|   |      |   |



## **Virtual Memory Example 2**



### Process 1234 **Virtual Mem**



# Process 1234

| VP | PP |
|----|----|
| 0  | 2  |
| 1  |    |
| 2  | Х  |
| 3  | 0  |
| 4  | 1  |
| 5  | Υ  |
| 6  | 3  |

## **Page Table**

## **Physical Mem**

VP3

VP 4

VP 0

VP 6

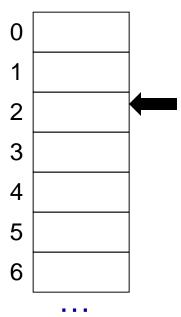
### Disk

VP 2 VP 5

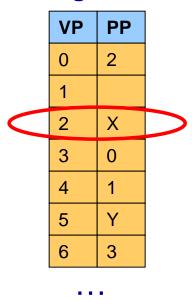
Process 1234 accesses mem at virtual addr 131080 131080 = 0x20008 =Virtual page num = 2; offset = 8



### Process 1234 Virtual Mem



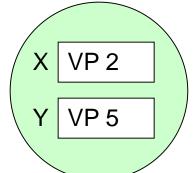
# Process 1234 Page Table



#### **Physical Mem**

0 VP 31 VP 42 VP 03 VP 6

#### **Disk**



Hardware consults page table

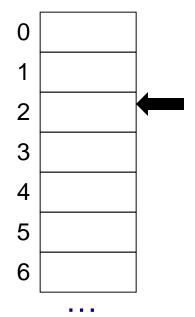
Hardware notes that virtual page 2 maps to spot X on disk

## Page miss!

Hardware generates page fault



### Process 1234 Virtual Mem



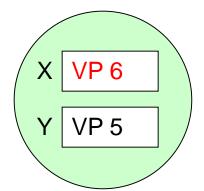
# Process 1234 Page Table

| VP | PP |
|----|----|
| 0  | 2  |
| 1  |    |
| 2  | 3  |
| 3  | 0  |
| 4  | 1  |
| 5  | Υ  |
| 6  | Х  |

#### **Physical Mem**

0 VP 31 VP 42 VP 03 VP 2

#### **Disk**



OS gains control of CPU

OS swaps virtual pages 6 and 2

This takes a long while (disk latency); run another process for the time being, then eventually...

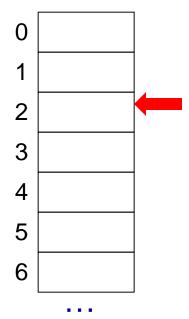
OS updates page table accordingly

Control returns to process 1234

Process 1234 re-executes same instruction



### Process 1234 Virtual Mem

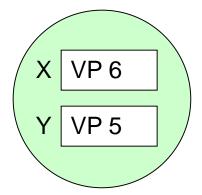


# Process 1234 Page Table

| VP | PP |
|----|----|
| 0  | 2  |
| 1  |    |
| 2  | 3  |
| 3  | 0  |
| 4  | 1  |
| 5  | Υ  |
| 6  | Х  |

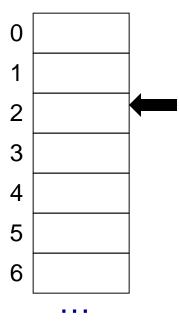
Process 1234 accesses mem at virtual addr 131080 131080 = 0x20008 = Virtual page num = 2; offset = 8

### **Physical Mem**

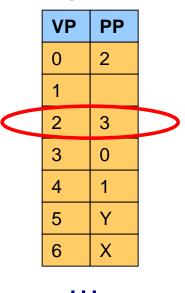




### Process 1234 Virtual Mem



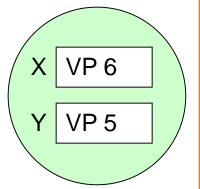
# Process 1234 Page Table



### **Physical Mem**

| 0 | VP 3 |
|---|------|
| 1 | VP 4 |
| 2 | VP 0 |
| 3 | VP 2 |
|   |      |

#### **Disk**

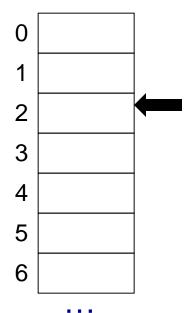


Hardware consults page table
Hardware notes that virtual page 2 maps to phys page 3

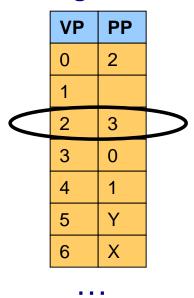
Page hit!



### Process 1234 Virtual Mem



# Process 1234 Page Table



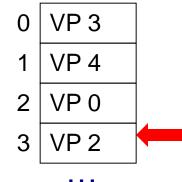
Hardware forms physical addr

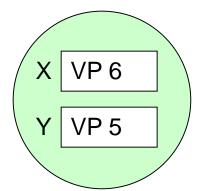
Physical page num = 3; offset = 8

- = 0x30008
- = 196622

Hardware fetches/stores data from/to phys addr 196622

#### **Physical Mem**

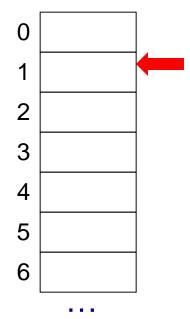




## **Virtual Memory Example 3**



### Process 1234 Virtual Mem



# Process 1234 Page Table

| VP | PP |
|----|----|
| 0  | 2  |
| 1  |    |
| 2  | 3  |
| 3  | 0  |
| 4  | 1  |
| 5  | Υ  |
| 6  | Х  |

. . .

## Process 1234 accesses mem at virtual addr 65545 65545 = 0x10009 = Virtual page num = 1; offset = 9

### **Physical Mem**

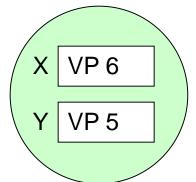
0 VP 3

1 | VP 4

2 | VP 0

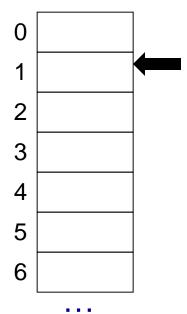
3 VP 2

. . .

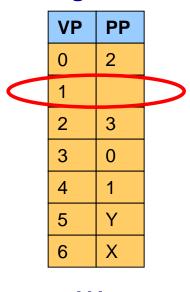




### Process 1234 Virtual Mem



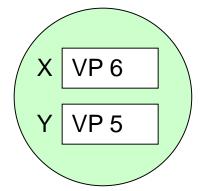
# Process 1234 Page Table



### **Physical Mem**

| 0 | VP 3 |
|---|------|
| 1 | VP 4 |
| 2 | VP 0 |
| 3 | VP 2 |
|   |      |

#### **Disk**



Hardware consults page table
Hardware notes that virtual page 1 is unmapped

## Page miss!

Hardware generates **segmentation fault** (*Signals* lecture!) OS gains control, (probably) kills process

## **Storing Page Tables**



### Question

Where are the page tables themselves stored?

### **Answer**

In main memory

### Question

What happens if a page table is swapped out to disk???!!!

#### **Answer**

- It hurts! So don't do that, then!
- OS is responsible for swapping
- Special logic in OS "pins" page tables to physical memory
  - So they never are swapped out to disk

## **Storing Page Tables (cont.)**



### Question

Doesn't that mean that each logical memory access requires
 two physical memory accesses – one to access the page table,
 and one to access the desired datum?

#### Answer

Conceptually, yes!

### Question

Isn't that inefficient?

#### **Answer**

Not really...

# **Storing Page Tables (cont.)**



### Note 1

- Page tables are accessed frequently
- Likely to be cached in L1/L2/L3 cache

### Note 2

 Modern hardware (including ARM) provides special-purpose hardware support for virtual memory...

## **Translation Lookaside Buffer**



## Translation lookaside buffer (TLB)

- Small cache on CPU
- Each TLB entry consists of a page table entry
- Hardware first consults TLB
  - Hit ⇒ no need to consult page table in L1/L2/L3 cache or memory
  - Miss ⇒ swap relevant entry from page table in L1/L2/L3 cache or memory into TLB; try again
- See Bryant & O'Hallaron book for details

Caching again!!!

## Recall this iClicker Question?



Q: What effect does virtual memory have on the speed and security of processes?

Speed Security

A.





B.





C.



no change

D.





Е





That's why the real answer is:

Speed

Security

no change





Virtual memory concept facilitates/enables many other OS features; examples...

## Context switching (as described last lecture)

- **Illusion**: To context switch from process X to process Y, OS must save contents of registers **and memory** for process X, restore contents of registers **and memory** for process Y
- **Reality**: To context switch from process X to process Y, OS must save contents of registers **and virtual memory** for process X, restore contents of registers **and virtual memory** for process Y
- **Implementation**: To context switch from process X to process Y, OS must save contents of registers **and pointer to the page table** for process X, restore contents of registers **and pointer to the page table** for process Y



## Memory protection among processes

- Process's page table references only physical memory pages that the process currently owns
- Impossible for one process to accidentally/maliciously affect physical memory used by another process

## Memory protection within processes

- Permission bits in page-table entries indicate whether page is read-only, etc.
- Allows CPU to prohibit
  - Writing to RODATA & TEXT sections
  - Access to protected (OS owned) virtual memory



## Linking

- Same memory layout for each process
  - E.g., TEXT section always starts at virtual addr 0x400000
- Linker is independent of physical location of code

## Code and data sharing

- User processes can share some code and data
  - E.g., single physical copy of stdio library code (e.g. printf)
- Mapped into the virtual address space of each process



## Dynamic memory allocation

- User processes can request additional memory from the heap
  - E.g., using malloc() to allocate, and free() to deallocate
- OS allocates contiguous virtual memory pages...
  - ... and scatters them *anywhere* in physical memory



## Creating new processes

- Easy for "parent" process to "fork" a new "child" process
  - Initially: make new PCB containing copy of parent page table
  - Incrementally: change child page table entries as required
- See *Process Management* lecture for details
  - fork() system-level function

## Overwriting one program with another

- Easy for a process to replace its program with another program
  - Initially: set page table entries to point to program pages that already exist on disk!
  - Incrementally: swap pages into memory as required
- See Process Management lecture for details
  - execvp() system-level function

## **Measuring Memory Usage**



```
$ ps 1
    UID
          PID
               PPID PRI
                         NI
                               VSZ
                                     RSS WCHAN
                                                STAT
                                                                 TIME COMMAND
              9696 30
                         10 167568 13840 signal TN
0 42579
         9655
                                                     pts/1
                                                                 0:00 emacs -nw
0 42579
             9695 30 10
                            24028
                                    2072 wait
                                                                 0:00 -bash
         9696
                                                     pts/1
                                                SNs
                                                                 0:00 ps 1
0 42579
       9725 9696
                     30
                         10
                            11268
                                     956 -
                                                RN+
                                                     pts/1
```

**VSZ** (virtual memory size): virtual memory usage **RSS** (resident set size): physical memory usage (both measured in kilobytes)

## **Summary**



## Locality and caching

- Spatial & temporal locality
- Good locality ⇒ caching is effective

## Typical storage hierarchy

 Registers, L1/L2/L3 cache, main memory, local secondary storage (esp. disk), remote secondary storage

## Virtual memory

- Illusion vs. reality
- Implementation
  - Virtual addresses, page tables, translation lookaside buffer (TLB)
- Additional benefits (many!)

Virtual memory concept permeates the design of operating systems and computer hardware