

Character Animation

COS 426, Spring 2017 Princeton University

Amit H. Bermano

Computer Animation



 Describing how 3D objects (& cameras) move over time



Computer Animation



- Challenge is balancing between ...
 - Animator control
 - Physical realism



Computer Animation

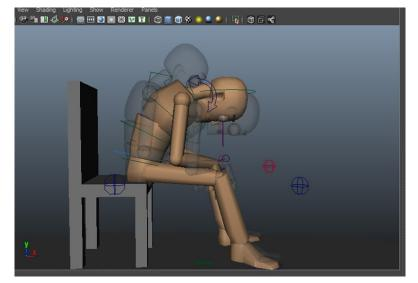


- Manipulation
 - Posing
 - Configuration control

- Interpolation
 - Animation
 - In-betweening



https://blenderartists.org/



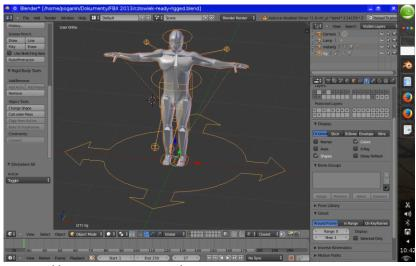
focus.gscept.com

Character Animation Methods

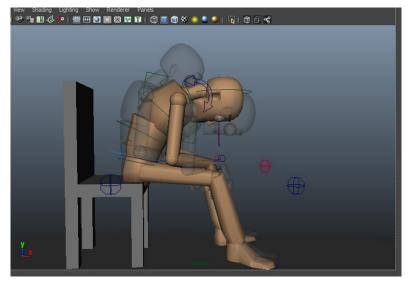


- Modeling (manipulation)
 - Deformation
 - Blendshape rigging
 - Skeleton+Envelope rigging

- Interpolation
 - Key-framing
 - Kinematics
 - Motion Capture
 - Energy minimization
 - Physical simulation
 - Procedural



https://blenderartists.org/



focus.gscept.com

Character Animation Methods




- Modeling (manipulation)
 - Deformation
 - Blendshape rigging
 - Skeleton+Envelope rigging

- Interpolation
 - Key-framing
 - Kinematics
 - Motion Capture
 - Energy minimization
 - Physical simulation
 - Procedural



https://blenderartists.org/



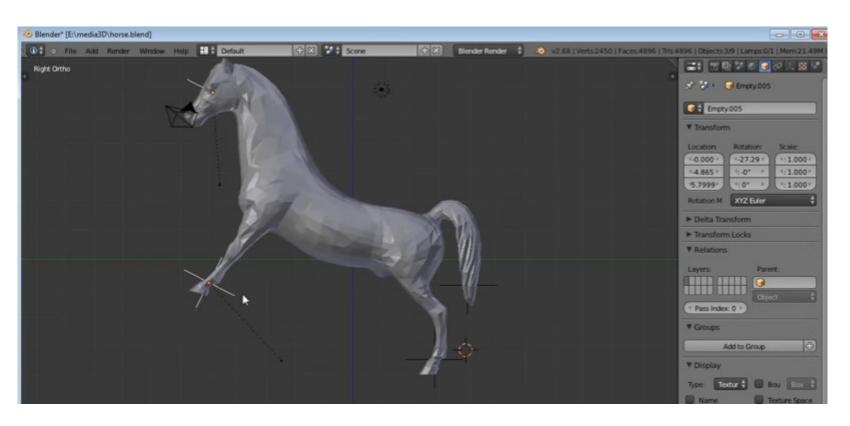
focus.gscept.com

Deformation



- How to change a character's pose?
 - Every vertex directly
 - Intuitive computation

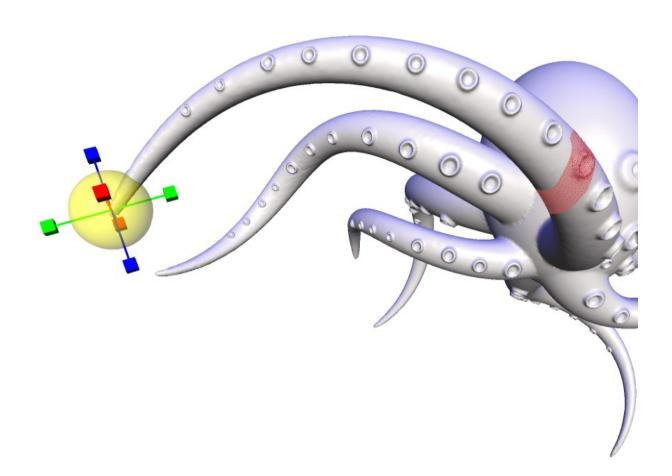
https://www.youtube.com/watch?v=oxkf N-QCNI



Deformation



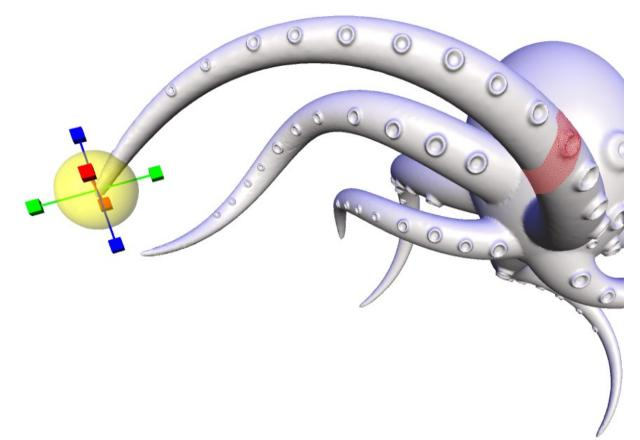
- A HUGE variety of methods
 - Laplacian mesh editing
 - ARAP
 - CAGE Base
 - Barycentric coordinates
 - Heat diffusion
 - Variational
 - •



Deformation



- A HUGE variety of methods
 - Laplacian mesh editing
 - ARAP
 - CAGE Base
 - Barycentric coordinates
 - Heat diffusion
 - Variational
 - •



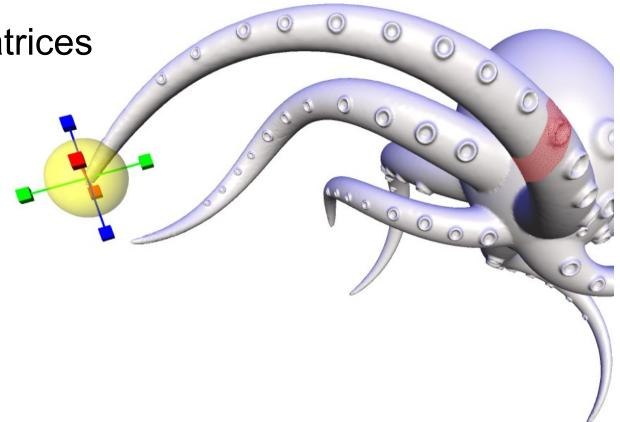
Laplacian Mesh Editing



 Local detail representation – enables detail preservation through various modeling tasks

Representation with sparse matrices

Efficient linear surface reconstruction



Overall framework



1. Compute differential representation

$$\delta_i = L(v_i) = v_i - \frac{1}{d_i} \Sigma_{j \in N(i)} v_j$$

2. Pose modeling constraints

$$v_i' = u_i, \qquad i \in \mathbf{C}$$

3. Reconstruct the surface – in least-squares sense

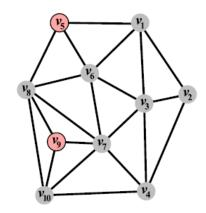
$$\binom{L}{L_c} \mathbf{V} = \binom{\boldsymbol{\delta}}{\mathbf{U}}$$

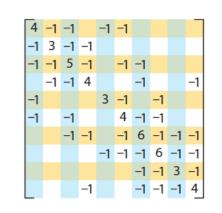
Differential coordinates?



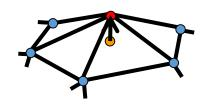
• In matricial form:

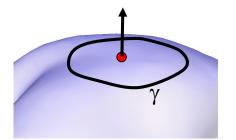
$$L_{ij} = \begin{cases} -w_{ij} & i \neq j \\ \Sigma_{j \in 1_{ring_i}} w_{ij} & i = j \\ 0 & else \end{cases}$$





- They represent the local detail / local shape description
 - The direction approximates the normal
 - The size approximates the mean curvature



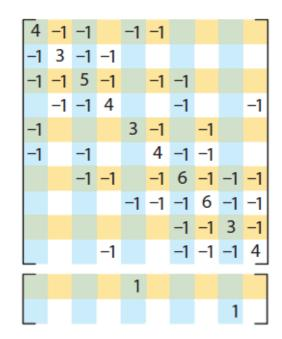


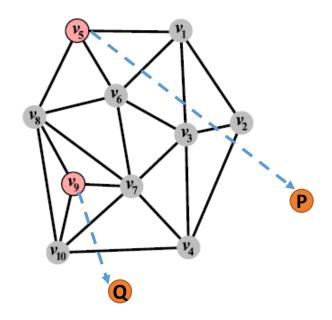
Adding constraints



• In matricial form:

$$L_{ij} = \begin{cases} -w_{ij} & i \neq j \\ \Sigma_{j \in 1_{ring_i}} w_{ij} & i = j \\ 0 & else \end{cases}$$



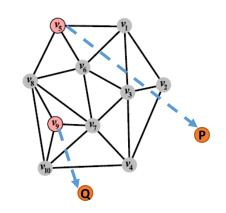


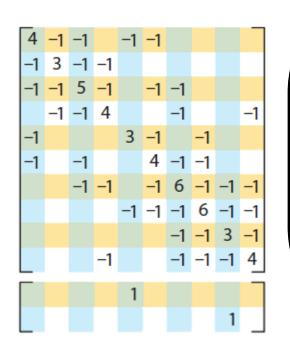
Adding constraints

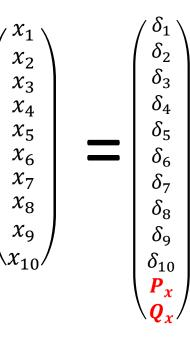


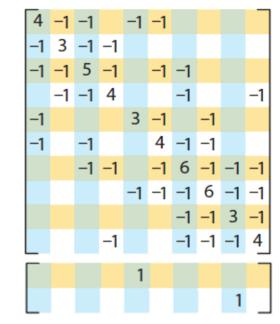
• In matricial form:

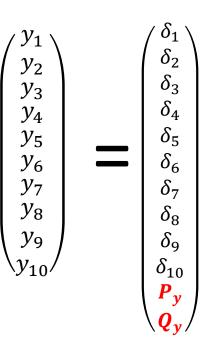
$$L_{ij} = \begin{cases} -w_{ij} & i \neq j \\ \Sigma_{j \in 1_{ring_i}} w_{ij} & i = j \\ 0 & else \end{cases}$$











Demo



Laplacian Mesh Editing

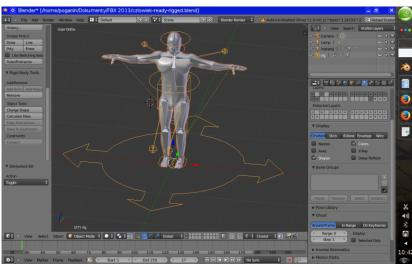
A short editing session with the *Octopus*

Character Animation Methods




- Modeling (manipulation)
 - Deformation
 - Blendshape rigging
 - Skeleton+Envelope rigging

- Interpolation
 - Key-framing
 - Kinematics
 - Motion Capture
 - Energy minimization
 - Physical simulation
 - Procedural



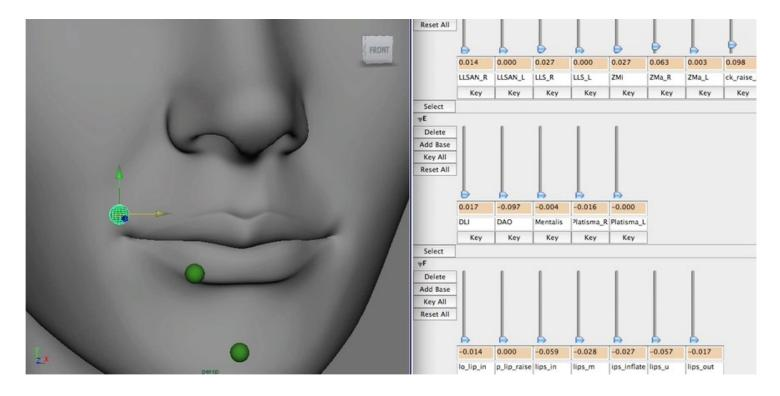
https://blenderartists.org/



focus.gscept.com



- Blendshapes are an approximate semantic parameterization
- Linear blend of predefined poses






https://www.youtube.com/watch?v=KPDfMpuK2fQ



- Usually used for difficult to pose complex deformations
 - Such faces
- Given:
 - A mesh M = (V, E) with m vertices
 - n configurations of the same mesh, $M_b = (V_b, E), b = 1 \dots n$
- A new configuration is simply:
 - $M' = (\Sigma_{b=1...n} \mathbf{w_b} \mathbf{V_b}, \mathbf{E})$
- Delta formulation:
 - $M' = (\Sigma_{b=1...n}V_0 + w_b(V_b V_0), E)$
 - A bit more convenient
- M_0 the rest pose, w_b blend weights





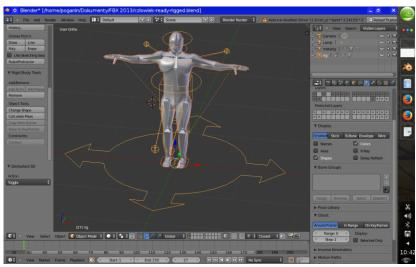
https://www.youtube.com/watch?v=jBOEzXYMugE

Character Animation Methods

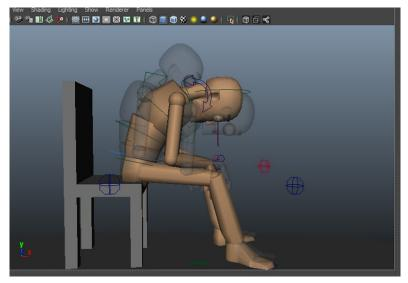


- Modeling (manipulation)
 - Deformation
 - Blendshape rigging
 - Skeleton+Envelope rigging

- Interpolation
 - Key-framing
 - Kinematics
 - Motion Capture
 - Energy minimization
 - Physical simulation
 - Procedural



https://blenderartists.org/



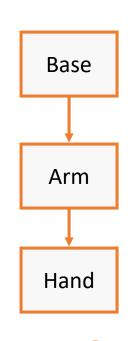
focus.gscept.com

Articulated Figures

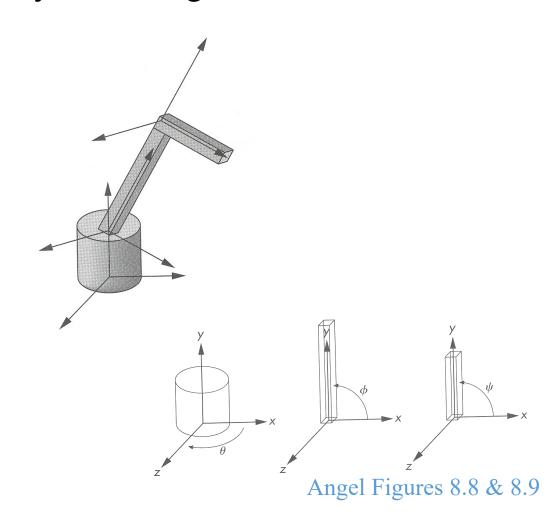


Character poses described by set of rigid bodies

connected by "joints"



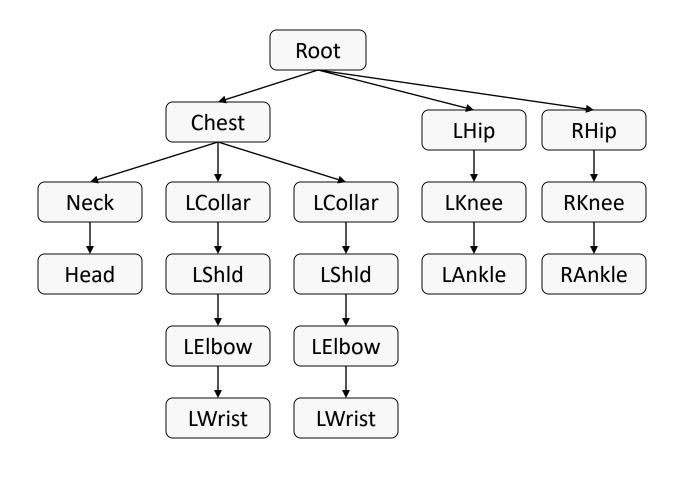
Scene Graph

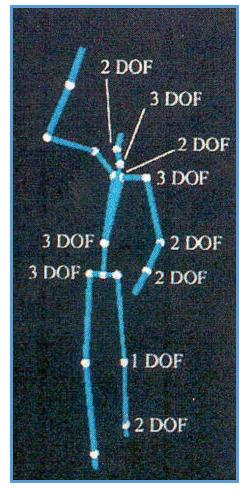


Articulated Figures



Well-suited for humanoid characters





Rose et al. '96

Example: Ice Skating



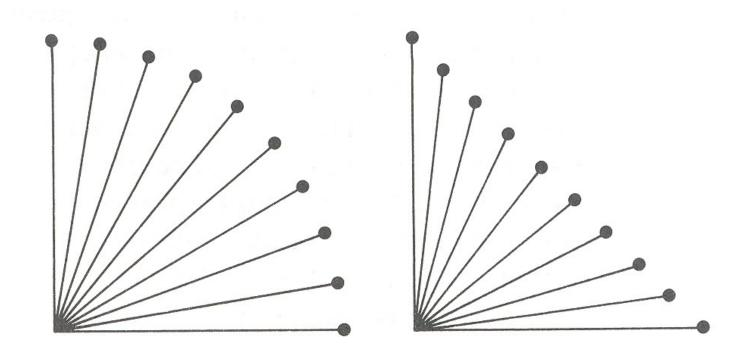


(Mao Chen, Zaijin Guan, Zhiyan Liu, Xiaohu Qie, CS426, Fall98, Princeton University)

Articulated Figures



Animation focuses on joint angles, or general transformations

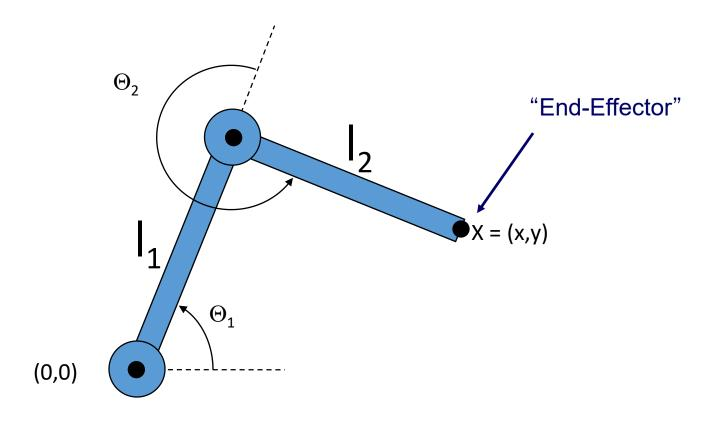


Watt & Watt

Forward Kinematics



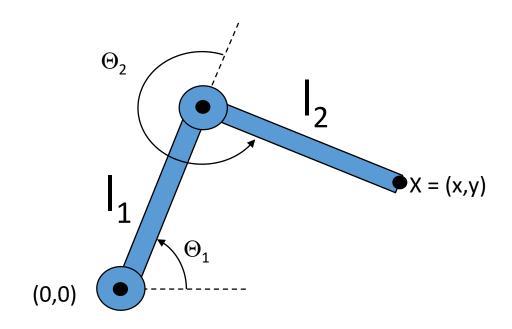
Describe motion of articulated character



Forward Kinematics



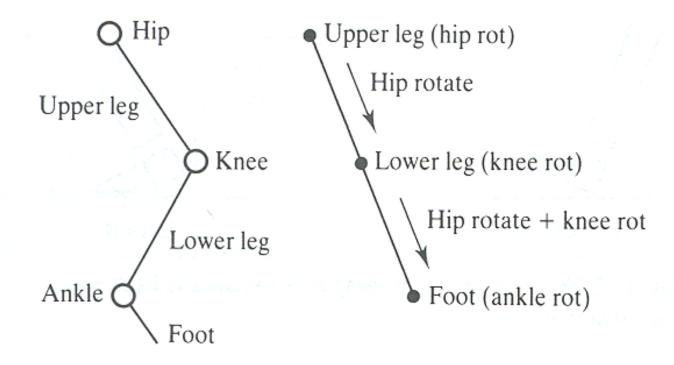
- Animator specifies joint angles: Θ_1 and Θ_2
- Computer finds positions of end-effector: X



$$X = (l_1 \cos \Theta_1 + l_2 \cos(\Theta_1 + \Theta_2), l_1 \sin \Theta_1 + l_2 \sin(\Theta_1 + \Theta_2))$$

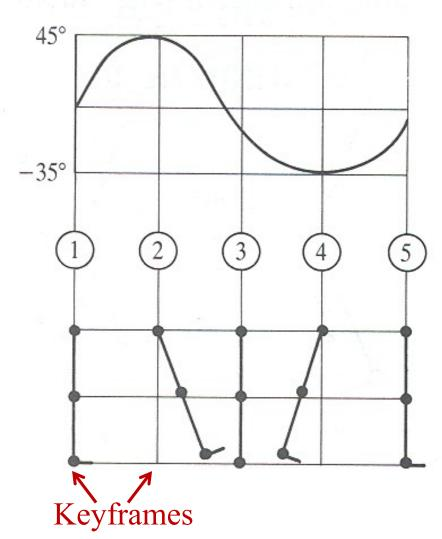


Articulated figure:



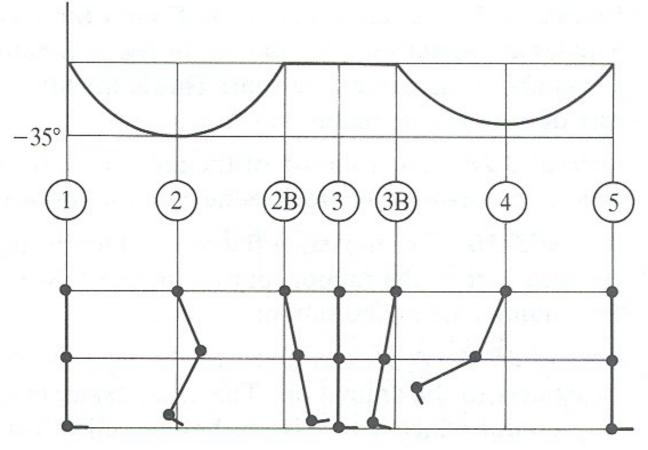


Hip joint orientation:



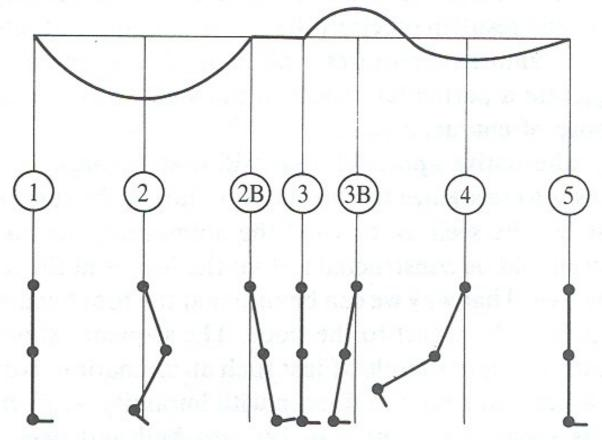


Knee joint orientation:



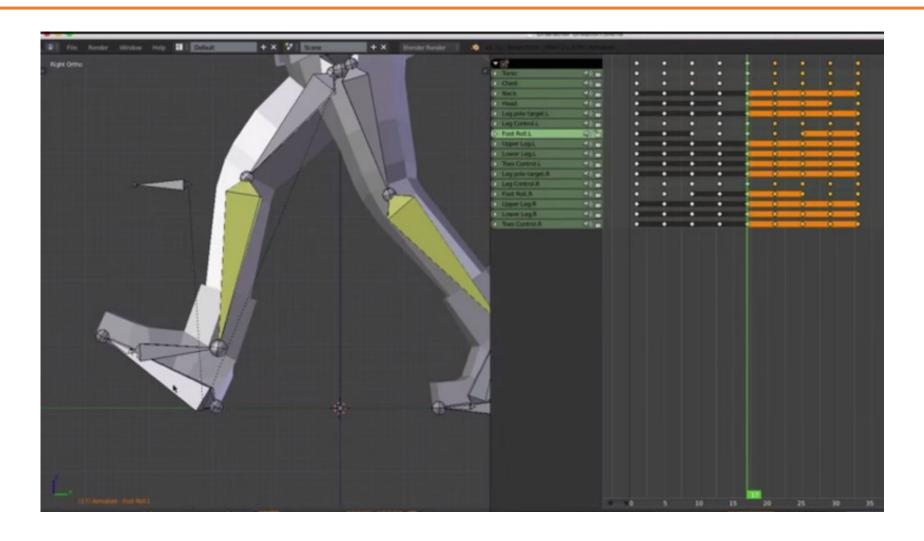


Ankle joint orientation:



Example: walk cycle





Lague: www.youtube.com/watch?v=DuUWxUitJos

Character Animation Methods




- Modeling (manipulation)
 - Deformation
 - Blendshape rigging
 - Skeleton+Envelope rigging

- Interpolation
 - Key-framing
 - Kinematics
 - Motion Capture
 - Energy minimization
 - Physical simulation
 - Procedural



https://blenderartists.org/

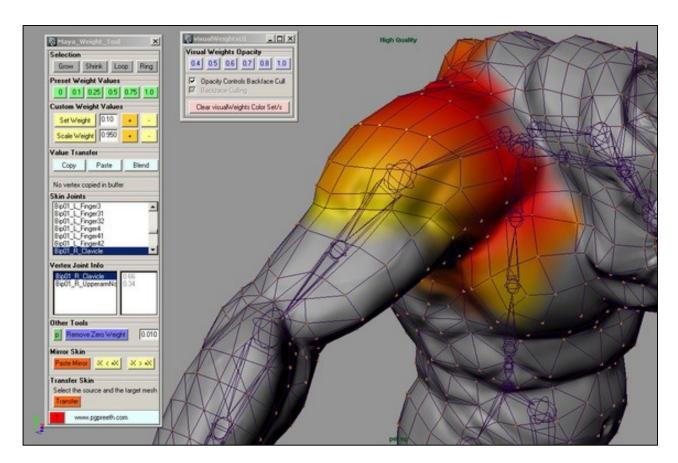


focus.gscept.com

Beyond Skeletons...



Skinning

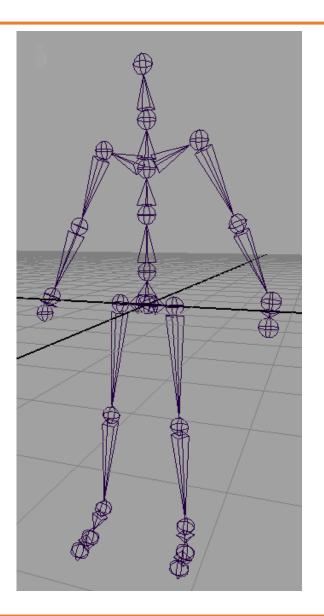


creativecrash.com

Kinematic Skeletons



- Hierarchy of transformations ("bones")
 - Changes to parent affect all descendent bones
- So far: bones affect objects in scene or parts of a mesh
 - Equivalently, each point on a mesh acted upon by one bone
 - Leads to discontinuities when parts of mesh animated
- Extension: each point on a mesh acted upon by more than one bone



Linear Blend Skinning



- Each vertex of skin potentially influenced by all bones
 - Normalized weight vector $w^{(v)}$ gives influence of each bone transform
 - When bones move, influenced vertices also move
- Computing a transformation T_v for a skinned vertex
 - For each bone
 - Compute global bone transformation T_b from transformation hierarchy
 - For each vertex
 - Take a linear combination of bone transforms
 - Apply transformation to vertex in original pose

$$T_{v} = \sum_{b \in B} w_b^{(v)} T_b$$


Equivalently, transformed vertex position is weighted combination of positions transformed by bones

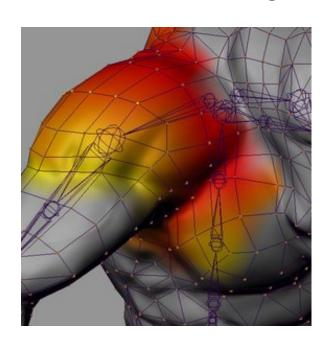
$$v_{transformd} = \sum_{b \in B} w_b^{(v)} (T_b v)$$

Assigning Weights: "Rigging"



- Painted by hand
- Automatic: function of relative distances to nearest bones
 - Smoothness of skinned surface depends on smoothness of weights!

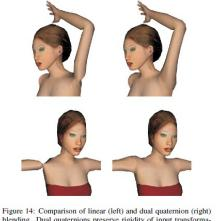


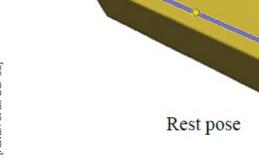


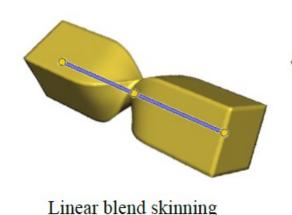
Assigning Weights: "Rigging"

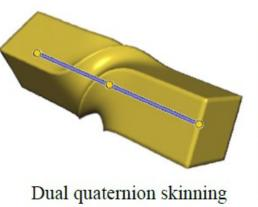


- Painted by hand
- Automatic: function of relative distances to nearest bones
 - Smoothness of skinned surface depends on smoothness of weights!
 - Other problems with extreme deformations
 - Many solutions









Assigning Weights: "Rigging"



- Painted by hand
- Automatic: function of relative distances to nearest bones
 - Smoothness of skinned surface depends on smoothness of weights!
 - Other problems with extreme deformations


https://graphics.ethz.ch/publications/papers/paperOzt13.php

Character Animation Methods




- Modeling (manipulation)
 - Deformation
 - Blendshape rigging
 - Skeleton+Envelope rigging

- Interpolation
 - Key-framing
 - Kinematics
 - Motion Capture
 - Energy minimization
 - Physical simulation
 - Procedural



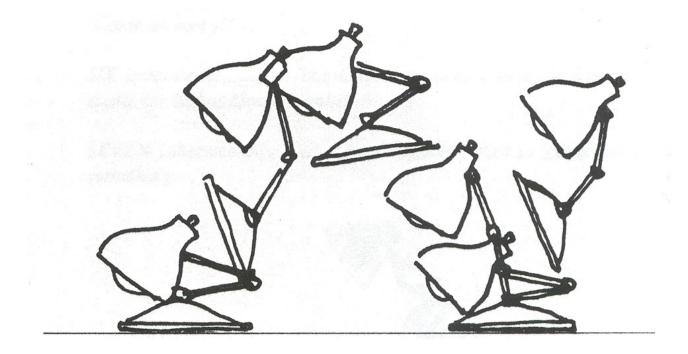
https://blenderartists.org/



focus.gscept.com



 Define character poses at specific time steps called "keyframes"

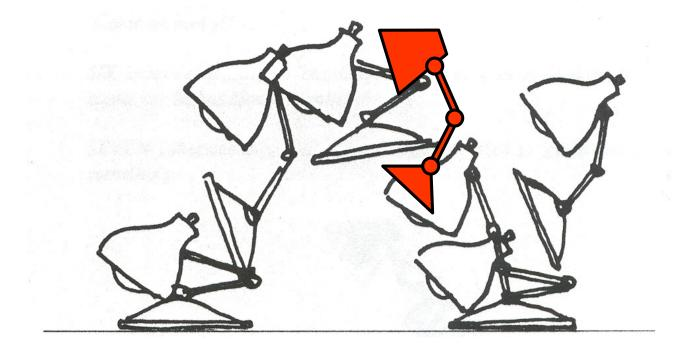


Lasseter `87



43

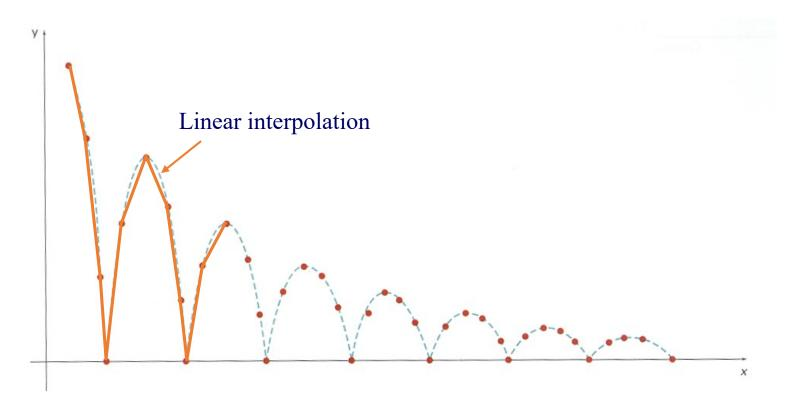
 Interpolate variables describing keyframes to determine poses for character in between



Lasseter `87

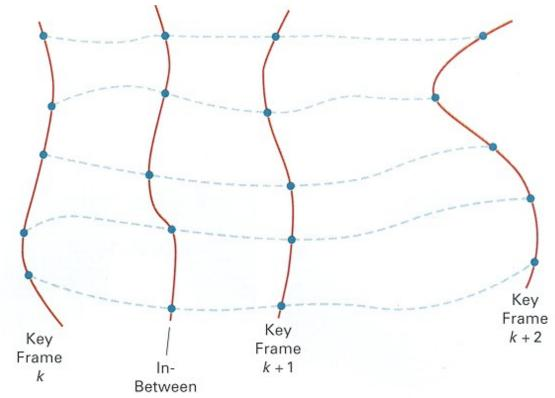


- Inbetweening:
 - Linear interpolation usually not enough continuity







- Inbetweening:
 - Spline interpolation maybe good enough




Temporal Enhancement







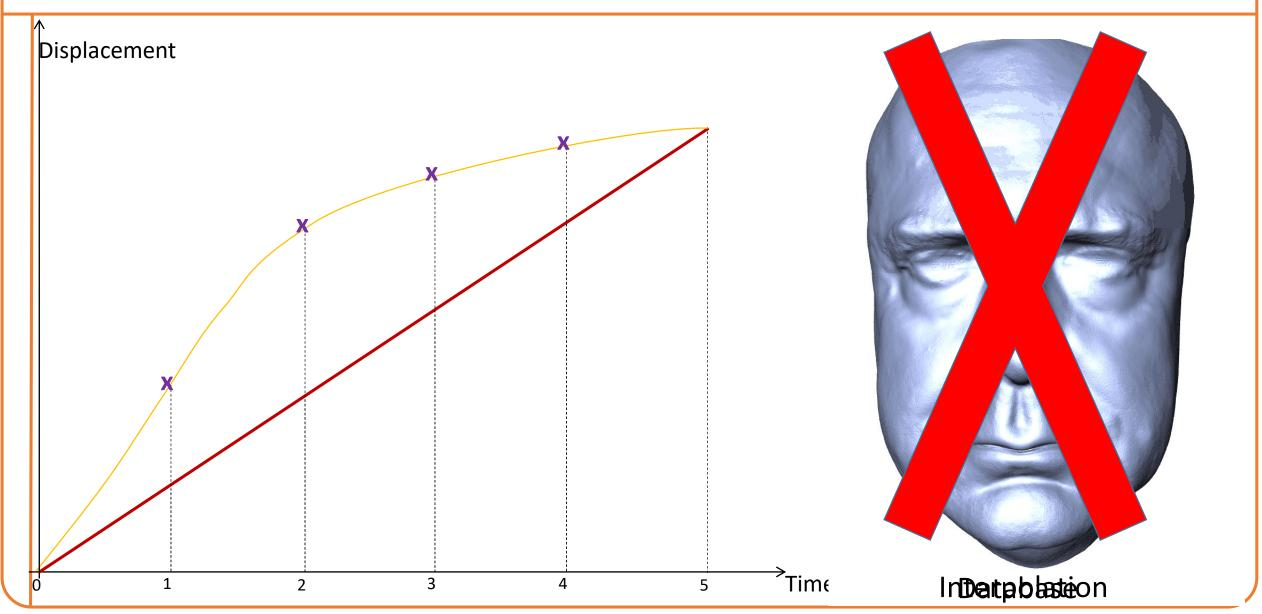


Start frame

End frame


Temporal Enhancement






Results – Hand Animated Rig






Database



Linear



Our Enhancement

Example: Ball Boy





"Ballboy"


Fujito, Milliron, Ngan, & Sanocki Princeton University

Character Animation Methods




- Modeling (manipulation)
 - Deformation
 - Blendshape rigging
 - Skeleton+Envelope rigging

- Interpolation
 - Key-framing
 - Kinematics
 - Motion Capture
 - Energy minimization
 - Physical simulation
 - Procedural



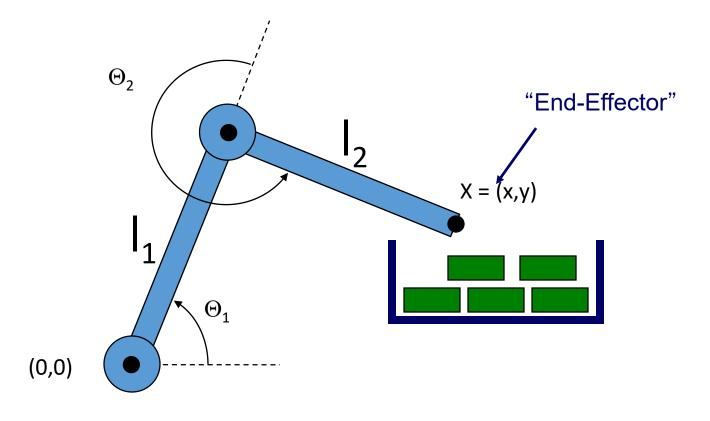
https://blenderartists.org/



focus.gscept.com

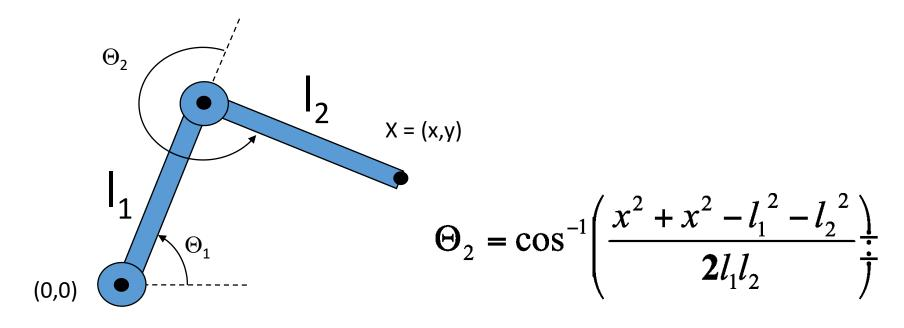


What if animator knows position of "end-effector"?





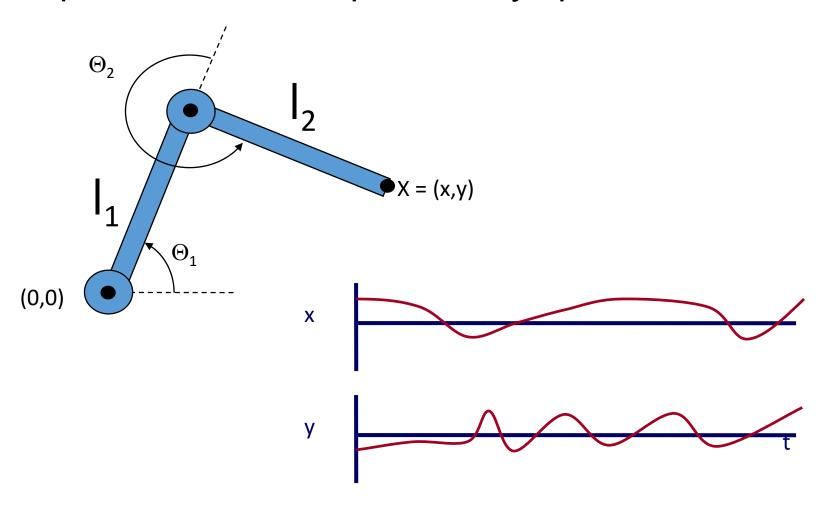
- Animator specifies end-effector positions: X
- Computer finds joint angles: Θ_1 and Θ_2 :



$$\Theta_1 = \frac{-(l_2 \sin(\Theta_2)x + (l_1 + l_2 \cos(\Theta_2))y}{(l_2 \sin(\Theta_2))y + (l_1 + l_2 \cos(\Theta_2))x}$$

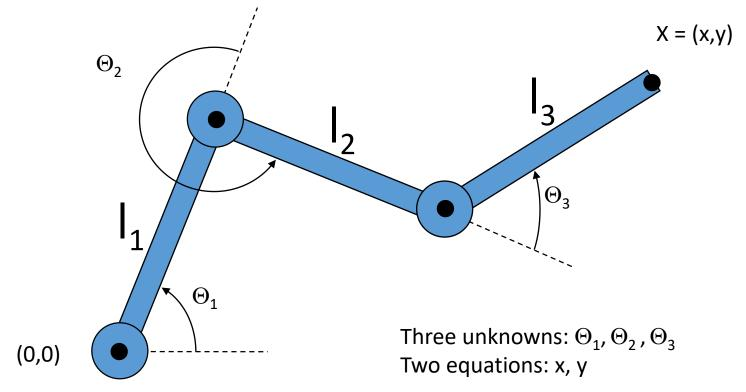


• End-effector postions can be specified by spline curves



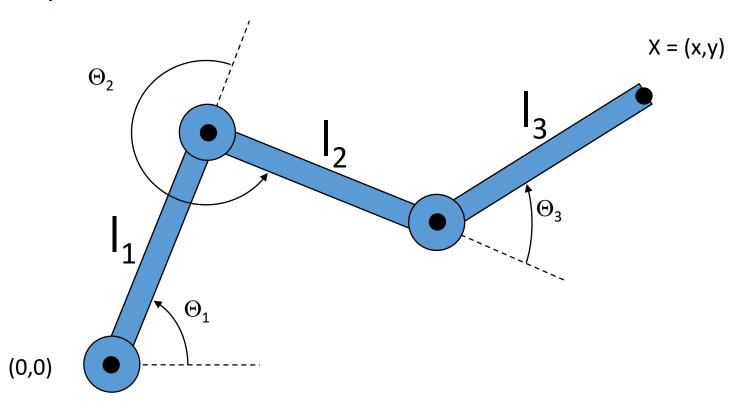


- Problem for more complex structures
 - System of equations is usually under-constrained
 - Multiple solutions





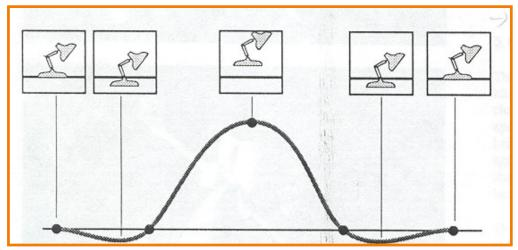
- Solution for more complex structures:
 - Find best solution (e.g., minimize energy in motion)
 - Non-linear optimization



Kinematics



- Advantages
 - Simple to implement
 - Complete animator control
- Disadvantages
 - Motions may not follow physical laws
 - Tedious for animator

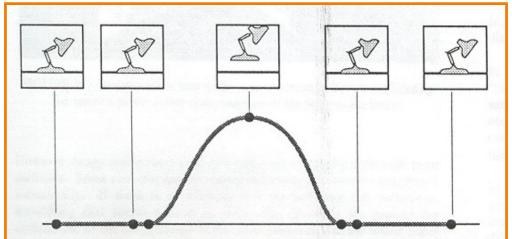


Lasseter `87

Kinematics



- Advantages
 - Simple to implement
 - Complete animator control
- Disadvantages
 - Motions may not follow physical laws
 - Tedious for animator



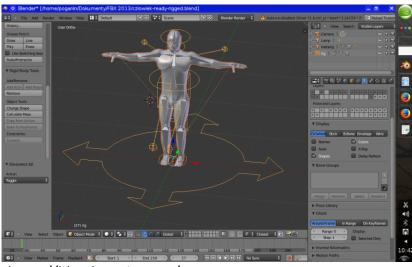
Lasseter `87

Character Animation Methods




- Modeling (manipulation)
 - Deformation
 - Blendshape rigging
 - Skeleton+Envelope rigging

- Interpolation
 - Key-framing
 - Kinematics
 - Motion Capture
 - Energy minimization
 - Physical simulation
 - Procedural



https://blenderartists.org/




focus.gscept.com

Motion Capture



 Measure motion of real characters and then simply "play it back" with kinematics

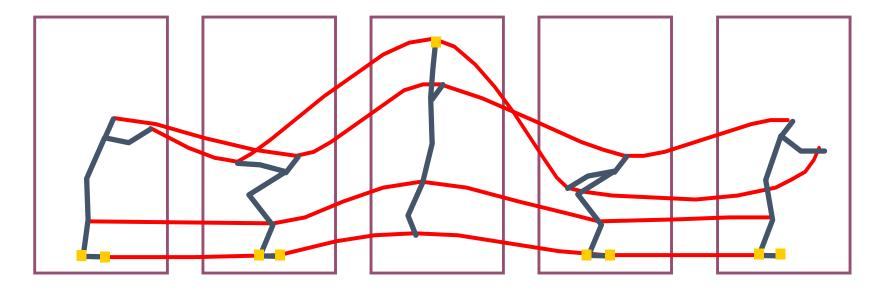
https://www.youtube.com/watch?v=MVvDw15-3e8



Motion Capture



 Measure motion of real characters and then simply "play it back" with kinematics



Captured Motion

Motion Capture



- Could be applied on different parameters
 - Skeleton Transformations
 - Direct mesh deformation
- Advantage:
 - Physical realism
- Challenge:
 - Animator control




Character Animation Methods

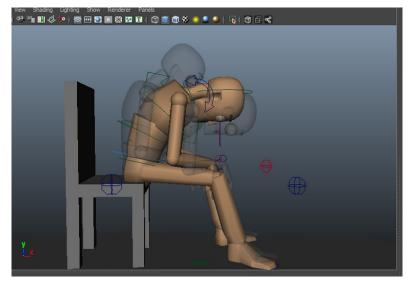


- Modeling (manipulation)
 - Deformation
 - Blendshape rigging
 - Skeleton+Envelope rigging

- Interpolation
 - Key-framing
 - Kinematics
 - Motion Capture
 - Energy minimization
 - Physical simulation
 - Procedural



https://blenderartists.org/



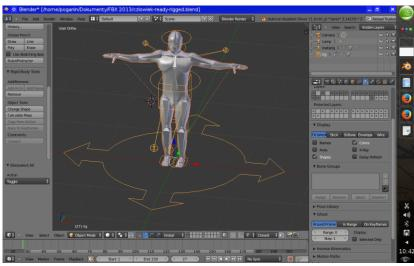
focus.gscept.com

Character Animation Methods




- Modeling (manipulation)
 - Deformation
 - Blendshape rigging
 - Skeleton+Envelope rigging

- Interpolation
 - Key-framing
 - Kinematics
 - Motion Capture
 - Energy minimization
 - Physical simulation



https://blenderartists.org/



focus.gscept.com

Summary



Kinematics

Animator specifies poses (joint angles or positions)
at keyframes and computer determines motion by kinematics and
interpolation

Dynamics

 Animator specifies physical attributes, constraints, and starting conditions and computer determines motion by physical simulation

Motion capture

 Compute captures motion of real character and provides tools for animator to edit it