Precomputation-Based Rendering

COS 526: Advanced Computer Graphics



Slide credits: Ravi Ramamoorthi

Motivation

- Next week: Image-Based Rendering. Use measured data (real photographs) and interpolate for realistic real-time
- Why not apply to real-time rendering?
 - Precompute (offline) some information (images) of interest
 - Must assume something about scene is constant to do so
 - Thereafter real-time rendering. Often hardware-accelerated
- Easier and harder than conventional IBR
 - Easier because synthetic scenes give info re geometry, reflectance (but CG rendering often longer than nature)
 - Harder because of more complex effects (lighting from all directions for instance, not just changing view)
- Representations and Signal-Processing crucial

General Philosophy

- This general line of work is a large data management and signal-processing problem
- Precompute high-dimensional complex data
- Store efficiently (find right mathematical representation)
- Render in real-time
 - Worry about systems issues like caching
 - Good signal-processing: use only small amount of data but guarantee high fidelity
- Many insights into structure of lighting, BRDFs, ...
 - Not just blind interpolation; signal processing

Precomputation-Based Relighting

Analyze precomputed images of scene



Jensen 2000

Precomputation-Based Relighting

Analyze precomputed images of scene



Jensen 2000

Assumptions

Static geometry

Precomputation



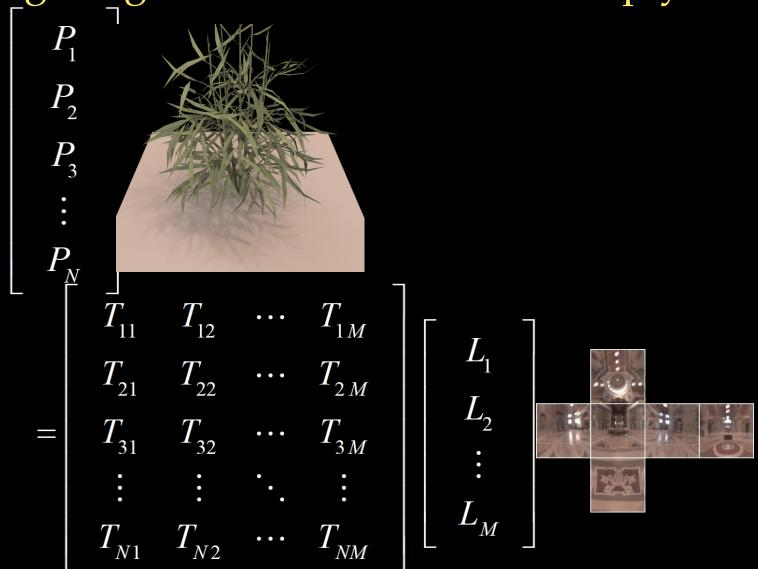
- Real-Time Rendering (relight all-frequency effects)
 - Exploit linearity of light transport for this
 - Later, change viewpoint as well

Why is This Hard?

- Plain graphics hardware supports only simple (point) lights, BRDFs (Phong) without any shadows
- Shadow maps can handle point lights (hard shadows)
- Environment maps complex lighting, BRDFs but no shadows
- IBR can often do changing view, fixed lighting

- How to do complex shadows in complex lighting?
- With dynamically changing illumination and view?

Relighting as a Matrix-Vector Multiply

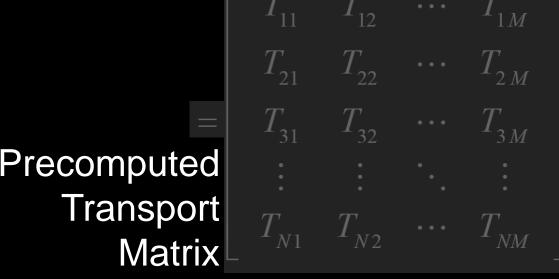



Relighting as a Matrix-Vector Multiply



Output Image (Pixel Vector)

Input Lighting (Cubemap Vector)



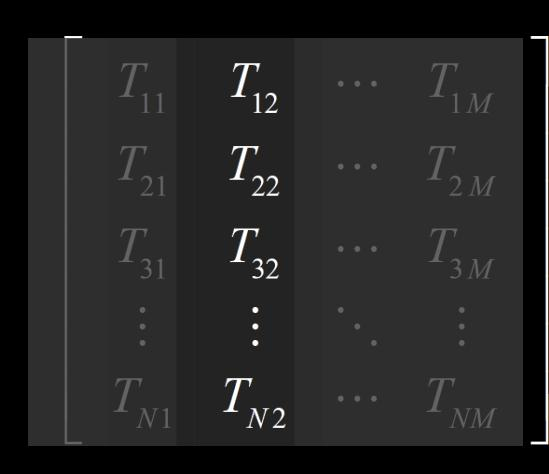



Matrix Columns (Images)

T_1	1 7	12	••]	T_{1M}
T_2	1 7	22	•• 7	T_{2M}
T_3	₁ 7	32	7	T_{3M}
T_N	T_1	N2	7	T NM




Precompute: Ray-Trace Image Cols





Precompute 2: Rasterize Matrix Rows

T_{11}	T_{12}		T_{1M}
T_{21}	T_{22}		$T_{_{2M}}$
T_{31}	T_{32}	•••	T_{3M}
\overline{T}_{N1}	T_{N2}		T_{NM}



Problem Definition

Matrix is Enormous

- 512 x 512 pixel images
- 6 x 64 x 64 cubemap environments

Full matrix-vector multiplication is intractable

On the order of 10¹⁰ operations per frame

How to relight quickly?

Outline

- Motivation and Background
- Compression methods
 - Low frequency linear spherical harmonic approximation
 - Factorization and PCA
 - Local factorization and clustered PCA
 - Non-linear wavelet approximation
- Changing view as well as lighting
 - Clustered PCA
 - Factored BRDFs
 - Triple Product Integrals

Precomputed Radiance Transfer

- Better light integration and transport
 - dynamic, area lights
 - self-shadowing
 - interreflections
- For diffuse and glossy surfaces
- At real-time rates
- Sloan et al. 02 (one of the top-cited rendering papers in last 15 years, widely used in games, movie production: Spherical Harmonic Lighting)



point light



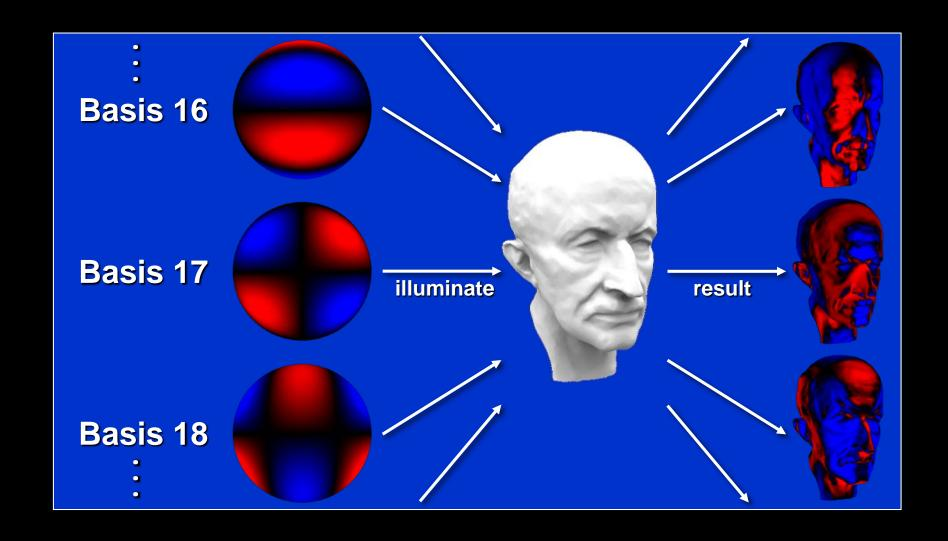
area lighting, no shadows





area lighting, shadows

Precomputation: Spherical Harmonics



Diffuse Transfer Results








No Shadows/Inter Shadows Shadows+Inter

Arbitrary BRDF Results






Anisotropic BRDFs





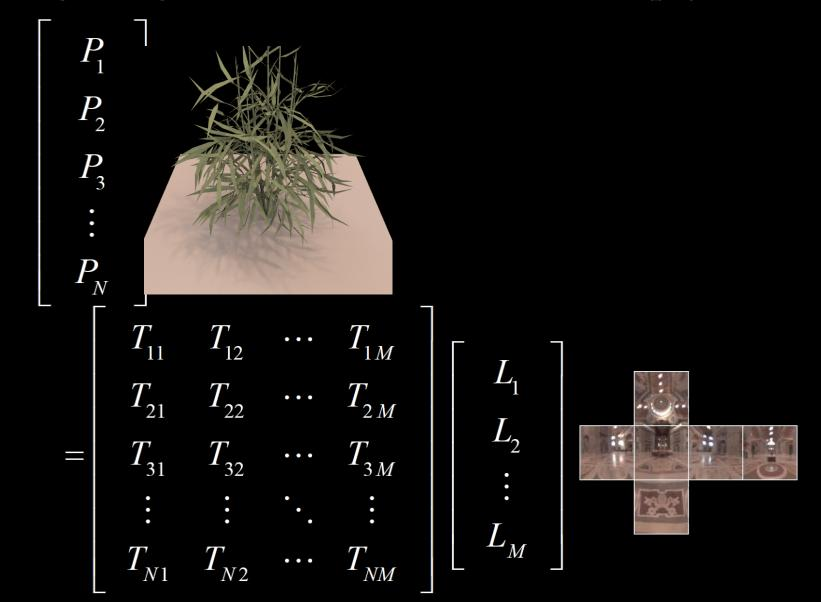
Other BRDFs





Spatially Varying

Relighting as a Matrix-Vector Multiply



Idea of Compression

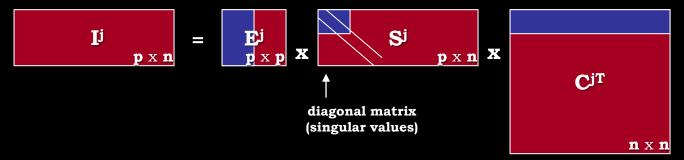
- The vector is projected onto low-frequency components (say 25). Size greatly reduced.
- Hence, only 25 matrix columns
- But each pixel still treated separately (still have
 3/4 M matrix rows for 512 x 512 image)
- Actually, for each pixel, dot product of matrix row (25 elems) and lighting vector (25 elems) in hardware
- Good technique (common in games, movies) but useful only for broad low-frequency lighting

Outline

- Motivation and Background
- Compression methods
 - Low frequency linear spherical harmonic approximation
 - Factorization and PCA
 - Local factorization and clustered PCA
 - Non-linear wavelet approximation
- Changing view as well as lighting
 - Clustered PCA
 - Factored BRDFs
 - Triple Product Integrals

PCA or SVD factorization

• SVD:



• Applying Rank **b**:

$$\mathbf{I}^{j} \qquad \mathbf{E}^{j} \qquad \mathbf{S}^{j} \qquad \mathbf{C}^{jT} \\
\mathbf{p} \times \mathbf{b} \qquad \mathbf{b} \times \mathbf{b} \qquad \mathbf{b} \times \mathbf{n}$$

• Absorbing **S**^j values into **C**^{iT}:

$$\mathbf{I}^{\mathbf{j}} \qquad \mathbf{E}^{\mathbf{j}} \qquad \mathbf{L}^{\mathbf{j}} \\
\mathbf{p} \times \mathbf{b} \qquad \mathbf{b} \times \mathbf{n}$$

Idea of Compression

- Represent matrix (rather than light vector) compactly
- Can be (and is) combined with low frequency vector
- Useful in broad contexts.
 - BRDF factorization for real-time rendering (reduce 4D BRDF to 2D texture maps) McCool et al. 01 etc
 - Surface Light field factorization for real-time rendering (4D to 2D maps) Chen et al. 02, Nishino et al. 01
 - Factorization of Orientation Light field for complex lighting and BRDFs (4D to 2D) Latta et al. 02
- Not too useful for general precomput. relighting
 - Transport matrix not low-dimensional!!

Local or Clustered PCA

- Exploit local coherence (in say 16x16 pixel blocks)
 - Idea: light transport is locally low-dimensional. Why?
 - Even though globally complex
 - See Mahajan et al. 07 for theoretical analysis
- Original idea: Each triangle separately
 - Example: Surface Light Fields 3D subspace works well
 - Vague analysis of size of triangles
 - Instead of triangle, 16x16 image blocks [Nayar et al. 04]
- Clustered PCA [Sloan et al. 2003]
 - Combines two widely used compression techniques: Vector Quantization or VQ and Principal Component Analysis
 - For complex geometry, no need for parameterization / topology

Practical Case

Human Face

Outline

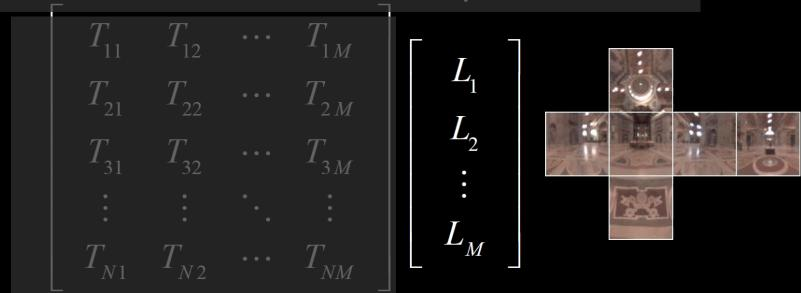
- Motivation and Background
- Compression methods
 - Low frequency linear spherical harmonic approximation
 - Factorization and PCA
 - Local factorization and clustered PCA
 - Non-linear wavelet approximation
- Changing view as well as lighting
 - Clustered PCA
 - Factored BRDFs
 - Triple Product Integrals

Sparse Matrix-Vector Multiplication

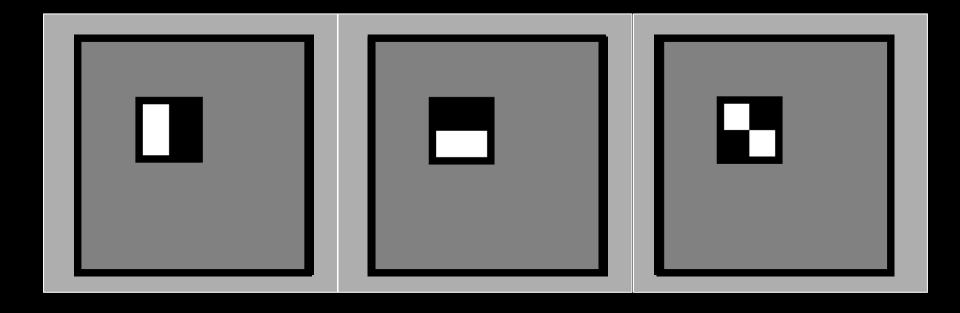
Choose data representations with mostly zeroes

Vector: Use *non-linear wavelet approximation* on lighting

Matrix: Wavelet-encode transport rows



Haar Wavelet Basis



Non-linear Wavelet Approximation

Wavelets provide dual space / frequency locality

- Large wavelets capture low frequency area lighting
- Small wavelets capture high frequency compact features

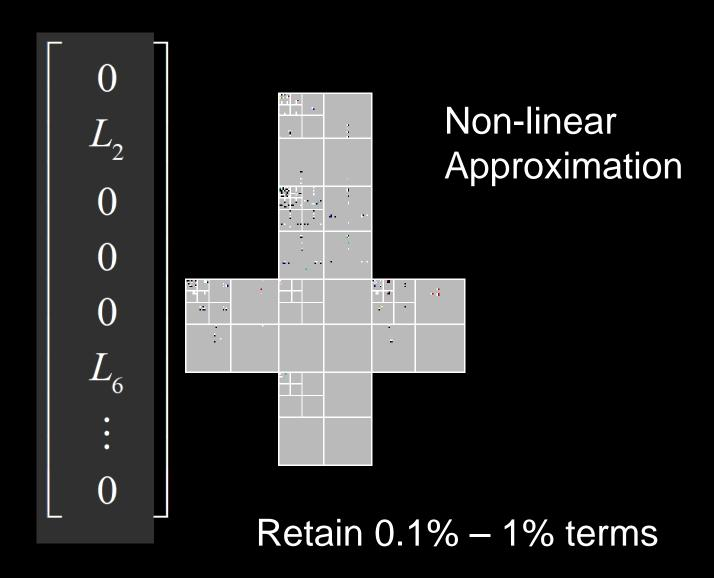
Non-linear Approximation

- Use a dynamic set of approximating functions (depends on each frame's lighting)
- By contrast, linear approx. uses fixed set of basis functions (like 25 lowest frequency spherical harmonics)
- We choose 10's 100's from a basis of 24,576 wavelets

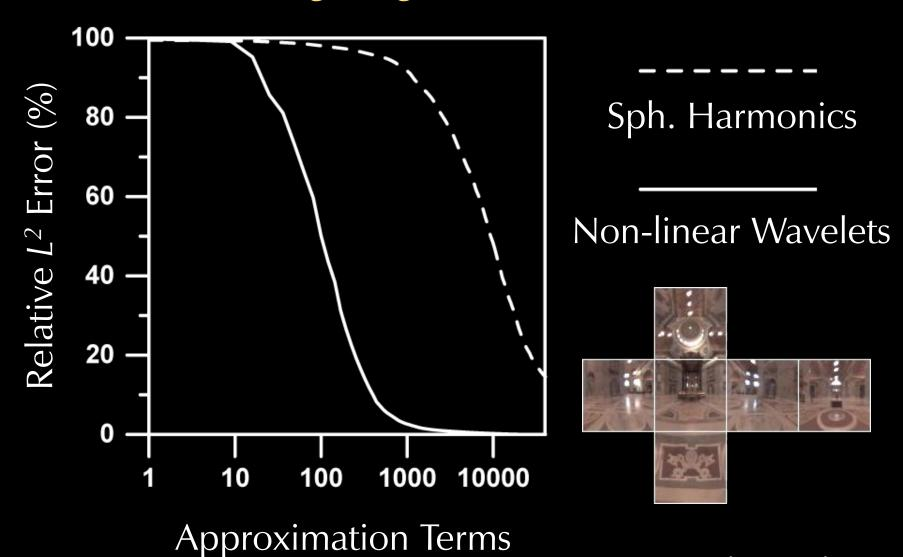
Non-linear Wavelet Light Approximation



Non-linear Wavelet Light Approximation



Error in Lighting: St Peter's Basilica




Ng, Ramamoorthi, Hanrahan 03

Output Image Comparison

Top: Linear Spherical Harmonic Approximation

Bottom: Non-linear Wavelet Approximation





Outline

- Motivation and Background
- Compression methods
 - Low frequency linear spherical harmonic approximation
 - Factorization and PCA
 - Local factorization and clustered PCA
 - Non-linear wavelet approximation
- Changing view as well as lighting
 - Clustered PCA
 - Factored BRDFs
 - Triple Product Integrals

Changing Only The View






Problem Characterization

6D Precomputation Space

- Distant Lighting (2D)
- View (2D)
- Rigid Geometry (2D)



With ~ 100 samples per dimension ~ 10¹² samples total!! : Intractable computation, rendering

Clustered PCA

- Use low-frequency light and view variation (Order 4 spherical harmonic = 25 for both; total = 25*25=625)
- 625 element vector for each vertex
- Apply CPCA directly (Sloan et al. 2003)
- Does not easily scale to high frequencies
 - Really cubic complexity (number of vertices, illumination directions or harmonics, and view directions or harmonics)
- Practical real-time method on GPU

Factored BRDFs

- Sloan et al. 04, Wang et al. 04: All-frequency effects
- Combines lots of things: BRDF factorization, CPCA, nonlinear approx. with wavelets
- Idea: Factor BRDF to depend on incident, outgoing
 - Incident part handled with view-independent relighting
 - Then linearly combine based on outgoing factor
- Effectively, break problem into a few subproblems that can be solved view-independently and added up
 - Can apply nonlinear wavelet approx. to each subproblem
 - And CPCA to the matrices for further compression

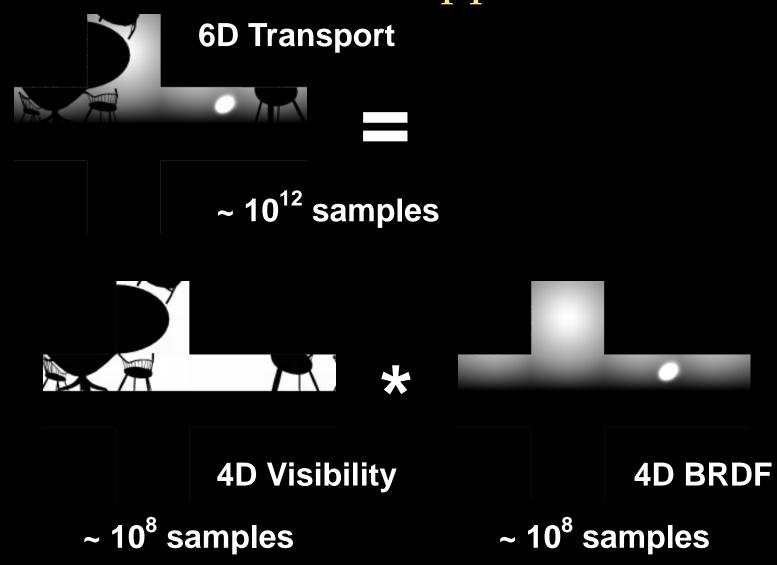
Factored BRDFs: Critique

- Simple, reasonably practical method
- Problem: Non-optimal factorization, few terms
 - Can only handle less glossy materials
 - Accuracy not properly investigated [Mahajan et al 08]
- Very nice synthesis of many existing ideas
- Comparison to triple product integrals
 - Not as deep or cool, but simpler and real-time
 - Limits BRDF fidelity, glossiness much more
 - In a sense, they are different types of factorizations

Outline

- Motivation and Background
- Compression methods
 - Low frequency linear spherical harmonic approximation
 - Factorization and PCA
 - Local factorization and clustered PCA
 - Non-linear wavelet approximation
- Changing view as well as lighting
 - Clustered PCA
 - Factored BRDFs
 - Triple Product Integrals


Factorization Approach



Triple Product Integral Relighting



Relit Images (3-5 sec/frame)









Triple Product Integrals

$$B = \int_{S^2} L(\omega) V(\omega) \,\tilde{\rho}(\omega) \,d\omega$$

$$= \int_{S^2} \left(\sum_i L_i \Psi_i(\omega) \right) \left(\sum_j V_j \Psi_j(\omega) \right) \left(\sum_k \tilde{\rho}_k \Psi_k(\omega) \right) d\omega$$

$$= \sum_i \sum_j \sum_k L_i V_j \,\tilde{\rho}_k \int_{S^2} \Psi_i(\omega) \Psi_j(\omega) \Psi_k(\omega) \,d\omega$$

$$= \sum_i \sum_j \sum_k L_i V_j \,\tilde{\rho}_k \,C_{ijk}$$

Basis Requirements

$$B = \sum_{i} \sum_{j} \sum_{k} L_{i} V_{j} \, \tilde{\rho}_{k} \, C_{ijk}$$

1. Need few non-zero "tripling" coefficients

$$C_{ijk} = \int_{S^2} \Psi_i(\omega) \Psi_j(\omega) \Psi_k(\omega) \ d\omega$$

2. Need sparse basis coefficients

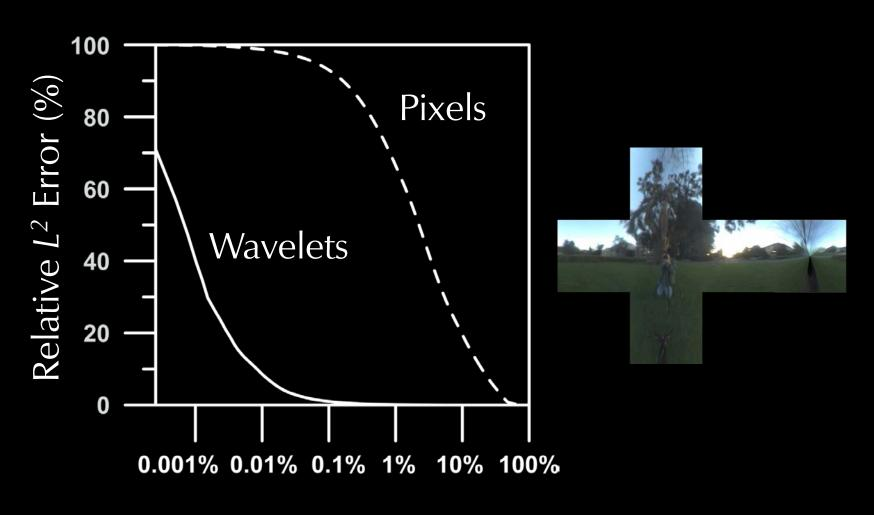
$$L_i, V_j, \tilde{\rho}_k$$

1. Number of Non-Zero Tripling Coefficients

$$C_{ijk} = \int_{S^2} \Psi_i(\omega) \Psi_j(\omega) \Psi_k(\omega) \ d\omega$$

Basis Choice	Number Non-Zero C_{ijk}
General (e.g. PCA)	$O(N^3)$
Pixels	O(N)
Fourier Series	$O(N^2)$
Sph. Harmonics	$O(N^{5/2})$
Haar Wavelets	$O(N \log N)$

2. Sparsity in Light Approx.



Approximation Terms

Summary of Wavelet Results

Derive direct O(N log N) triple product algorithm

Dynamic programming can eliminate log N term

Final complexity linear in number of retained basis coefficients

Broader Computational Relevance

- Clebsch-Gordan triple product series for spherical harmonics in quantum mechanics (but not focused on computation)
- Essentially no previous work graphics, applied math
- Same machinery applies to basic operation: multiplication
 - Signal multiplication for audio, image compositing,....
 - Compressed signals/videos (e.g. wavelets JPEG 2000)









Summary

- Really a big data compression and signalprocessing problem
- Apply many standard methods
 - PCA, wavelet, spherical harmonic, factor compression
- And invent new ones
 - VQPCA, wavelet triple products
- Guided by and gives insights into properties of illumination, reflectance, visibility
 - How many terms enough? How much sparsity?

Subsequent Work

- Varied lighting/view. What about dynamic scenes, BRDFs
 - Much subsequent work [Zhou et al. 05, Ben-Artzi et al. 06].
 But still limited for dynamic scenes
- Must work on GPU to be practical
- Sampling on object geometry remains a challenge
- Near-Field Lighting has had some work, remains a challenge
- Applications to lighting design, direct to indirect transfer
- New basis functions and theory
- Newer methods do not require precompute, various GPU tricks
- So far, low-frequency spherical harmonics used in games, allfrequency techniques have had limited applicability