

Lighting and Reflectance

COS 426, Spring 2016 Princeton University

Ray Casting



R2Image *RayCast(R3Scene *scene, int width, int height)

```
R2Image *image = new R2Image(width, height);
for (int i = 0; i < width; i++) {
    for (int j = 0; j < \text{height}; j++) \{
         R3Ray ray = ConstructRayThroughPixel(scene->camera, i, j);
         R3Rgb radiance = ComputeRadiance(scene, &ray);
         image->SetPixel(i, j, radiance);
return image;
```

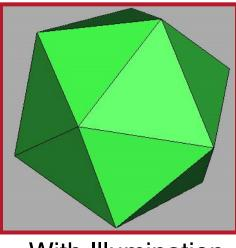
Without Illumination

Ray Casting



R3Rgb ComputeRadiance(R3Scene *scene, R3Ray *ray)

R3Intersection intersection = ComputeIntersection(scene, ray); return ComputeRadiance(scene, ray, intersection);



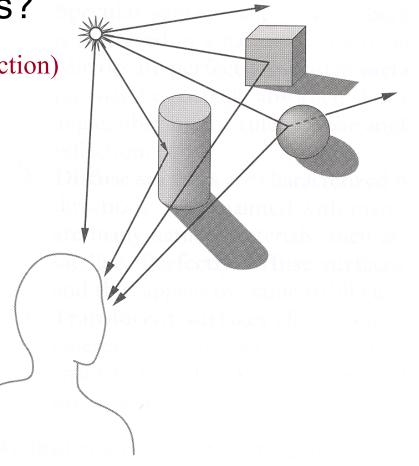
With Illumination

Illumination



 How do we compute radiance for a sample ray once we know what it hits?

ComputeRadiance(scene, ray, intersection)



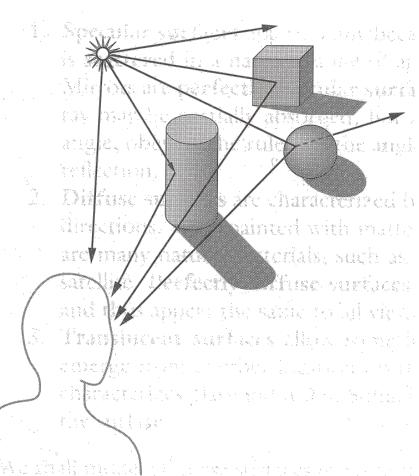
Angel Figure 6.2

Goal



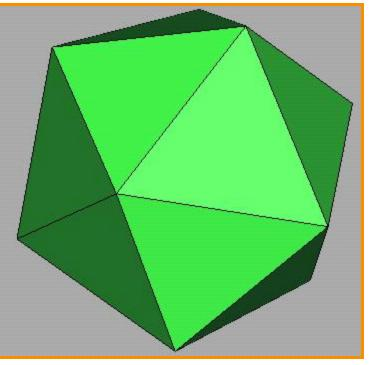
- Must derive computer models for ...
 - Emission at light sources
 - Scattering at surfaces
 - Reception at the camera

- Desirable features …
 - Concise
 - Efficient to compute
 - "Accurate"



Overview

- Direct Illumination
 - Emission at light sources
 - Scattering at surfaces
- Global illumination
 - Shadows
 - Refractions
 - Inter-object reflections



Direct Illumination

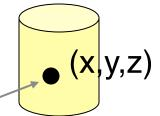


Emission at Light Sources

- I_L(*x,y,z,*θ,φ,λ) ...
 - describes the intensity of energy,

Light

- leaving a light source, ...
- arriving at location(x,y,z), ...
- from direction (θ , ϕ), ...
- $\circ~$ with wavelength λ






Empirical Models




- Ideally measure irradiant energy for "all" situations
 - Too much storage
 - Difficult in practice





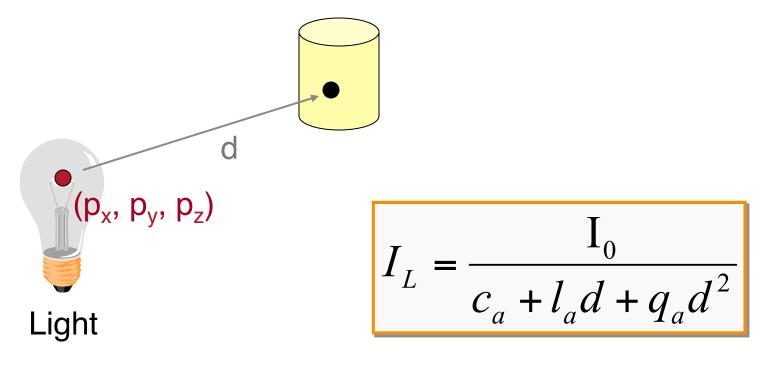
- **OpenGL Light Source Models**
 - Simple mathematical models:
 - Point light
 - Directional light
 - Spot light



Point Light Source



- Models omni-directional point source
 - intensity (I_0) ,
 - \circ position (p_x, p_y, p_z),
 - coefficients (c_a , I_a , q_a) for attenuation with distance (d)



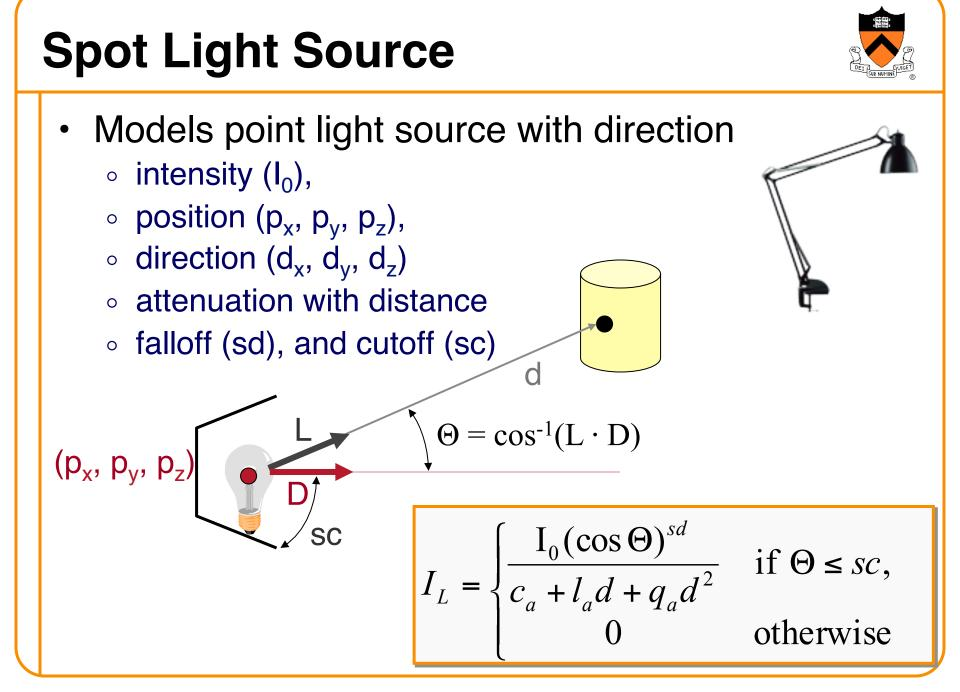
Point Light Source

$$I_L = \frac{I_0}{c_a + l_a d + q_a d^2}$$

- Physically-based: "inverse square law"
 c_a = l_a = 0
- Use c_a and l_a ≠ 0 for non-physical effects
 Better control of the look (artistic)

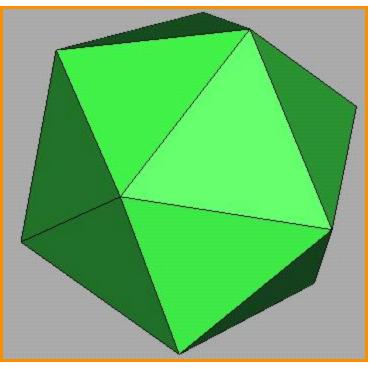
Directional Light Source

- Models point light source at infinity • • intensity (I_0) , • direction (d_x, d_y, d_z) (d_x, d_y, d_z) No attenuation with distance



Overview

- Direct Illumination
 - Emission at light sources
 - Scattering at surfaces
- Global illumination
 - Shadows
 - Refractions
 - Inter-object reflections



Direct Illumination

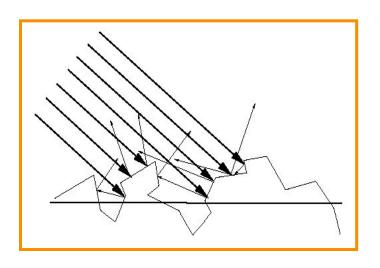


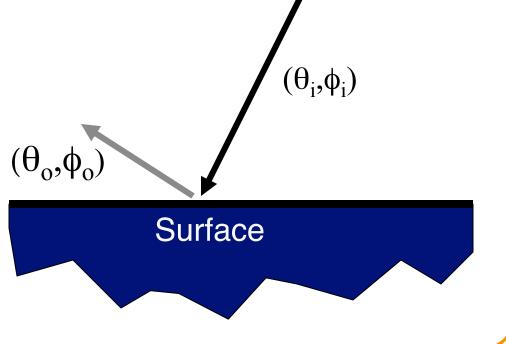
Scattering at Surfaces



Bidirectional Reflectance Distribution Function $f_r(\theta_i, \phi_i, \theta_o, \phi_o, \lambda)$...

- describes the aggregate fraction of incident energy,
- arriving from direction (θ_i, ϕ_i), ...
- leaving in direction $(\theta_o, \phi_o), \dots$
- $\circ~$ with wavelength λ



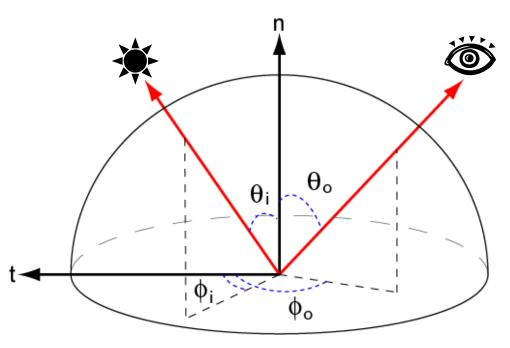


Empirical Models



Ideally measure BRDF for "all" combinations of angles: $\theta_i, \phi_i, \theta_o, \phi_o$

- Difficult in practice
- Too much storage




Parametric Models



Approximate BRDF with simple parametric function that is fast to compute.

- Phong [75]
- Blinn-Phong [77]
- Cook-Torrance [81]
- He et al. [91]
- Ward [92]
- Lafortune et al. [97]
- Ashikhmin et al. [00]
- etc.

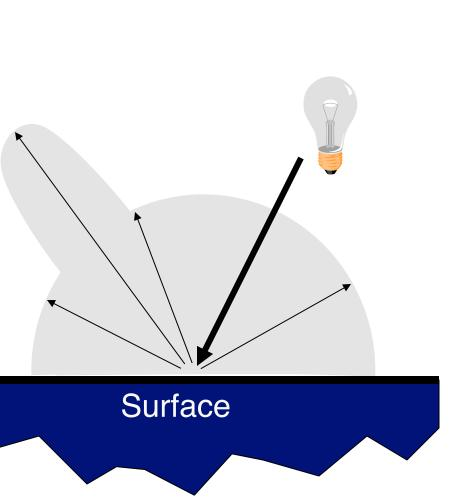


Lafortune [97]



- Simple analytic model:
 - diffuse reflection +
 - specular reflection +
 - emission +
 - "ambient"

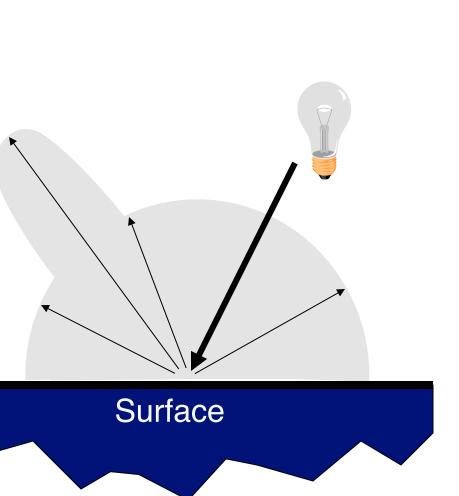
Based on model proposed by Phong





- Simple analytic model:
 - diffuse reflection +
 - specular reflection +
 - emission +
 - "ambient"

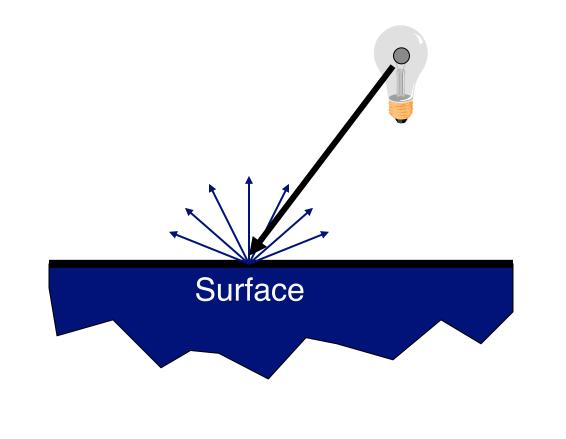
Based on model proposed by Phong





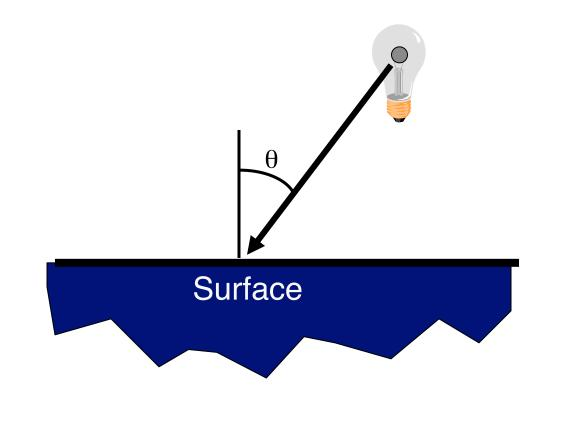


- Assume surface reflects equally in all directions
 - Examples: chalk, clay



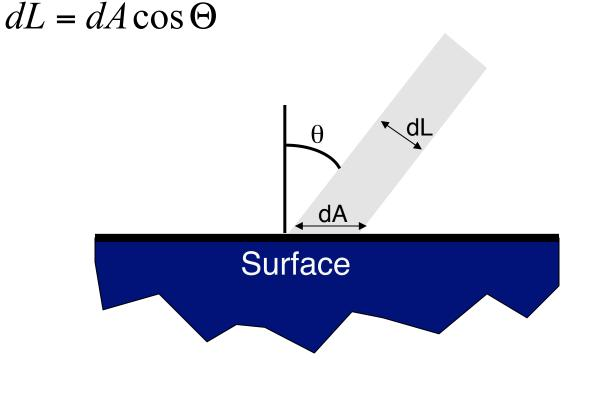


- What is brightness of surface?
 - Depends on angle of incident light

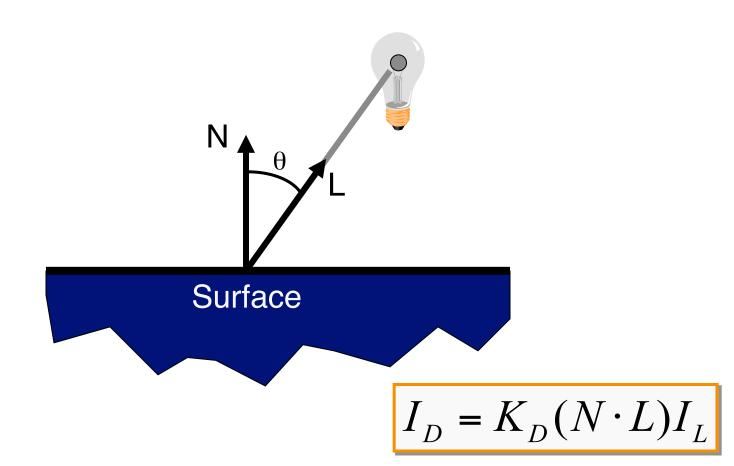




- What is brightness of surface?
 - Depends on angle of incident light

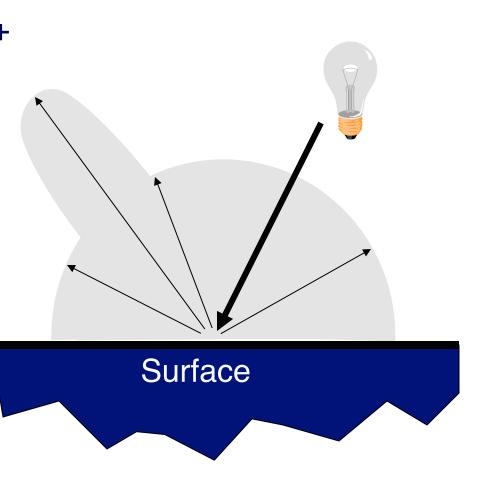


- Lambertian model
 - cosine law (dot product)





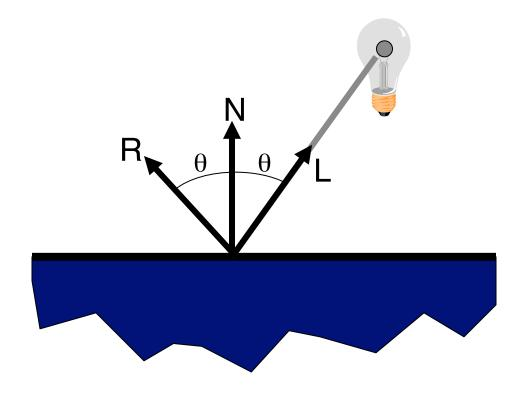
- Simple analytic model:
 - diffuse reflection +
 - specular reflection +
 - emission +
 - "ambient"



Specular Reflection



- Reflection is strongest near mirror angle
 - Examples: mirrors, metals



Specular Reflection

How much light is seen?

Depends on:

• angle of incident light

θ

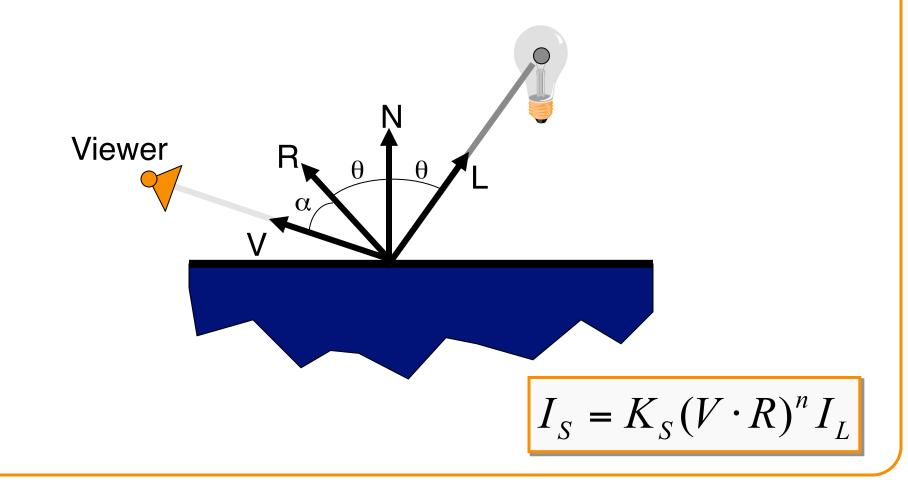
θ

- angle to viewer
 - Viewer

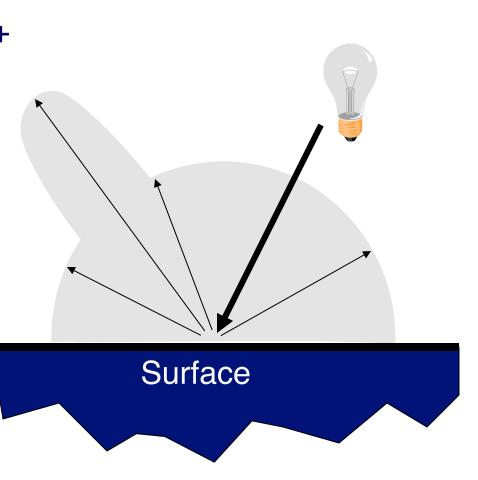
DET LOUR NUMBER

Specular Reflection

- Phong Model
 - $(\cos \alpha)^n$ This is a (vaguely physically-motivated) hack!



- Simple analytic model:
 - diffuse reflection +
 - specular reflection +
 - emission +
 - "ambient"






Emission

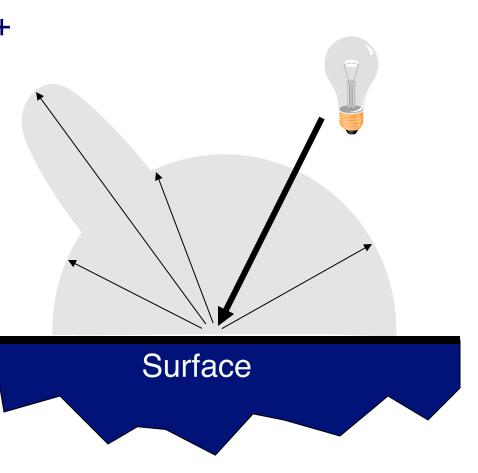


Represents light emanating directly from surface

Note: does not automatically act as light source!
 Does not affect other surfaces in scene!



- Simple analytic model:
 - diffuse reflection +
 - specular reflection +
 - emission +
 - "ambient"





Ambient Term

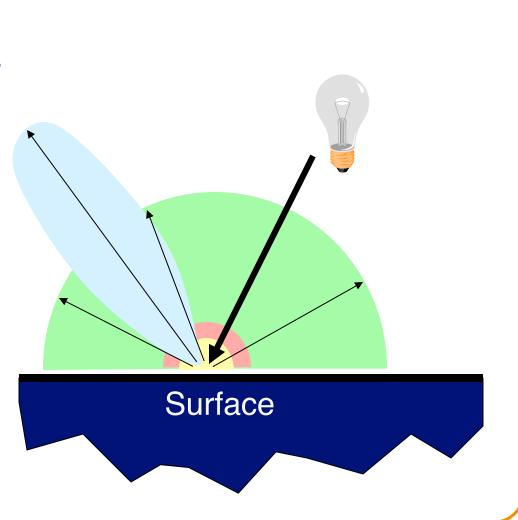


Represents reflection of all indirect illumination

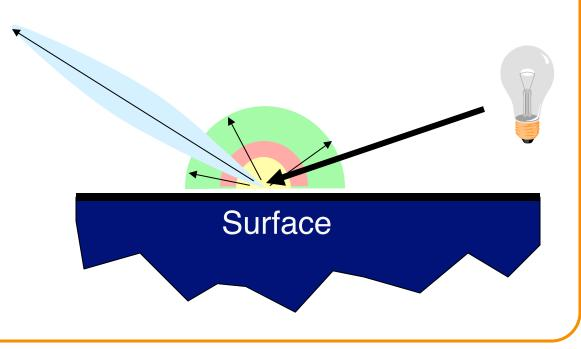


This is a hack (avoids complexity of global illumination)!

- Simple analytic model:
 - diffuse reflection +
 - specular reflection +
 - emission +
 - "ambient"

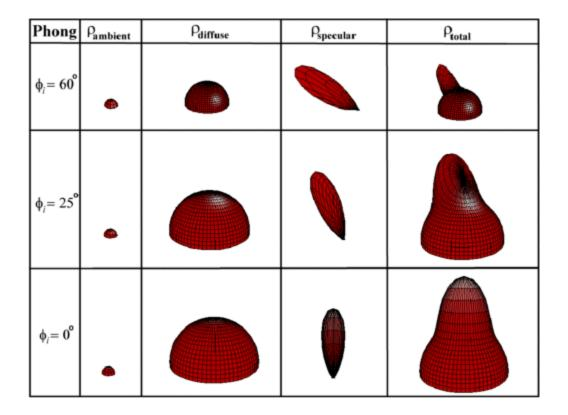


- Simple analytic model:
 - diffuse reflection +
 - specular reflection +
 - emission +
 - "ambient"






Sum diffuse, specular, emission, and ambient



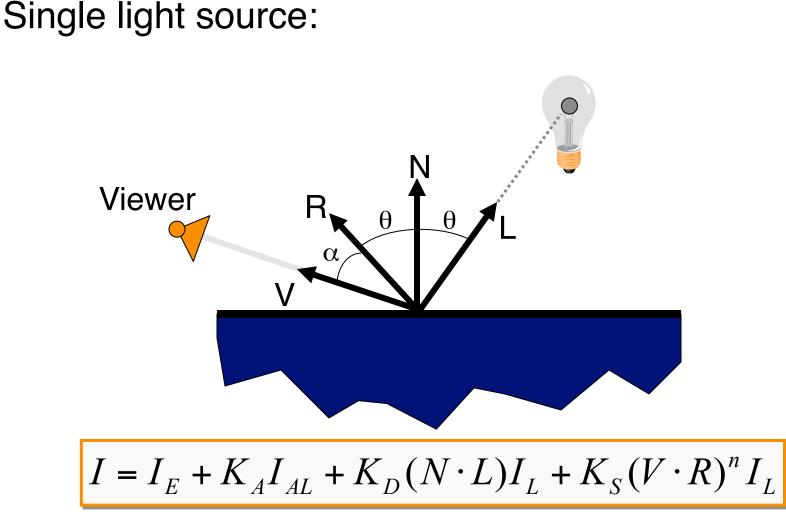
Leonard McMillan, MIT



Good model for plastic surfaces, ...



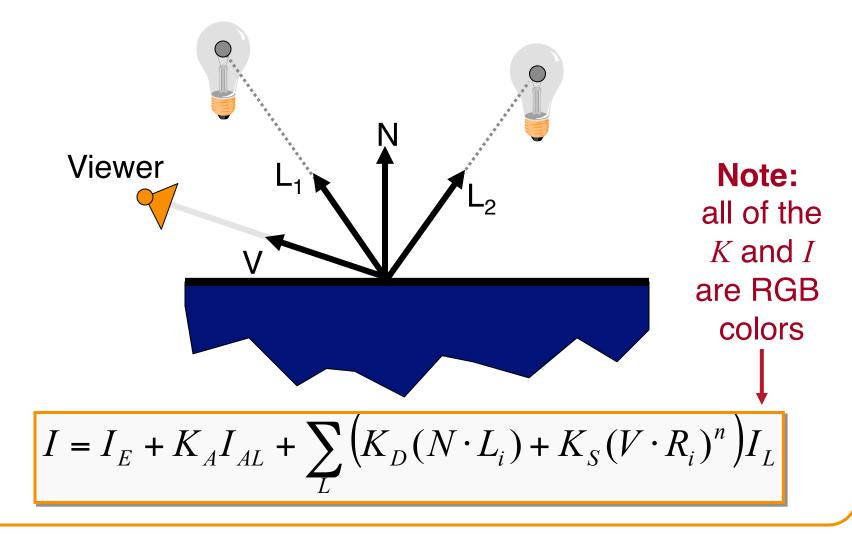
Direct Illumination Calculation







Multiple light sources:





Example from production



This scene had 400 virtual lights (~100 params)



Overview

- Direct Illumination

 Emission at light sources
 Scattering at surfaces
- Global illumination
 - Shadows
 - Transmissions
 - Inter-object reflections



Global Illumination

Global Illumination





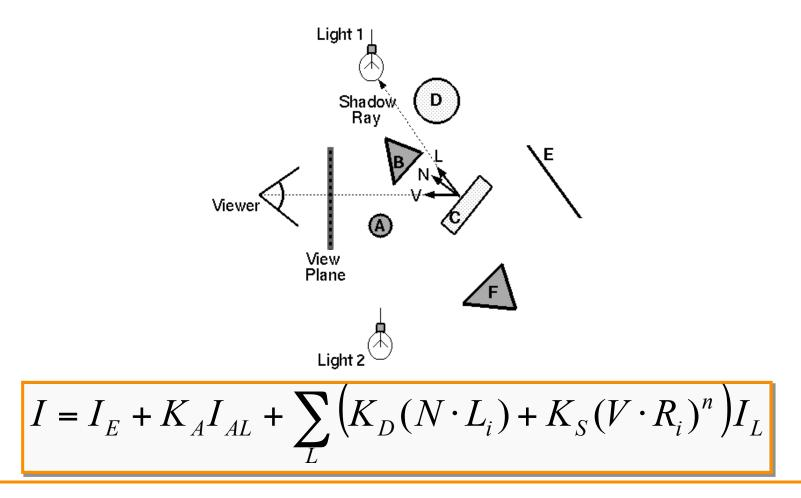
Greg Ward

Ray Casting (last lecture)



Trace primary rays from camera

Direct illumination from unblocked lights only

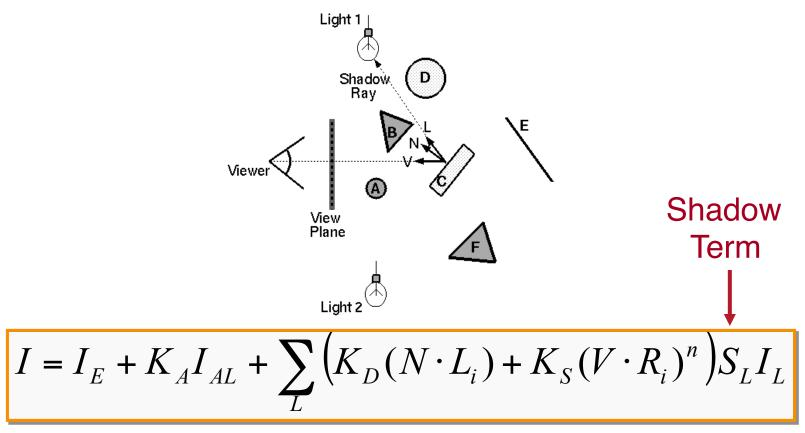


Shadows



Shadow term tells if light sources are blocked

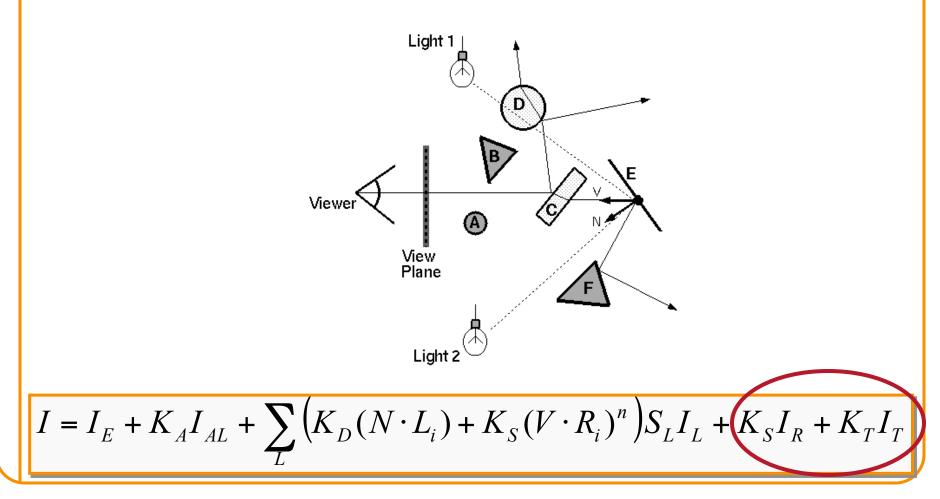
- Cast ray towards each light source
- $S_L = 0$ if ray is blocked, $S_L = 1$ otherwise





Also trace secondary rays from hit surfaces

• Mirror reflection and transparency

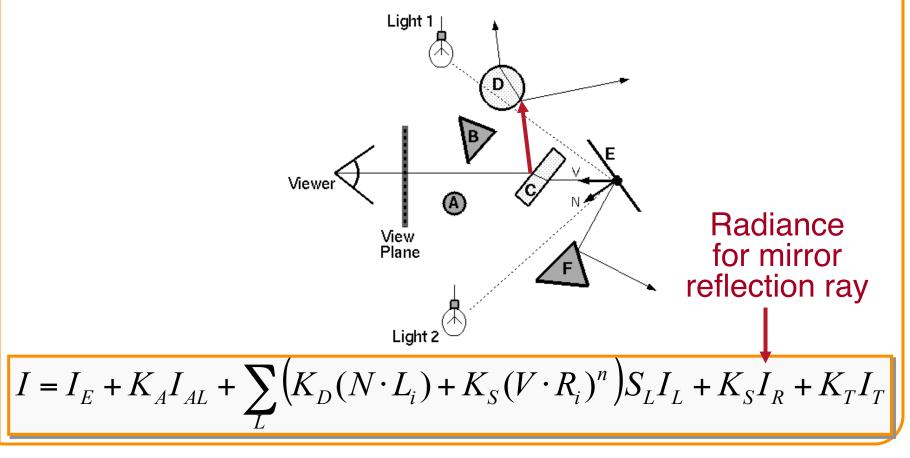


Mirror reflections



Trace secondary ray in mirror direction

 Evaluate radiance along secondary ray and include it into illumination model

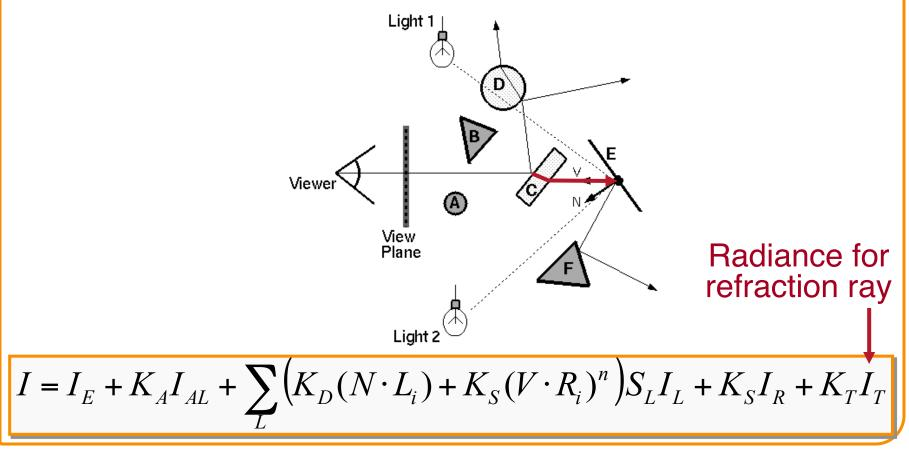


Transparency



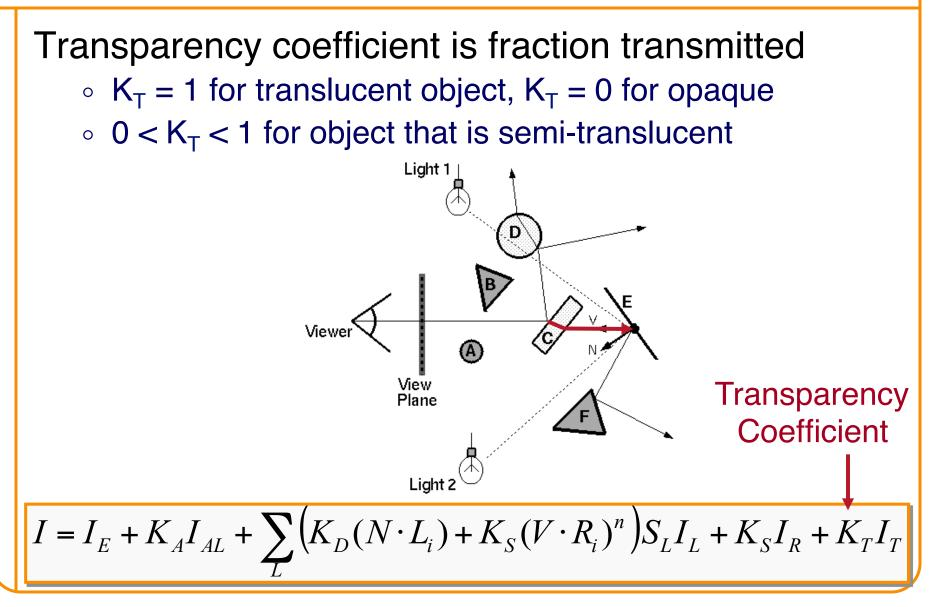
Trace secondary ray in direction of refraction

 Evaluate radiance along secondary ray and include it into illumination model



Transparency



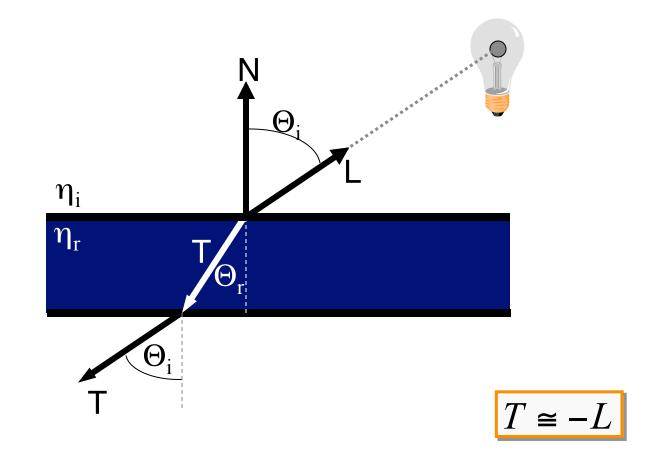


Refractive Transparency



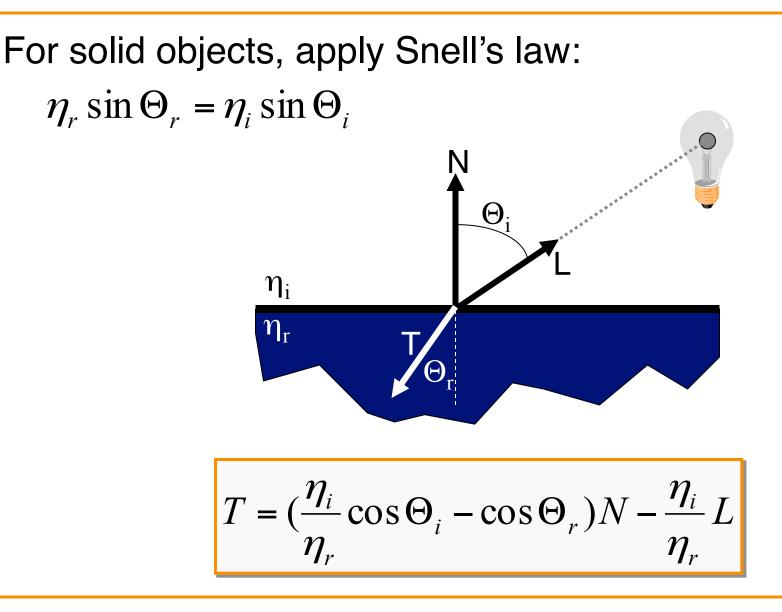
For thin surfaces, can ignore change in direction

• Assume light travels straight through surface



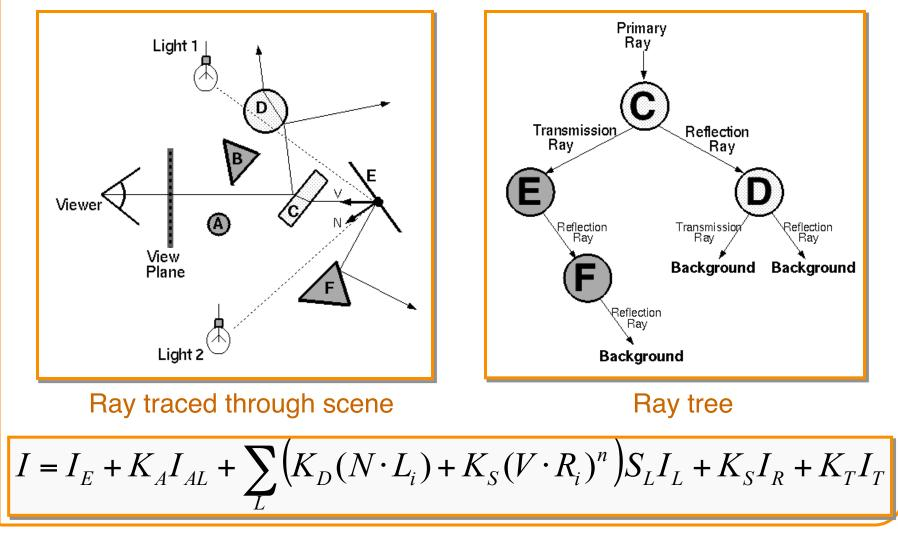
Refractive Tranparency





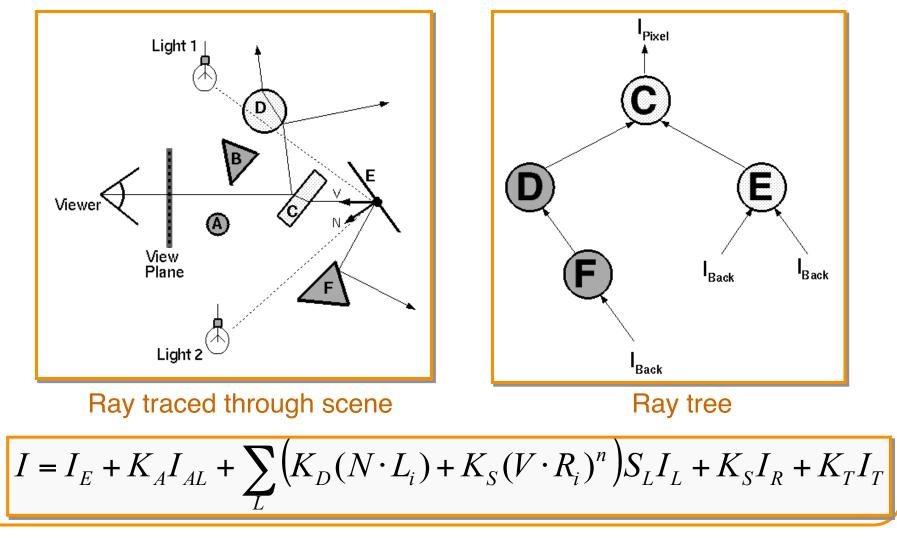


Ray tree represents illumination computation





Ray tree represents illumination computation






ComputeRadiance is called recursively

```
R3Rgb ComputeRadiance(R3Scene *scene, R3Ray *ray, R3Intersection& hit)
```

```
R3Ray specular_ray = SpecularRay(ray, hit);
R3Ray refractive_ray = RefractiveRay(ray, hit);
R3Rgb radiance = Phong(scene, ray, hit) +
Ks * ComputeRadiance(scene, specular_ray) +
Kt * ComputeRadiance(scene, refractive_ray);
return radiance;
```

Example





Turner Whitted, 1980

Summary



- Ray casting (direct Illumination)
 - Usually use simple analytic approximations for light source emission and surface reflectance
- Recursive ray tracing (global illumination)
 - Incorporate shadows, mirror reflections, and pure refractions

All of this is an approximation so that it is practical to compute

More on global illumination after next week!

Illumination Terminology



- Radiant power [flux] (Φ)
 - Rate at which light energy is transmitted (in Watts).
- Radiant Intensity (I)
 - Power radiated onto a unit solid angle in direction (in Watts/sr)
 - » e.g.: energy distribution of a light source (inverse square law)
- Radiance (L)
 - Radiant intensity per unit projected surface area (in Watts/m²sr)
 » e.g.: light carried by a single ray (no inverse square law)
- Irradiance (E)
 - Incident flux density on a locally planar area (in Watts/m²)
 » e.g.: light hitting a surface at a point
- Radiosity (B)
 - Exitant flux density from a locally planar area (in Watts/m²)