

Sampling, Resampling, and Warping

COS 426, Spring 2016 Adam Finkelstein

Image Processing Operations I



- Luminance
 - **Brightness**
 - Contrast.
 - Gamma

 - Color
 - Saturation
 - White balance

- Linear filtering
 - Blur & sharpen
 - Edge detect
 - Convolution
- Histogram equalitations Non-linear filtering
- Black & white hursda
 - Dithering
 - Quantization
 - Ordered dither
 - Floyd-Steinberg

Image Processing Operations II




- Transformation
 - Scale
 - Rotate
 - Warp
- Combining images
 - Composite
 - Morph
 - Comp photo



Thursday



Move pixels of an image



Source image


Warp



Destination image

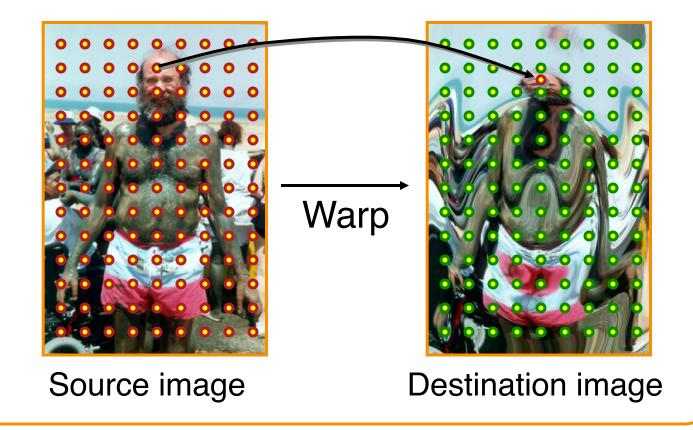


- Issues:
 - 1) Specifying where every pixel goes (mapping)



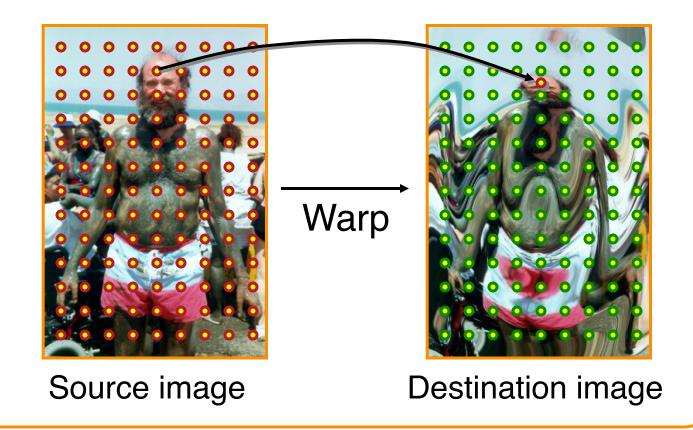


- Issues:
 - 1) Specifying where every pixel goes (mapping)
 - 2) Computing colors at destination pixels (resampling)





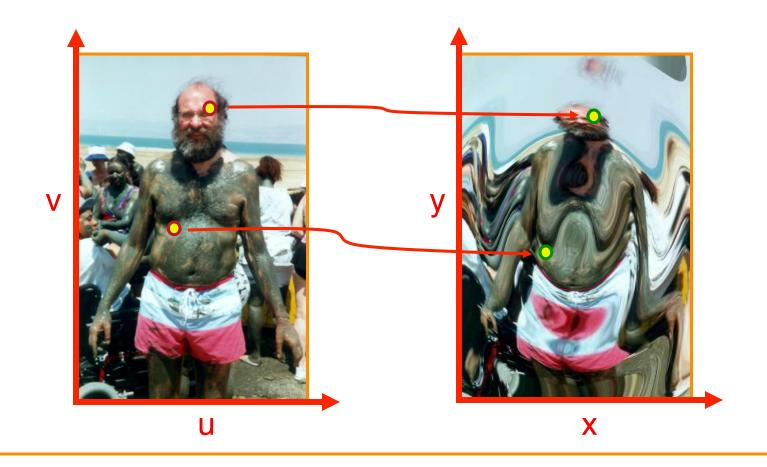
- Issues:
 - 1) Specifying where every pixel goes (mapping)
 - 2) Computing colors at destination pixels (resampling)



Mapping




- Define transformation
 - Describe the destination (x,y) for every source (u,v)




Parametric Mappings



- Scale by factor:
 - ∘ x = factor * u
 - ∘ y = factor * v



Scale 0.8



L


Parametric Mappings



Rotate by Θ degrees:

∘ $x = u\cos\Theta - v\sin\Theta$

∘ $y = usin\Theta + vcos\Theta$



Rotate 30°

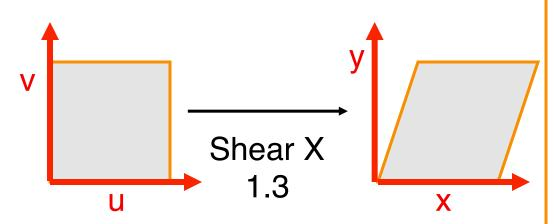


U

Parametric Mappings

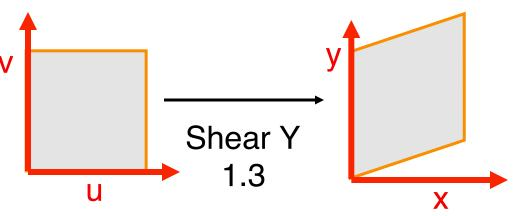


- Shear in X by factor:
 - ∘ x = u + factor * v
 - \circ y = v



- Shear in Y by factor:
 - \circ X = U
 - ∘ y = v + *factor* * u

Non-obvious fact: You can make rotate out of three shears.



Other Parametric Mappings




- Any function of u and v:
 - $\circ x = f_x(u,v)$
 - $\circ \ \ y = f_y(u,v)$



Fish-eye



"Swirl"



"Rain"

COS426 Examples





Aditya Bhaskara



Wei Xiang

More COS426 Examples






Sid Kapur



Michael Oranato



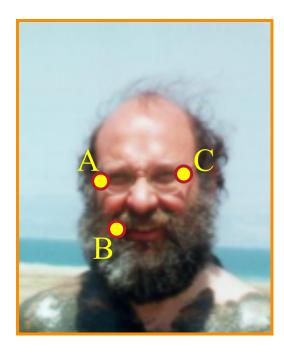
Eirik Bakke

Point Correspondence Mappings




- Mappings implied by correspondences:

 - ∘ B ↔ B'
 - ∘ C ↔ C'




Warp



Line Correspondence Mappings




Beier & Neeley use pairs of lines to specify warps



Discussed in next lecture....



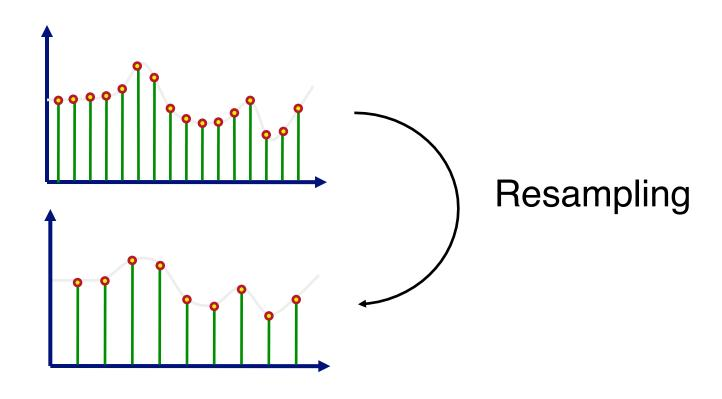
- Issues:
 - 1) Specifying where every pixel goes (mapping)
 - 2) Computing colors at destination pixels (resampling)



Resampling



Simple example: scaling resolution = resampling



Resampling



Example: scaling resolution = resampling







Scaled

Original

Resampling

Naïve resampling can cause visual artifa







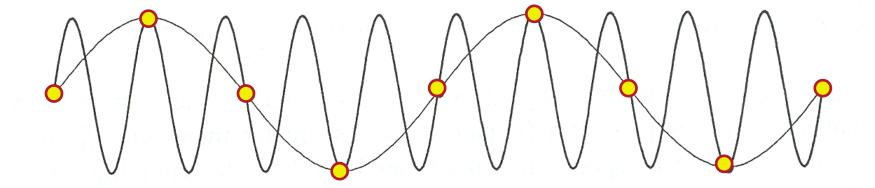


Scaled

What is the Problem?



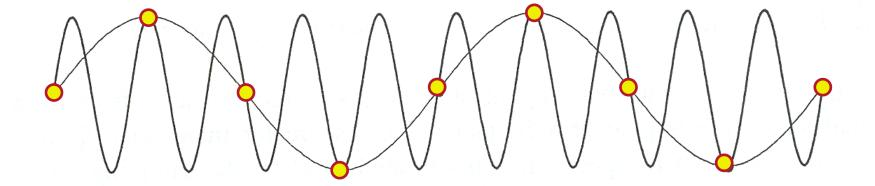
Aliasing



Aliasing

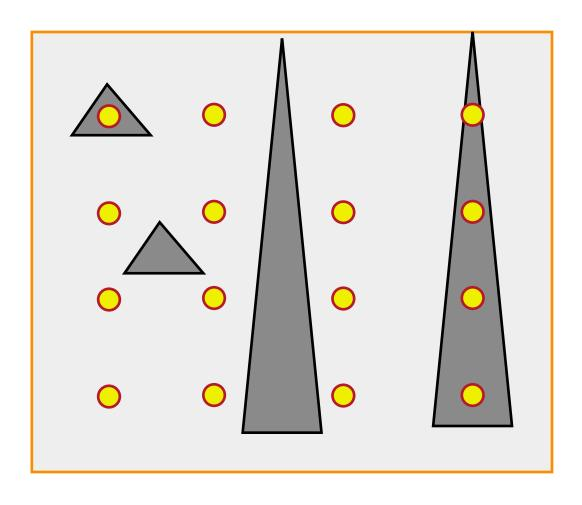


Artifacts due to under-sampling



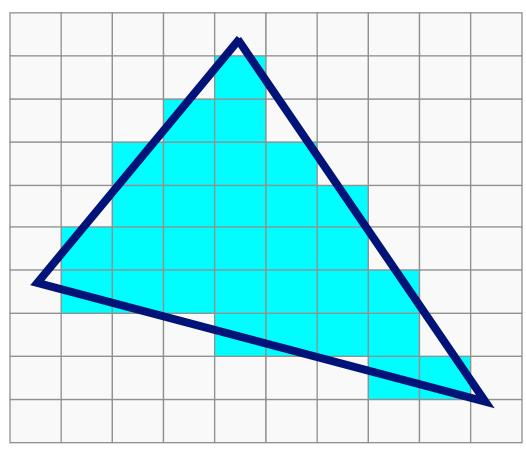
Spatial Aliasing





Spatial Aliasing






"Jaggies"

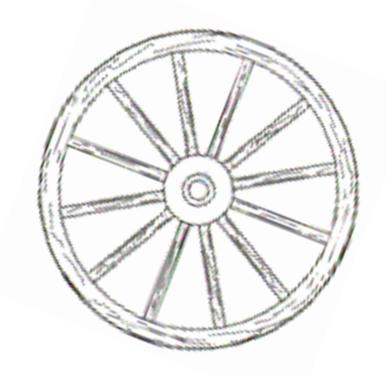


- Strobing
- Flickering



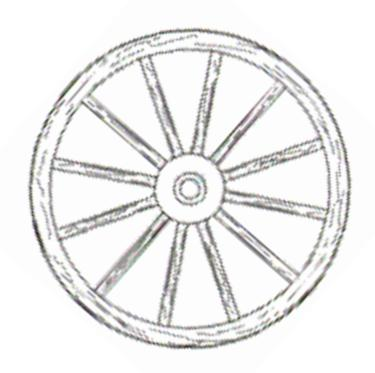


- Strobing
- Flickering



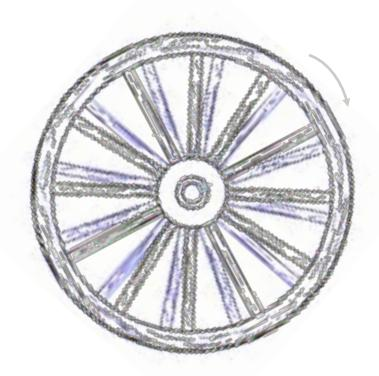


- Strobing
- Flickering






- Strobing
- Flickering

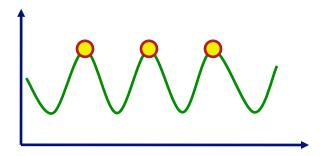


Aliasing



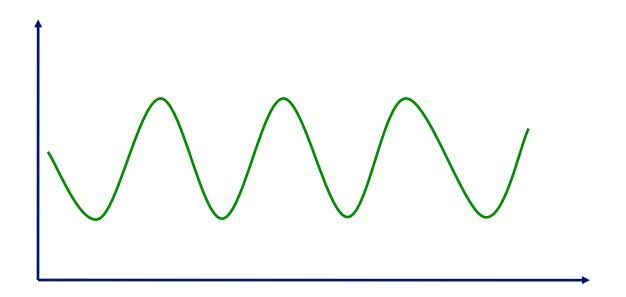
When we under-sample an image, we can create visual artifacts where high frequencies masquerade as low ones





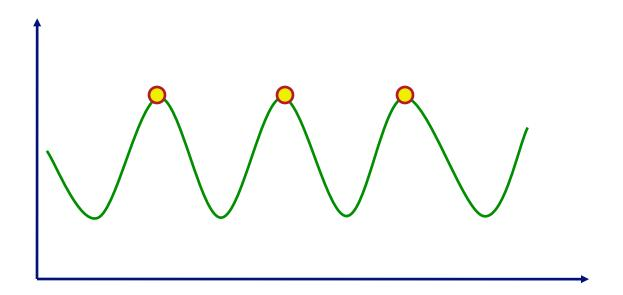


- How many samples are required to represent a given signal without loss of information?
- What signals can be reconstructed without loss for a given sampling rate?



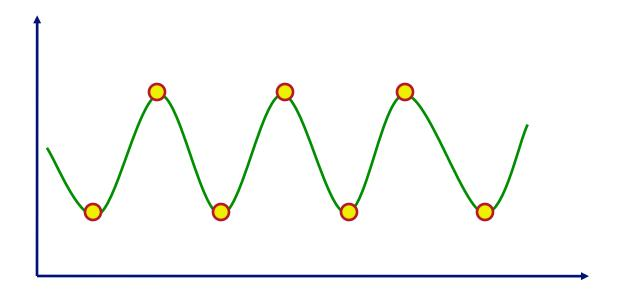


- How many samples are required to represent a given signal without loss of information?
- What signals can be reconstructed without loss for a given sampling rate?



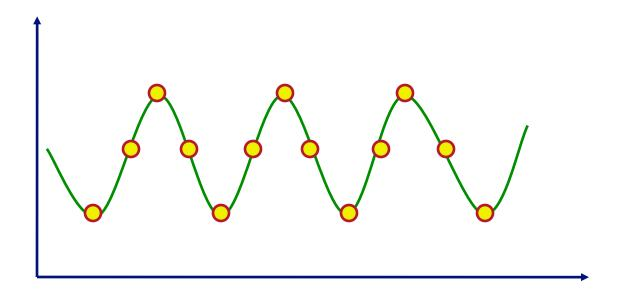


- How many samples are required to represent a given signal without loss of information?
- What signals can be reconstructed without loss for a given sampling rate?



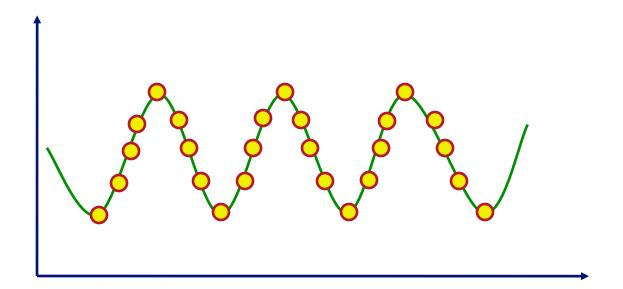


- How many samples are required to represent a given signal without loss of information?
- What signals can be reconstructed without loss for a given sampling rate?





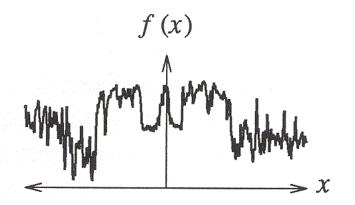
- How many samples are required to represent a given signal without loss of information?
- What signals can be reconstructed without loss for a given sampling rate?



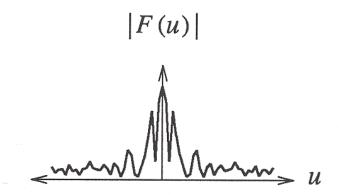
Spectral Analysis



- Spatial domain:
 - Function: f(x)
 - Filtering: convolution



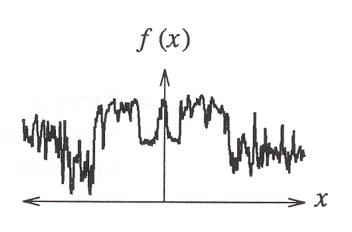
- Frequency domain:
- o Function: F(u)
- o Filtering: multiplication

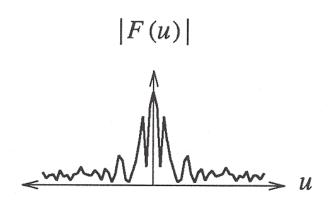


Any signal can be written as a sum of periodic functions.

Fourier Transform







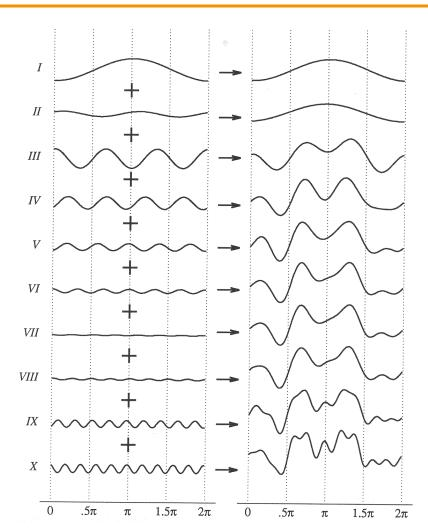


Figure 2.6 Wolberg

Fourier Transform



Fourier transform:

$$F(u) = \int_{-\infty}^{\infty} f(x)e^{-i2\pi xu} dx$$

Inverse Fourier transform:

$$f(x) = \int_{-\infty}^{\infty} F(u)e^{+i2\pi ux}du$$

Sampling Theorem



- A signal can be reconstructed from its samples, iff the original signal has no content
 ≥1/2 the sampling frequency - Shannon
- The minimum sampling rate for a "bandlimited" function is called the "Nyquist rate"

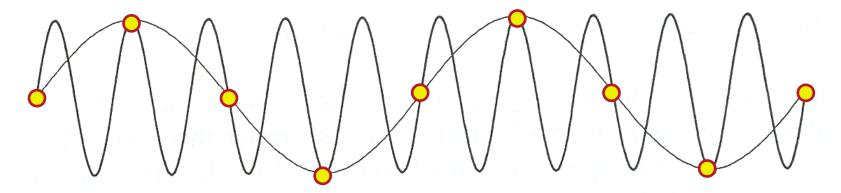
A signal is bandlimited if its highest frequency is bounded. The frequency is called the bandwidth.

Sampling Theorem



A signal can be reconstructed from its samples, iff the original signal has no content
 ≥1/2 the sampling frequency - Shannon

Aliasing will occur if the signal is under-sampled



Under-sampling

Figure 14.17 FvDFH

Sampling and Reconstruction



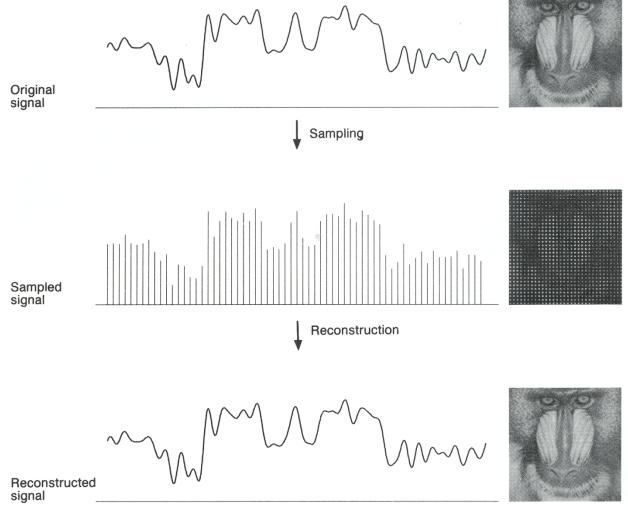
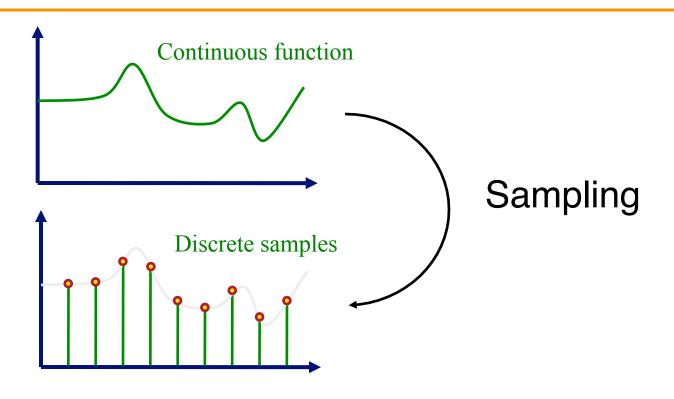


Figure 19.9 FvDFH

Sampling and Reconstruction





Sampling and Reconstruction



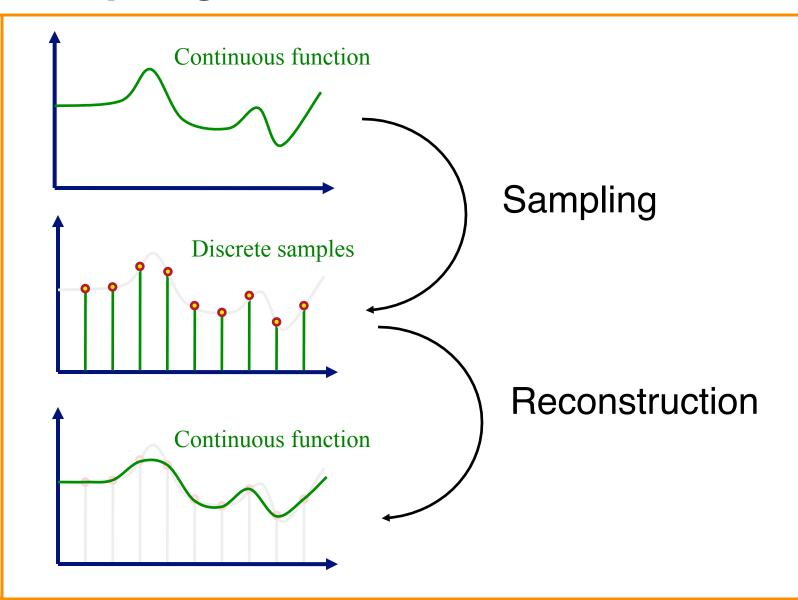



Image Processing



OK ... but how does that affect image processing?



Source image

Warp



Destination image

Image Processing



Image processing often requires resampling

> Must band-limit before resampling to avoid aliasing

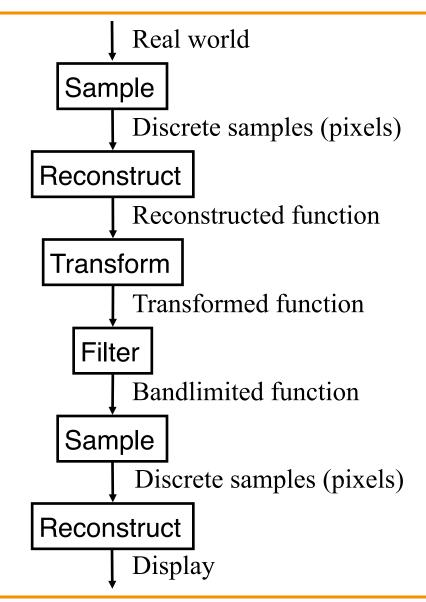


Original image

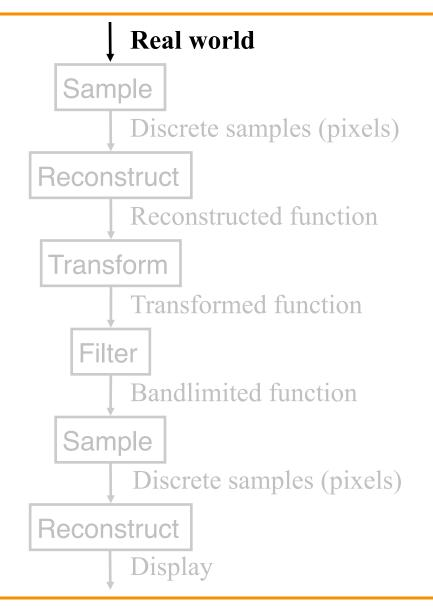


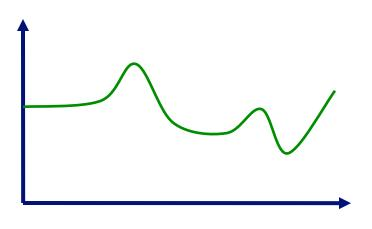
1/4 resolution





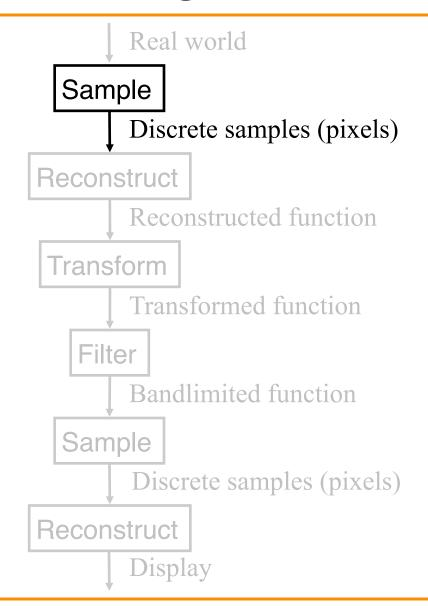


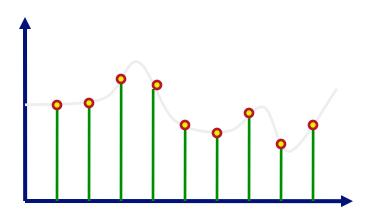




Continuous Function

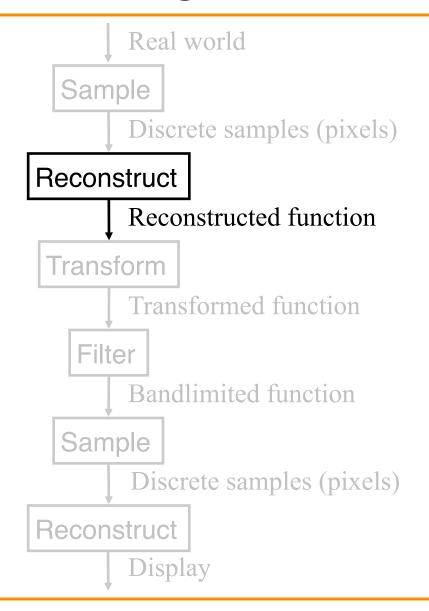


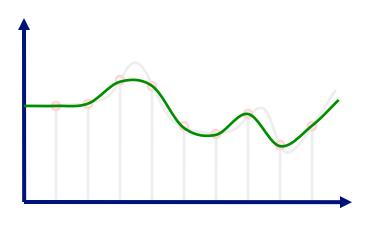




Discrete Samples

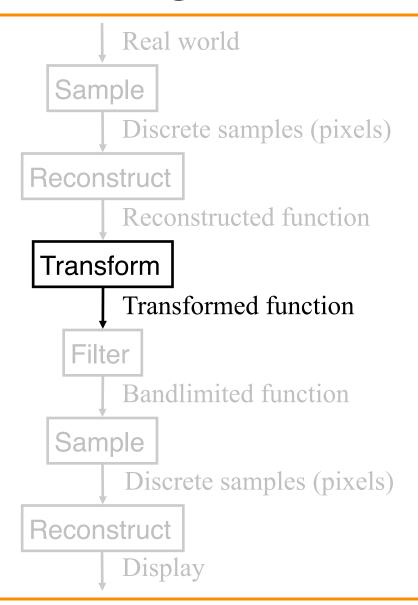







Reconstructed Function

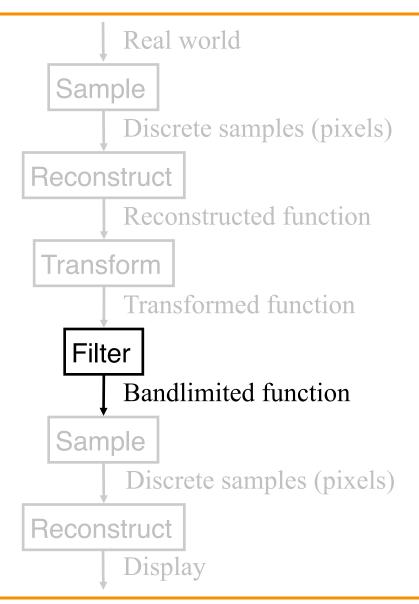







Transformed Function

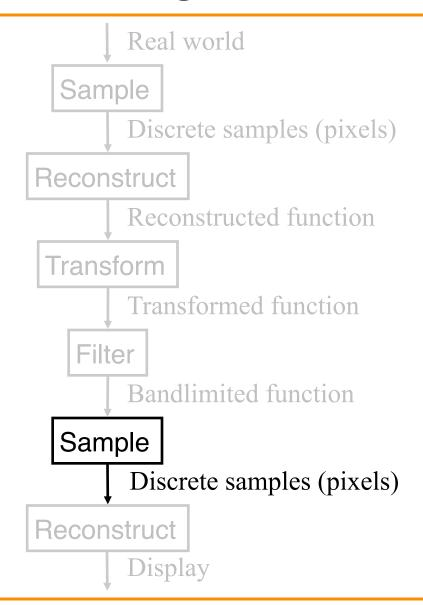


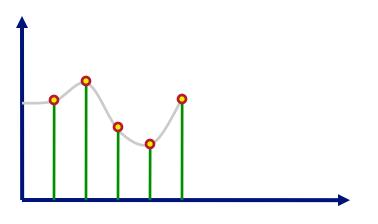




Bandlimited Function

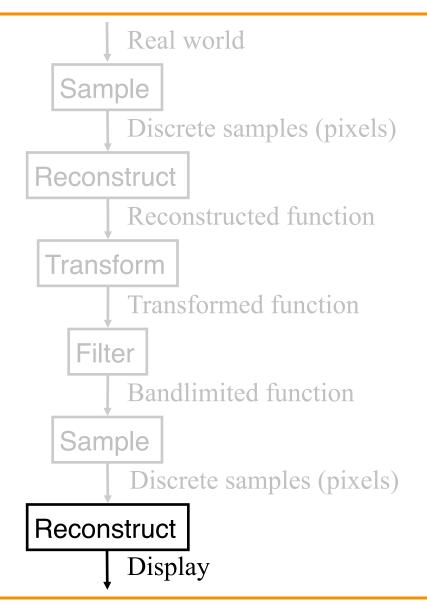


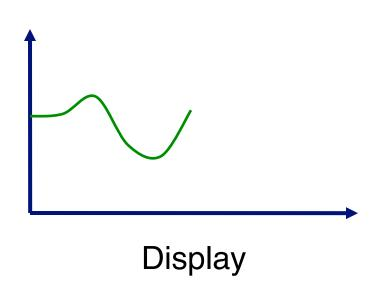




Discrete samples



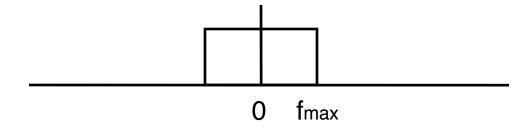




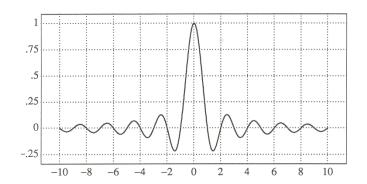
Ideal Bandlimiting Filter



Frequency domain



Spatial domain



$$Sinc(x) = \frac{\sin \pi x}{\pi x}$$

Figure 4.5 Wolberg

Practical Image Processing



- Finite low-pass filters
 - Point sampling (bad)
 - Box filter
 - Triangle filter
 - Gaussian filter

Sample Discrete samples (pixels) Reconstruct Filter Reconstructed function Transform _ow-Pass Transformed function Filter Bandlimited function Sample Discrete samples (pixels)

Reconstruct

Display

Real world

Practical Image Processing



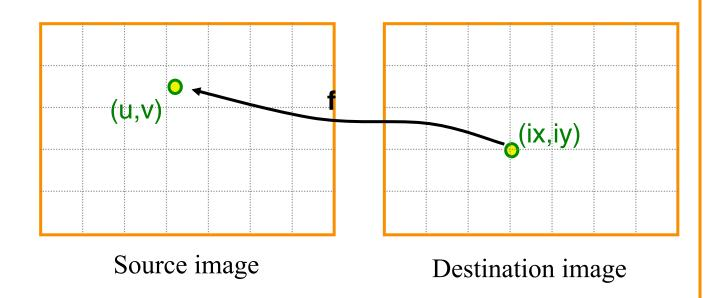
Reverse mapping:

```
Warp(src, dst) {
  for (int ix = 0; ix < xmax; ix++) {
    for (int iy = 0; iy < ymax; iy++) {
       float w \approx 1 / scale(ix, iy);
       float u = f_x^{-1}(ix, iy);
       float v = f_v^{-1}(ix, iy);
       dst(ix,iy) = Resample(src,u,v,k,w);
                                              (ix,iy)
                 Source image
                                        Destination image
```

Resampling



 Compute value of 2D function at arbitrary location from given set of samples

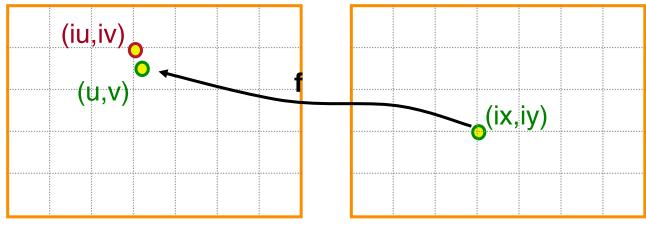


Point Sampling



Possible (poor) resampling implementation:

```
float Resample(src, u, v, k, w) {
  int iu = round(u);
  int iv = round(v);
  return src(iu,iv);
}
```



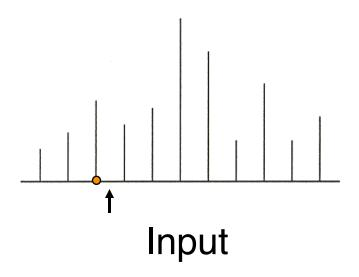
Source image

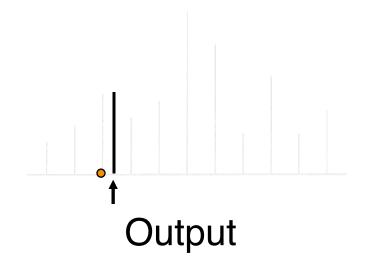
Destination image

Point Sampling



Use nearest sample





Point Sampling







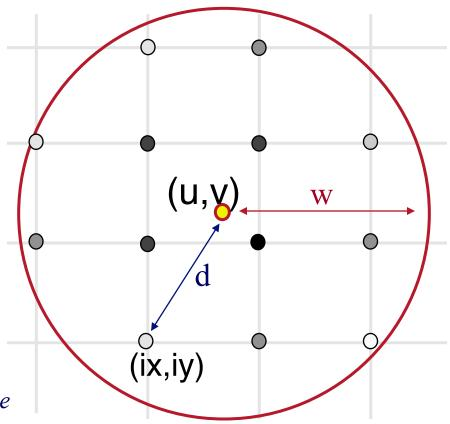
Point Sampled: Aliasing!

Correctly Bandlimited

Resampling with Low-Pass Filter



 Output is weighted average of input samples, where weights are normalized values of filter (k)



k(ix,iy) represented by gray value

Resampling with Low-Pass Filter



Possible implementation:

```
float Resample(src, u, v, k, w)
  float dst = 0;
  float ksum = 0;
  int ulo = u - w; etc.
  for (int iu = ulo; iu < uhi; iu++) {
    for (int iv = vlo; iv < vhi; iv++) {
      dst += k(u,v,iu,iv,w) * src(u,v)
      ksum += k(u,v,iu,iv,w);
  return dst / ksum;
                                             (ix,iy)
```

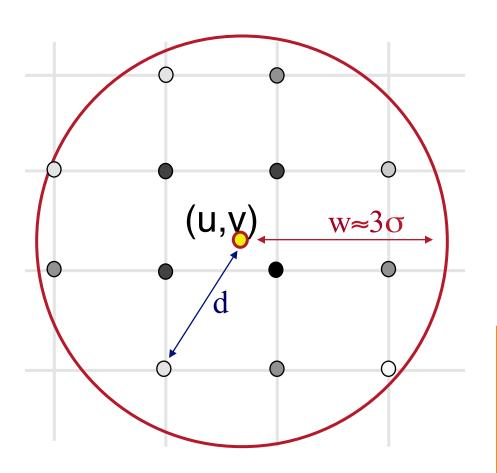
Source image

Destination image

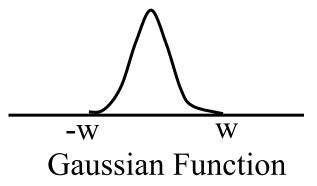
Resampling with Gaussian Filter



Kernel is Gaussian function



$$G(d,\sigma) = e^{-d^2/(2\sigma^2)}$$

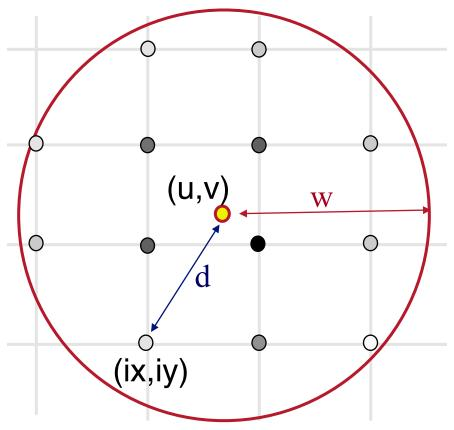


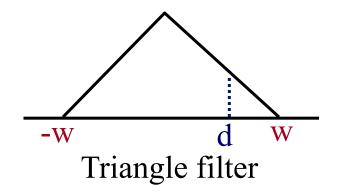
- Drops off quickly, but never gets to exactly 0
- In practice: compute out to $w \sim 2.5\sigma$ or 3σ

Resampling with Triangle Filter



For isotropic Triangle filter,
 k(ix,iy) is function of d and w






$$k(i,j)=\max(1-d/w, 0)$$

Filter Width = 2

Sampling Method Comparison




- Trade-offs
 - Aliasing versus blurring
 - Computation speed



Point



Triangle

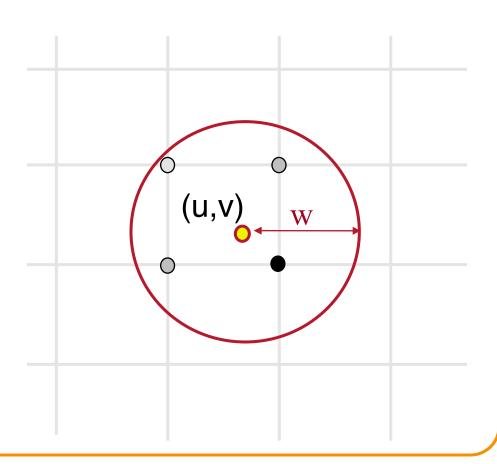


Gaussian



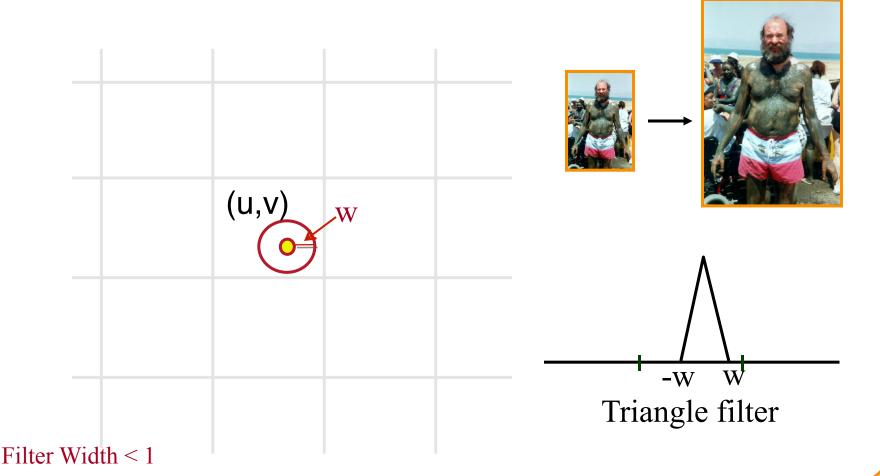
 Filter width chosen based on scale factor of map

Filter must be wide enough to avoid aliasing



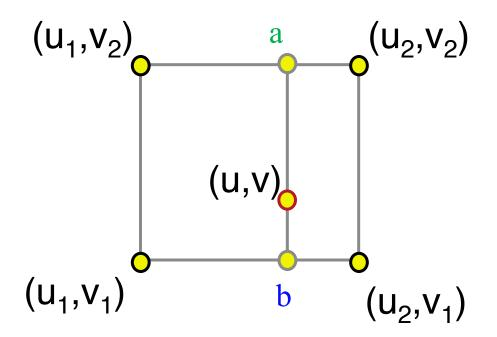


What if width (w) is smaller than sample spacing For example, when scaling an image larger.





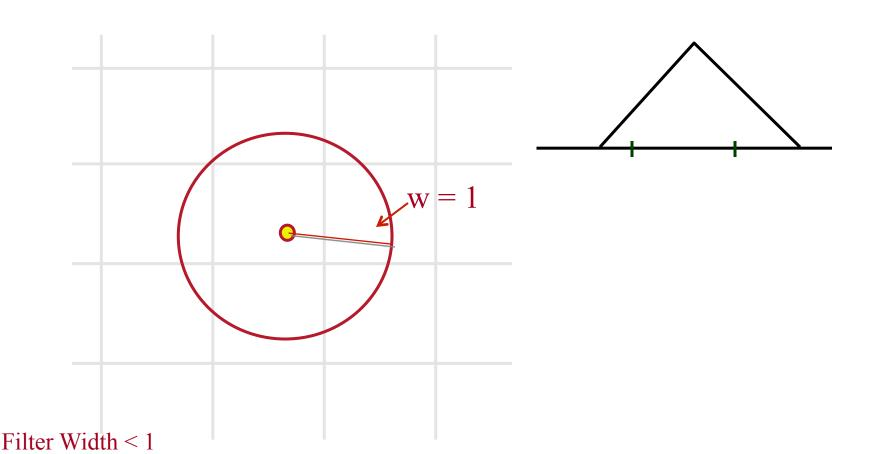
- Alternative 1: Bilinear interpolation of closest pixels
 - a = linear interpolation of src(u₁, v₂) and src(u₂, v₂)
 - b = linear interpolation of $src(u_1, v_1)$ and $src(u_2, v_1)$
 - dst(x,y) = linear interpolation of "a" and "b"



Filter Width < 1



Alternative 2: force width to be at least 1





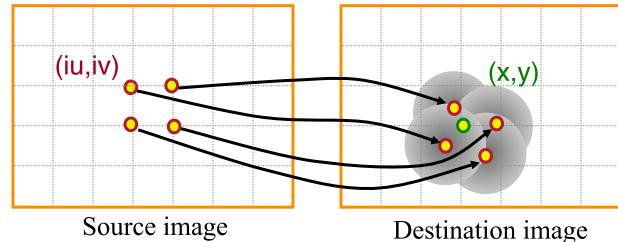
Forward mapping:

```
Warp(src, dst) {
  for (int iu = 0; iu < umax; iu++) {
    for (int iv = 0; iv < vmax; iv++) {
       float x = f_x(iu,iv);
      float y = f_v(iu,iv);
       float w \approx 1 / scale(x, y);
      Splat(src(iu,iv),x,y,k,w);
               (iu,iv)
                                             (x,y)
                 Source image
                                       Destination image
```



Forward mapping:

```
Warp(src, dst) {
  for (int iu = 0; iu < umax; iu++) {
    for (int iv = 0; iv < vmax; iv++) {
      float x = f_x(iu,iv);
      float y = f_v(iu,iv);
      float w \approx 1 / scale(x, y);
      Splat(src(iu,iv),x,y,k,w);
              (iu,iv)
```

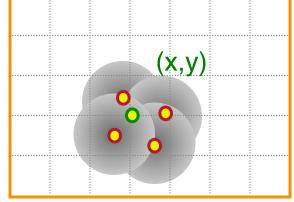




Forward mapping:

```
for (int iu = 0; iu < umax; iu++) {
   for (int iv = 0; iv < vmax; iv++) {
     float x = f<sub>x</sub>(iu,iv);
     float y = f<sub>y</sub>(iu,iv);
     float w ≈ 1 / scale(x, y);
     for (int ix = xlo; ix <= xhi; ix++) {
        for (int iy = ylo; iy <= yhi; iy++) {
            dst(ix,iy) += k(x,y,ix,iy,w) * src(iu,iv);
        }
     }
}</pre>
```

Problem?



Destination image



Forward mapping:

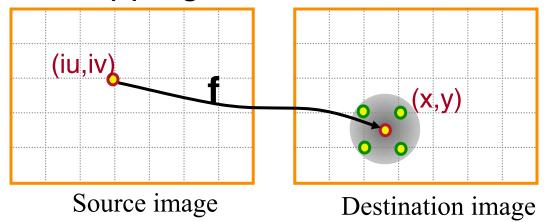
```
for (int iu = 0; iu < umax; iu++) {
  for (int iv = 0; iv < vmax; iv++) {
    float x = f_x(iu,iv);
    float y = f_v(iu,iv);
    float w \approx 1 / scale(x, y);
    for (int ix = xlo; ix \le xhi; ix++) {
      for (int iy = ylo; iy \le yhi; iy++) {
        dst(ix,iy) += k(x,y,ix,iy,w) * src(iu,iv);
        ksum(ix,iy) += k(x,y,ix,iy,w);
                                          (x,y)
for (ix = 0; ix < xmax; ix++)
  for (iy = 0; iy < ymax; iy++)
    dst(ix,iy) /= ksum(ix,iy)
```

Destination image

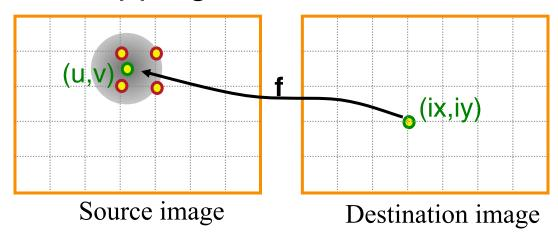
Forward vs. Reverse Mapping?



Forward mapping



Reverse mapping



Forward vs. Reverse Mapping



- Tradeoffs:
 - Forward mapping:
 - Requires separate buffer to store weights
 - Reverse mapping:
 - Requires inverse of mapping function, random access to original image

Reverse mapping is usually preferable

Putting it All Together



Possible implementation of image blur:

```
Blur(src, dst, sigma) {
    w ≈ 3*sigma;
    for (int ix = 0; ix < xmax; ix++) {
        for (int iy = 0; iy < ymax; iy++) {
            float u = ix;
            float v = iy;
            dst(ix,iy) = Resample(src,u,v,k,w);
        }
}</pre>
```







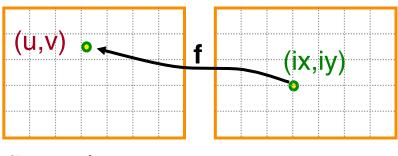


Putting it All Together



Possible implementation of image scale:

```
Scale(src, dst, sx, sy) {
    w ≈ max(1/sx,1/sy);
    for (int ix = 0; ix < xmax; ix++) {
        for (int iy = 0; iy < ymax; iy++) {
            float u = ix / sx;
            float v = iy / sy;
            dst(ix,iy) = Resample(src,u,v,k,w);
        }
    }
}</pre>
```



Source image

Destination image

Putting it All Together



Possible implementation of image rotation:

```
Rotate(src, dst, \Theta) {
  w ≈
  for (int ix = 0; ix < xmax; ix++) {
    for (int iy = 0; iy < ymax; iy++) {
      float u = ix*cos(-\Theta) - iy*sin(-\Theta);
      float v = ix*sin(-\Theta) + iy*cos(-\Theta);
      dst(ix,iy) = Resample(src,u,v,k,w);
                            Rotate
```

Summary



- Mapping
 - Parametric
 - Correspondences
- Sampling, reconstruction, resampling
 - Frequency analysis of signal content
 - Filter to avoid aliasing
 - Reduce visual artifacts due to aliasing
 - » Blurring is better than aliasing
- Image processing
 - Forward vs. reverse mapping