# UNBOUNDED HARDWARE IS EQUIVALENT TO DETERMINISTIC TURING MACHINES\*

## Bernard CHAZELLE and Louis MONIER

Department of Computer Science, Carnegie-Mellon University, Pittsburgh, PA 15213, U.S.A.

Abstract. The purpose of this paper is to investigate models of computation from a realistic viewpoint. We introduce the concept of physical computation as opposed to functional computation, and by referring to the laws of physics we study the basic criteria which a model of computation must meet in order to be realistic. With this formal apparatus, we define a very general, realistic model of planar, digital circuits, which allows for full parallelism. This model is especially well suited to describe systolic architectures. Actually, the assumption of planarity serves only practical purposes, and can be removed without altering our main results. We compare the complexity classes in this parallel model with those associated with sequential models such as the Deterministic Turing Machine (DTM) model. Our main result is that both models are space and time equivalent in the polynomial class. In particular, any circuit can be simulated in polynomial time on a DTM. One consequence is that unbounded hardware does not make NP-hardness tractable. We also address the issue of area-time tradeoffs and show that the area of a circuit can always be bounded by a polynomial function of the sequential time.

#### 1. Introducties:

Among the various models which have been defined to describe the behavior of digital computing devices, Turing machines and RAMs (Aho et al. [1]) are the most commonly used, and stand out as best illustrating the essentially functional nature of these models. By this statement, we mean that the main assumptions in these models are based on the mathematical rather than physical nature of the computations. Informally these models are said to be sequential if the number of bits processed at each step is bounded by a constant.

With the advent of VLSI technology, other models have been introduced, which exploit the possibility of unbounded parallelism while trying to remain realistic. Previous work has led to computational schemes which fare significantly better than the corresponding sequential methods. For example, schemes have been proposed to perform complex operations in logarithmic time (Bentley [2], Brent and Kung [3], Preparata and Vuillemin [7], Thompson [9]) or even to solve NP-complete problems in polynomial time (Mead and Conway [6]). Although we still believe that these circuits can be efficient for very small problems, we can show that they fail to have the expected asymptotic complexity, for the underlying models

<sup>\*</sup> This research was supported in part by the Defense Advanced Research Project Agency under contract F33615-78-C-1551, monitored by the Air Force Office of Scientific Research.

contradict basic laws of physics by making the dubious assumption that the transmission of information is instantaneous.

To remedy these flaws, a very general model of circuit has been recently proposed (Chazelle and Monier [5]), which tries to incorporate fundamental physical constraints. In this paper we will give an equivalent formulation of this model in a form suitable for simulation purposes. We will use this canonical description to simulate any computing circuit on a Deterministic Turing Machine (DTM), from which we will prove the relation

Parallel Polynomial Time (Space) = Sequential Polynomial Time (Space).

One consequence of this equivalence is the dismissal of any scheme aimed at cracking NP-hard problems with use of high parallelism (Mead and Conway [6]). The physical nature of a realistic model also leads to take a new approach to the question of area-time tradeoffs. We will show that a circuit used to solve a problem can always be assumed to have an area bounded by a polynomial in the sequential time required to solve this problem: a circuit too large cannot be used effectively. Thus all area-time tradeoffs are only valid for a limited range and, more practically, increasing parallelism does not systematically help.

## 2. Parallel vs. sequential models

The general model of physical computation which we will consider has been described in previous work (Chazelle and Monier [5]). We recall that it is a model for planar, digital computing devices, and that it is merely a refinement of former models (Brent and Kung [4], Savage [8], Thompson [10], Vuillemin [11]). This model, called *iterative*, adds the following important assumption: the propagation speed of information is bounded by a constant. We briefly sketch the main characteristics of the model.

- The information is *digital* (binary) and encoded by the value of a physical parameter at specified times and locations.
- A circuit computes a boolean function  $(y_1, \ldots, y_m) = F(x_1, \ldots, x_n)$ . The size of a problem is the total number of input and output bits. Note that if inputs are duplicated, the size must reflect the duplications.
- A circuit is a planar layout of a directed graph, where the nodes are finite-state-automata (FSA) and the edges are wires. The inputs and outputs of the FSAs are boolean values stored at the endpoints of the wires, and we can assume long wires to be decomposed into unit-length segments connected by nodes computing the identity function. This allows us to associate each wire with exactly one variable, and thus assume that it has unit bandwidth.
- Communicating information with the outside of the circuit takes place at special nodes called I/O ports and located on the boundary of the circuit.

- Both the area A and the time of computation T have quantized units, usually denoted by  $\lambda$  and  $\tau$ . A node performs an operation in at least unit time  $\tau$ , and it has an area at least  $\lambda^2$ . Similarly, wires have width at least  $\lambda$ , and they transmit information at bounded speed.

The iterative model described above is a physical parallel model, since an arbitrary number of bits is processed at any instant. We notice its similarity with a cellular automaton, except for the I/O conventions, and we believe that this model is suited to describe any planar, digital, physical machine. From now on, we will refer to it as a 'circuit model'. We may observe that this model is remarkably suited for the so-called systolic circuits, since they use only local communications.

On the other side of the spectrum, functional models like Random Access Machine or Deterministic Turing Machine are said to be sequential, since the number of bits modified at any time is always bounded by a constant. Simulation between sequential machines has been well-studied, and we wish now to extend this work to physical parallel models, i.e., compare the complexity of problems in a sequential and parallel model.

## 3. Simulating parallel and sequential machines

We begin by showing how to simulate a circuit on a DTM. Our main result can be stated as follows.

**Theorem 1.** Any circuit solving a problem of size N in time T and area A can be simulated on a two-dimensional Turing machine in sequential time  $T_s = O(NT^3)$ , using the same area.

**Proof.** The crux of the argument relies on the bounded propagation speed of information. At any time T after the beginning of the computation, consider the number A(T) of active nodes, i.e., nodes whose state may have been possibly altered since the start. The convention adopted in regard to the actual size of a problem implies that at time T = 0, A(T) = O(N). Since on the other hand, over a period of time T, the information diffusing from the input ports can cover an area at most  $O(NT^2)$ , it follows that  $A(T) = O(NT^2)$ .

Next we show how to simulate each unit of parallel time on a two-dimensional Turing machine. The idea is to move the head of the machine on a planar structure which encodes the state of the circuit. Since each node has a number of inputs, outputs, and states bounded by a constant, it can be encoded on a fixed size square and simulated in constant time; similarly we can decompose the wires in segments of unit length, encode each segment on a square and simulate each of them in constant time, as shown in Fig. 1.

The only difficulty is to move the head efficiently. Since the active part of the circuit has area at most  $O(NT^2)$ , and since its location is known (inside circles of

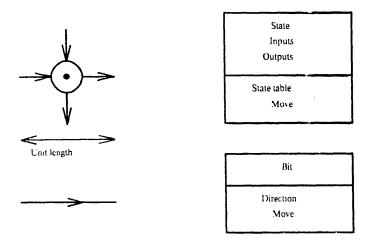


Fig. 1. Encoding a circuit on a 2D Turing machine.

radius O(T), centered at the input ports), a simple approximation of a traveling salesman tour of all these nodes and wires can be used to route the head. Note that we can encode the tour on the 2D-tape of the DTM so that only local checking enables the head to update the current cell and determine its next move—see Fig. 2.

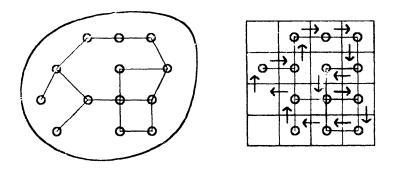


Fig. 2. Simulation of a circuit on a DTM.

We conclude by observing that if the active part of a circuit is not connected (the circuit being thus artificially large), we can remove all inactive parts and have the entire working tape fit into a rectangular grid of area  $O(NT^2)$ . As a result, every unit of parallel time can be simulated on the Turing machine in time  $O(NT^2)$ , and the area of the 2D tape will be at most proportional to the area A of the circuit.

It follows that the entire simulation requires time  $T_s = O(NT^3)$ , which completes the proof.  $\Box$ 

We next set out to bridge the gap between physical and functional computation by tackling the converse operation, that is, simulating a DTM on a circuit. For our purposes, it suffices to consider only a one-track, one-head DTM.

**Theorem 2.** Any DTM with one track and one head which computes a function in time T with a tape of length L can be simulated on a circuit of area O(L) in time O(T).

**Proof.** In fact, we will show that a DTM is only a special instance of a circuit. To simulate a Turing machine, we can use a ladder-like circuit as shown in Fig. 3, where one chain simulates the tape (memory), and the other is a duplication of the state control mechanism (processors).

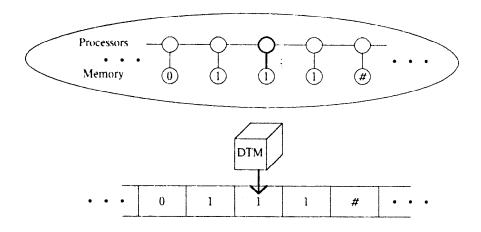


Fig. 3. A circuit implementation of a DTM.

Each square of the tape is represented by a node able to memorize one symbol. Every such square is connected to a finite-state-automaton simulating the head of the DTM. At any moment, only one head (represented in bold-face on Fig. 3) is active: it reads the symbol, changes its state, writes another symbol and moves, i.e., copies its state into the appropriate neighbor, which then becomes active. The initially non-blank portion of the tape is first loaded through input ports in unit time, and the result of the computation is output in the same way.

It turns out that we can describe any realistic digital (planar) machine as a circuit: a one-dimensional or two-dimensional Turing machine, a Von Neumann machine, a vector machine or a cellular automaton are all mere instances of planar circuits. However, the model of VLSI circuit defined originally in (Thompson [10]) and used for small circuits is not equivalent to our model, since it neglects the cost of information transmission, and is thus not realistic from an asymptotic point of view.

The physical nature of a circuit is bound to frustrate many hopes and kill grandiose plans: tree-schemes for performing computations in logarithmic time, or trivial brute-force methods to attack NP-hard problems, should no longer be sought. Actually, the use of high parallelism does not change the classes of complexity, and no circuit can implement a non-deterministic Turing machine, using an exponential number of processors in polynomial time.

### 4. Relation between area and time

A well-known paradigm concerns the area-time tradeoffs: the larger the circuit, the shorter the computation time. We will show that this is not always true, and that for any problem there exists a maximal circuit size over which the circuit becomes slower than a sequential machine (DTM for example). For simplicity, we will omit constant factors in this section.

**Theorem 3.** Consider a problem of size N solvable in time  $T_s$  on a sequential machine. If a circuit using k processors is able to solve the same problem in time  $T \le T_s$ , we must have  $k \le NT_s^2$ , and the area of the circuit can be at most  $A = N^2T_s^2$ .

**Proof.** As a consequence of the bounded speed for propagating information, in time T, no more than  $NT^2$  nodes can be active, which imposes a great limit to the number of processors actually used during the computation, i.e.,  $k \le NT_s^2$ . The bound on the area is a consequence of the convexity of circuits. In order to maximize the area, the N input ports can be allowed to lie on the boundary of (say) a square, and since the distance between two consecutive ports cannot exceed T without obvious waste of space, the area is  $O(NT)^2$ , hence  $O(N^2T_s^2)$ .  $\square$ 

This result may seem somewhat paradoxical, but it simply states that for a physical machine, there exists a relation between the computation time and the area that can be active during this time.

### 5. Extensions

The results we have shown are mostly theoretical. Although we may legitimately claim that the model used to describe a circuit is realistic and consistent, it is still a model and only a model, that is, a framework which idealizes the behavior of a computing device. We must keep in mind that all circuits and computers actually built are *small*, and therefore asymptotic analysis is not suited to give a faithful account of their behavior. Since the parameters used in practice (i.e., size of a problem, area, time) lie in a relatively small range of values, parasitic effects may become predominant: for example it is possible that tree-based schemes yield computation times proportional to the logarithm of the problem size within a certain range. The question is whether or not this range is large enough to cover all real problems, in which case our asymptotic model may become too restrictive to give good estimates of the circuit performance.

If we are interested in asymptotic results, however, we must take great care in choosing the model: one suited only for approximations could lead to aberrant results.

It is nevertheless interesting to notice that our model favors the schemes with local communications only, e.g., systolic architectures. Since communication at any

level—chip or multiprocessor—seems to be a bottleneck more serious than computation itself, such a model could give simple guidelines for designing simple and efficient architectures.

Another point of discussion concerns the planarity assumption. We have described a model of planar circuit, mainly because present technologies restrict us to such circuits. This situation may however change in the near future. We must then be aware of one important parameter which should be included in a three-dimensional model: the energy. If we assume that a node changing its state uses one unit of energy, we must be ready to face the problem of energy dissipation. For example a mesh of nodes continually active uses an energy proportional to its volume, but can dissipate an energy which is at most proportional to its area. There follows a limit on the size of such circuits. Thus, new constraints may appear in a realistic model of three-dimensional circuits.

It is however simple to extend our model to three dimensions. It will actually give similar results. For example, a 3D-circuit could be simulated in time  $O(NT^4)$  on a three-dimensional Turing machine using the same amount of space and, in fact, our main result still holds, i.e., any circuit—even three-dimensional—is equivalent to a DTM in the polynomial class.

## 6. Conclusions

We have designed a model of computation for digital machines that does not violate the laws of physics. Compared with previous models for unbounded hardware, (e.g., VLSI), we added only the assumption that the speed of information propagation is bounded by a constant. This is sufficient to cause major modifications into previous results, since any physical computing machine actually behaves like a cellular automaton. The main contribution of this paper has been to show that any realistic model of digital machine is polynomially equivalent to any sequential machine (e.g., DTM). As a consequence, NP-hard problems remain intractable, even with the use of an unbounded amount of hardware.

## References

- [1] A. Aho, J.E. Hopcroft and J.D. Ullman, *The Design and Analysis of Computer Algorithms* (Addison-Wesley, Reading, MA, 1975).
- [2] J.L. Bentley, A parallel algorithm for constructing minimum spanning trees, Technical Report, Carnegie-Mellon University, Department of Computer Science (1979).
- [3] R.P. Brent and H.T. Kung, The chip complexity of binary arithmetic, *Proc. 12th Annual ACM Symposium on Theory of Computing* (1980) 190-200.
- [4] R.P. Brent and H.T. Kung, The area-time complexity of binary multiplication, J. ACM (to appear).
- [5] B.M. Chazelle and L.M. Monier, A model of computation for VLSI with related complexity results, Proc. 13th Annual ACM Symposium on Theory of Computing (1981).
- [6] C.A. Mead and L.A. Conway, Introduction to VLSI Systems (Addison-Wesley, Reading, MA, 1980).

- [7] F. Preparata and J. Vuillemin, The cube-connected-cycles: A versatile network for parallel computation, *Proc. 20th IEEE Annual Symposium on Foundations of Computer Science* (1978) 140-147.
- [8] J.E. Savage, Area-time tradeoffs for matrix multiplication and related problems in VLSI models, Technical Report CS-50, Brown University, Department of Computer Science (1979).
- [9] C.D. Thompson, Fourier transforms in VLSI, Proc. 1980 IEEE International Conference on Circuits and Computers (1980).
- [10] C.D. Thompson, A complexity theo.v for VLSI, Ph.D. Thesis, Carnegie-Mellon University, Department of Computer Science (1980)
- [11] J. Vuillemin, A combinatorial limit to the computing power of VLSI circuits, *Proc. 21st IEEE Annual Symposium on Foundations of Computer Science* (1980) 294-300.